

2024 GEORGIA SCHEDULE/RESULTS

Date	Rank	Opp. (~AP/CFP Rank)	Time (ET)
Aug. 31	#1	#14 ^Clemson (ABC)	W, 34-3
Sept. 7	#1	Tennessee Tech (ESPN+)	W, 48-3
Sept. 14	#1	@ *Kentucky (ABC)	W, 13-12
Sept. 28	#2	@ #4 *Alabama (ABC)	L, 41-34
Oct. 5	#5	*Auburn (ABC)	W, 31-13
Oct. 12	#5	*Miss. State (SECN)	W, 41-31
Oct. 19	#5	@ #1 *Texas (ABC)	W, 30-15
Nov. 2	#2	vs. !*Florida (ABC)	W, 34-20
Nov. 9	#3	@ #16 *Ole Miss (ABC)	L, 28-10
Nov. 16		*Tennessee (ABC)	7:30 pm
Nov. 23		UMass (SECN)	12:45 pm
Nov. 29		Ga. Tech (ABC)	7:30 pm

Home games in **BOLD**; *SEC games; All times ET; ^Aflac Kickoff Game -Mercedes-Benz Stadium (Atlanta); !EverBank Stadium (Jacksonville, Fla.); ~CFP ranking starting Nov. 5, prior to that AP

The Georgia-UT Series

Georgia owns 28-23-2 edge in the series history with the Volunteers. Lately, it's the Bulldogs with the upperhand as they are 7-1 against UT under **Kirby Smart** including winning the past seven meetings. The seven-game winning streak is the longest streak for the Bulldogs in the series which dates to 1899.

Georgia 7-1 Versus Tennessee Since 2016

2016 in Athens: #11 UT d. #25 Georgia 34-31 2017 in Knoxville: #7 Georgia d. UT 41-0 2018 in Athens: #2 Georgia d. UT 38-12 2019 in Knoxville: #3 Georgia d. UT 43-14 2020 in Athens: #3 Georgia d. #14 UT 44-21 2021 in Knoxville: #2 Georgia d. UT 41-17 2022 in Athens: #3 Georgia d. #1 UT 27-13 2023 in Knoxville: #1 Georgia d. #18 UT 38-10

2023 Georgia-Tennessee Flashback

Carson Beck threw three touchdown passes, wideout **Dillon Bell** caught one TD pass and threw for another as top-ranked Georgia dispatched the Vols 38-10 in Knoxville in front of a crowd of 101,915. The Bulldogs fell behind 7-0 after the first play from scrimmage when Jaylen Wright raced 75 yards for a score. However, Georgia responded with 24 unanswered points to take command. The Bulldogs blanked the Vols in the second half and added two more scores for the final.

With the victory, Georgia completed a third straight undefeated run through the SEC, marking the first time a team had accomplished that since the Bulldogs did it from 1980-82. Also, it was an SEC and school record 28th consecutive league win.

GEORGIA FB CONTACTS (706) 542-1621

Steven Drummond, Exec. Assoc. AD, Strategic Comm. Leland Barrow, Asst. AD (FB Contact) *leland@sports.uga.edu* Christopher Lakos, Asst. AD (Secondary FB Contact) Jake Stanley, Asst. Dir. (Tertiary FB Contact) Tray Littlefield, Asst. AD; Karra Gentry, Assoc. Dir. (Credentials)

UT FB CONTACTS (865) 974-4167

Bill Martin (FB Contact): billmartin@tennessee.edu Secondary Contact: Sean Barows (sbarows@tennessee.edu)

*#3 Georgia (7-2, 5-2 SEC) vs. *#7Tennessee (8-1, 5-1 SEC)

Nov. 5 CFP Ranking; Next one on Nov. 12;* Dooley Field at Sanford Stadium (93,033) Nov. 16, 2024, 7:30 PM ET - **ABC-TV (Chris Fowler, Kirk Herbstreit, Holly Rowe, Laura Rutledge) **UGA Coach:** Kirby Smart (101-18, 9th year); **UT:** Josh Heupel 63-21, 7th year; 35-13/4th@ UT) **National Radio:** Westwood One: (Nate Gatter, Derek Rackley)

Local Radio: Georgia Bulldog Sports Network (Learfield): Scott Howard (PxP), Eric Zeier (Analyst), D.J. Shockley (Sideline); Satellite Radio: SiriusXM (84) & on the SiriusXM App

SEC Network Re-Air: TBA; Series History: UGA leads 28-23-2

football

ESPN College GameDay: (Rece Davis, Lee Corso, Kirk Herbstreit, Desmond Howard, Nick Saban, Pat McAfee, Pete Thamel, Jen Lada, Jess Sims)

SEC Nation: (Laura Rutledge, Paul Finebaum, Roman Harper, Jordan Rogers & Tim Tebow); Also, Marty Smith & Ryan McGee will be live on the road with SEC Nation

We're Back Finally Between The Hedges

Georgia (7-2, 5-2 SEC) returns to Dooley Field at Sanford Stadium Saturday for the first time since Oct. 12. The Bulldogs have played an SEC-low three home games where they are 3-0. Georgia went 2-2 on the road and 2-0 at neutral sites (Atlanta & Jacksonville). The Bulldogs now finish the regular season with three home games against Tennessee, UMASS and Georgia Tech.

Last Saturday, Georgia played its final road game of the regular season, capping a stretch that saw it play at Kentucky, #4 Alabama, #1 Texas, Florida in Jacksonville and No. 16 Ole Miss.

Both ESPN College Game Day and the traveling SEC road show "SEC Nation" will be in Athens this week for the matchup. On Oct. 19, the GameDay gang was in Austin for Georgia's big win over then top-ranked Texas as well as the Alabama game in Tuscaloosa in September. SEC Nation was in Oxford last Saturday for the Georgia-Ole Miss game and in Jacksonville for the Florida contest.

This marks only the seventh time in the regular season that GameDay and SEC Nation will visit the same game site and first time in 2024 Both crews were in Jacksonville in 2018 and in Athens for the UK game in 2021 and UT game in 2022. Last year, GameDay was in Athens for Georgia's win over the Rebels.

Georgia is 18-18 when GameDay is on site for a Georgia game including 7-2 in Athens. Georgia's first appearance with the show came on Sept. 9, 1995 in Knoxville when unranked Georgia nearly pulled off the upset that day as No. 8 UT hung for a 30-27 win. The Bulldogs are 27-12 when SEC Nation is present including 8-3 in Athens. This crew last visited Athens for the 2023 Kentucky game as the Bulldogs posted a 51-13 victory.

Time To Bounce Back Again

In the **Kirby Smart** era, the Bulldogs are 14-3 after a loss and haven't lost back-to-back games in the regular season since 2016, his first year at the helm. The last eight times Georgia has lost a game, it has won its next contest. Back in 2016, Georgia fell to Vanderbilt in Athens on Oct. 15 and then to Florida in Jacksonville on Oct. 29. Georgia dropped its final two games of the 2018 postseason, falling to No. 1 Alabama in the SEC Championship Game and then were upset by No. 15 Texas in the Sugar Bowl. This season, Georgia lost at No. 4 Alabama and the next week beat Auburn in Athens. The Bulldogs will aim to bounce back from their road loss at No. 16 Ole Miss when it plays host to Tennessee.

The Volunteers (8-1, 5-1 SEC) capped a 4-0 homestand with a 33-14 win over Mississippi State last Saturday. Quarterback Nico Iamaleava and the SEC's leading rusher Dylan Sampson headline an offense that averages 37.6 ppg while the defense allows just 12.6 ppg. Sampson has rushed for 1,129 yards and 20 TDs. Edge rusher James Pearce Jr., anchors the defense with 7.5 TFL, 5.5 sacks and 27 stops while linebacker Arion Carter leads the team with 50 tackles.

SMART Football

*Georgia is riding a school record 28-game home winning streak dating to 2019, which leads in FBS. *Georgia's 2024 Senior Class is an FBS-leading 49-4 (43-2 in the regular season) since 2021. The next best in this span belongs to Michigan (45-8) and Alabama (43-8). Georgia's 2023 Senior Class set the school record at 50-4 with two national titles, an SEC crown plus went 6-0 in bowl/CFP games.

*Georgia owns the nation's longest active bowl streak at 27 seasons and has won its last seven matchups *With a 7-2 mark at this point, the Bulldogs have guaranteed that postseason streak will be extended. *The Bulldogs are aiming to reach the College Football Playoff (CFP) for the fourth time under Smart. The Bulldogs made the four-team field in his second season coming in 2017 and advanced to the National Championship Game after a thrilling overtime win over Oklahoma in a CFP semifinal at the Rose Bowl. Then, Georgia became the first team in the CFP era to win back-to-back national championships in 2021-22, beating Michigan and Alabama in 2021 and Ohio State and TCU in 2022.

2024 Offensive Numbers At A Glance

* Averaging 30.6 points/game (48th nationally)

* 34-for-37 (92 percent) in the Red Zone with 25 TDs, 9 FGs, 3 TOs

STANDAR BATHING STOR

*Averaging 6.1 yards per play and 410.6 yards per game

Beck At The Controls

Year

2020 MZ

Game

Fifth-year senior **Carson Beck**, a 6-4, 220-pound native of Jacksonville, Fla., owns a 20-3 record as a starter. Led Georgia to 13-1 mark in '23. *Among the 10 candidates for the Johnny Unitas Golden Arm Award

* 7-3 versus top-20 opponents with a 67.3 Completion Percentage (218-324) for 2,771 yards, 18 TDs, 9 INTs in those contests.

* Tied school record with 36 comp. in win over MSU, career-high 459 yards ranks 3rd in school history, most since Eric Zeier had 485 vs. USC in '94

* Set then Career Highs in 41-34 road loss at #4 Alabama, 50 att., 439 yards, 3 INTs; Was 8-of-17 for 100 yards, 2 INTs in 1st Half and trailed 30-7; then went 19-33 for 339 yards, 3 TDs, 1 INT in the 2nd Half and led briefly 34-33 * 439 passing yards @ #4 UA ranked 4th most in school history

* SEC Offensive Player of the Week after 34-3 win over #14 Clemson

* Georgia's quarterback room also has **Gunner Stockton**, **Ryan Puglisi** and transfer **Jaden Rashada** (Ariz. State). Stockton saw action in four games last year and completed 63% of his passes (12-for-19) for 148 yards and two TDs. This year, Stockton is 10-for-12 for 90 yards with all that coming against TTU.

Beck's Career Highs

*Completions: 36 vs. MSU, '24	*Attempts: 50 @ #4 UA, '24				
*TD Passes: 5 vs. TT, '24	*Passing Yards: 459 vs. MSU, '24				
*Longest Pass & TD Pass: 67 yds @	#4 UA, '24				
*Longest Rush: 20 vs. USC, '22	*INTs: 3 (3x, last vs. UF '24)				
Beck's Career Passing Statistics					

			DUCK 5	Curce	1 1 49911	ig Diai	Bures		
Year	G/GS	Cmp.	Att.	Pct.	Yds.	INT	TD	Eff.	LG
2020	1/0	0	0		0	0	0		
2021	4/0	10	23	43.5	176	2	2	119.1	32 UAB
2022	7/0	26	35	74.3	310	0	4	186.4	28TD SC
2023	14/14	302	417	72.4	3,941	6	24	167.9	55 UF
2024	9/9	210	321	65.4	2,488	12	17	140.5	67TD UA
Total	35/23	548	796	68.8	6,915	20	47	156.3	67TD UA

Beck's Career Game-By-Game Cmp. Att. Pct. Yds. INT TD SK EFF 0 0 ---- 0 0 0 0 0 ----4 10 400 00 1 10 1200

2020	MZ	0	0		0	0	0	0		
2021	UAB	4	10	40.0	88	1	1	0	126.9	32
	@VU	1	3	33.3	11	0	0	0	64.1	11
	CS	5	10	50.0	77	1	1	0	127.7	30
	@GT	0	0		0	0	0	0		
2022	vs#11OR	5	6	83.3	71	0	1	0	237.7	23
	SAM	5	7	71.4	52	0	0	0	133.8	16
	@SC	5	6	83.3	55	0	1	0	215.3	28TD
	AU	0	0		0	0	0	0		
	VU	8	11	72.7	98	0	2	0	207.6	24TD
	GT	1	2	50.0	3	0	0	0	62.6	3
	vs#3TCU	2	3	66.7	31	0	0	0	153.5	20
2023	UTM(W)	21	31	67.7	294	0	1	0	158.1	54TD
	BSU (W)	23	30	76.7	283	1	2	0	171.2	41
	USC (W)	27	35	77.1	269	0	0	2	141.7	36
	UAB (W)	22	32	68.8	338	0	3	1	188.4	50
	@ AU (W)	23	33	69.7	313	1	1	0	153.3	40TD
	#20 UK (W)	28	35	80.0	389	1	4	0	205.4	49
	@ VU (W)	29	39	73.4	261	1	1	2	133.9	31
	*vs. UF (W)	19	28	67.9	315	0	2	0	185.9	55
	#12 MIZ (W)	21	32	65.6	254	0	2	3	152.9	34
	#9 OM (W)	18	25	72.0	306	1	2	0	193.2	44
	@ #18 UT (W)	24	30	80.0	298	0	3	0	196.4	34
	@ GT (W)	13	20	65.0	175	1	1	0	145.0	29TD
SECCO	G: #8 UA (L)	21	29	72.4	243	0	0	2	142.8	51
	SU (W)	13	18	72.2	203	0	2	1	203.6	35
2024	vs#14CU (W)	23	33	66.7	278	0	2	1	160.5	40TD
	TT (W)	18	25	72.0	242	0	5	0	219.3	50TD
	@UK (W)	15	24	62.5	160	0	0	0	118.5	33
	@ #4 UA (L)	27	50	54.0	439	3	3	3	135.6	67TD
	AU (W)	23	29	79.3	240	0	2	2	171.6	33
	MSU (W)	36	48	75.0	459	2	3	0	167.6	55
	@ #1 Texas (W)	23	41	56.1	175	3	0	1	77.3	43
	*vs. UF (W)	25	40	62.5	309	3	2	2	128.9	34
	@ #16 OM (L)	20	31	64.5	186	1	0	5	108.5	29
Career		548	796	68.8	6,915		47	25	156.3	67TD
(Starte	$r \cdot W = win \cdot I = I \alpha$	$(ss) \cdot *Ia$	cksonv	ille Fla	· %Co	inital	()ne	()ran	ae Rowl	Miami

(Starter: W=win; L=Loss); *Jacksonville, Fla.; %Capital One Orange Bowl, Miami

Explosive Play Review (12-yd Rush, 16-yd Comp.)

Game	Georgia	Opp.	Final (AP rank then CFP)
vs. #14 CU	10 (4R, 6P)	3 (0R, 3P)	#1 Georgia, 34-3
TT	7 (3R, 4P)	2 (2R)	#1 Georgia 48-3
@ UK	5 (2R, 3P)	4 (3R, 1P)	#1 Georgia 13-12
@ #4 UA	9 (1R, 8P)	11 (4R, 7P)	#4 UA 41-34
AU	8 (3R, 5P)	8 (3R, 5P)	#5 Georgia 31-13
MSU	14 (2R, 12P)	7 (2R, 5P)	#5 Georgia 41-31
@ #1 Texas	7 (3R, 4P)	7 (1R, 6P)	#5 Georgia 30-15
vs. UF	9 (1R, 8P)	5 (2R, 3P)	#2 Georgia 34-20
@ #16 OM	6 (2R, 4P)	8 (3R, 5P)	#16 OM 28-10
T (D LL	C · 50 11	A (1 T 1	TI ALCID

Longest Rush by Georgia: 52-yd by Anthony Evans III (MSU)

Longest Rush by Opp.: 38-yd TD by Jarquez Hunter (AU)

Longest Completion by Georgia: 67-yd TD (Beck to Bell @ #4 UA)

Longest Completion by Opp.: 75-yd TD (Milroe to Williams, @ #4 UA)

Etienne Leads Backfield

Georgia's running backs to see the most action are **Trevor Etienne**, **Nate Frazier** and **Cash Jones**. Etienne has a team-high 477 yards (5.0 avg.) and 7 TDs. The longest Bulldog rush belongs to wideout **Anthony Evans III** (52 vs. MSU). **Branson Robinson** has missed the past three games with an injury and **Roderick Robinson II** has yet to play this year due to injury.

*At #1 Texas, Etienne had a team-best 87 yards and 3 TDs including one on 4th-and-goal from the 1. He tallied 55 rushing yards and one TD on 12 carries plus two catches for 11 yards at #4 UA. He had 124 all-purpose yards in the win over AU (88-rushing and 2 TDs, 36-rec. on six catches).

*Frazier had a a career-high 19 carries for 82 yards and a TD in the win over UF and then had 12 carries for 47 yards at #16 Ole Miss. In the season-opening win over #14 CU, Frazier registered 83 yards on 11 carries including a 40-yard scamper and his first TD. For the year, he has 286 yards on 60 carries (4.8 avg.) with a pair of TDs.

*Then there's freshman **Dwight Phillips Jr.**, who had a memorable first carry. It resulted in a four-yard TD versus UF to make it 34-20.

Cash Is King

LG

Redshirt junior running back **Cash Jones** has served as a game captain twice this year and his contributions have been aplenty. He is a key member on special teams. Also, Jones has 13 catches for 154 yards including a 22-yard TD against UF. He had a career-high three catches for 37 yards in the win over the Gators. With sophomore WR/KOR **Anthony Evans** out against UF and Ole Miss, he served as the KOR with one return for 5 yards. His lone carry against #14 Clemson was a 15-yard TD that featured an impressive stiff arm.

O-Line Faces Another Big Test

Georgia is starting to return to full strength on the offensive line. Against UF, senior guard **Tate Ratledge** saw his first action after missing four games due to ankle/knee injuries and then returned to his starting role at #16 Ole Miss. Earlier this year, the line was down two starters when Ratledge and junior center **Jared Wilson** were out. RS-junior **Micah Morris** filled in for Ratledge during that time and then he missed the Ole Miss game. At #1 Texas, Wilson returned and the line surrendered just one sack.

After allowing just 10 sacks through eight games, Georgia faced the Rebel front that came in leading the FBS with 41 sacks. They added five to that total against the Bulldogs. Along with Ratledge, the rest of the starters up front features RS-sophomore **Earnest Greene III** (LT), RS-junior **Dylan Fairchild** (LG) and RS-senior **Xavier Truss** (RT). RS-sophomore **Drew Bobo** (C) and sophomore **Monroe Freeling** (T/G) are in the rotation.

Top Targets

Senior QB **Carson Beck's** top targets have been senior **Dominic Lovett** (42-for-430 yards, 3 TDs), senior **Arian Smith** (34-for-535 yards, 3 TDs) and junior **Dillon Bell** (33-for-393 yards, 4 TDs). Also, Bell has 104 yards rushing on seven attempts including a 3-yarder for a score at #4 UA.

*Lovett snagged a 10-yard TD for the go-ahead score in the win over UF.

*Smith came through with a 21-yard catch on 3rd-and-10 from the UGA 11 early in the 4th quarter at #1 Texas. It was part of an 11 play, 89-yard TD drive to make it 30-15. He had a career-high 134 yards on five catches versus MSU. *In the thriller at #4 UA, Georgia had a pair of receivers with 100 yards for the first time since 2013 when Chris Conley and Tavarres King did it against

Nebraska in the Gator Bowl. Smith had a career-high 132 yards on six catches and a score while Bell had five for 100 yards including a 67-yard TD. Bell's bomb put the Bulldogs ahead 34-33 with 2:31 left before the Tide answered. Earlier against the Crimson Tide, he had his third career rushing TD to become the first Bulldog to score rushing and receiving in the same game since 2022 (Ladd McConkey at Miss. State).

Luckie To Have You

*Sophomore **Lawson Luckie** and junior **Oscar Delp** headline the tight ends. Luckie leads the room with 213 yards receiving on 15 catches and three TDs. After #1 Texas had trimmed Georgia's lead to 23-15 in the 4th quarter, Delp hauled in a 43-yard reception as part of a TD-answering drive that covered 89 yards on 11 plays in 5:03 to make it 30-15. Luckie is a second generation Bulldog as his father Mike (LB) was part of Bulldog triplets from 1996-98 with uncles Dustin (LB) and Miles (OL).

32-2 In Last 34 SEC Regular Season Games

*Georgia saw its school and SEC record streak of 28 consecutive regular season wins in league play end this year at #4 UA. In the all-SEC 2020 schedule due to the COVID-19 pandemic, the Bulldogs won their final three SEC regular season games and then went on a run that ended Sept. 28, 2024 in Tuscaloosa. * In 2021, Georgia posted its first perfect 8-0 mark in league play in school history. (The SEC went to eight games when it split into divisions in 1992). UA upset Georgia in the SECCG and then Georgia knocked off UA for the CFP title. * The 2022 Bulldogs followed it up with another 8-0 SEC mark, and the average margin of victory in those games was 25.5. They claimed the SEC title. * The 2023 Bulldogs made it three straight 8-0 league seasons (the only SEC school ever to accomplish that feat). It was the 10th undefeated league season in school history. UA defeated Georgia in the SEC Championship Game.

* The 2024 Bulldogs are 5-2 in the SEC. They won their first league game by edging UK in Lexington, fell at #4 UA, bounced back with home wins over AU and MSU, then beat #1 Texas 30-15 in Austin in front of the largest crowd ever at DKR-Memorial Stadium (105, 215). Recently, Georgia outlasted Florida in Jacksonville and lost 28-10 at #16 Ole Miss. Up next, Georgia closes out conference play with Tennessee Saturday in Athens.

Are We Punting? Nope.

In the **Kirby Smart** era, the Bulldogs have a 64% success rate on 4th Down (75-for-118) with 13 TDs. This year, the Bulldogs rank 7th nationally in 4th Down Conversions with an SEC best 75% (12-for-16 with 3 TDs). This Saturday's foe, Tennessee, is next in the SEC at 69% (9-for-13).

*Faced with a 30-7 halftime deficit at No. 4 Alabama, Georgia attacked every drive in the second half with a four-down mentality. After going 1-for-1 on 4th down in the first half, Georgia went 4-for-4 in the second half to finish 5-for-5, the best ever under Smart. The Bulldogs came into the game 1-for-2. *Georgia was 2-for-2 on 4th Downs against AU and MSU.

*Georgia was 1-2 with a TD at #1 Texas, and the score by **Trevor Etienne** capped an 11 play, 89-yard drive in the 4th quarter to make it 30-15. *The Bulldogs were 1-for-3 with a TD at #16 Ole Miss.

Defensive Playmakers At Each Level

Georgia has had 42 players drafted over the past four seasons, including 23 on defense and eight of those defenders have gone in the first round.

- * The 2024 unit ranks 16th nationally in Scoring Defense (18.4 ppg).
- * Did not allow a TD until the fourth game of the year.
- * Posted first half shutouts versus #14 Clemson, TTU and at #1 Texas
- * Held #16 OM to 28 points including 5 field goals as they averaged 42.1 ppg

Jackson Up For Burlsworth Trophy

With an Agribusiness degree in hand, graduate **Dan Jackson**, a native of nearby Gainesville, Ga., is enjoying his most productive year. A walk-on, he redshirted in 2019, "made the bus" and was on the scout team in 2020, started four games in 2021, and this year ranks third in tackles (43) and has 2 INTs. *A Burlsworth Trophy nominee, which goes to the most outstanding football player who began his career as a walk-on, Jackson's highlights this year: *Snagged an INT at #4 UA and tallied a career-high 10 stops

*Blocked a field goal against Auburn; Had a fumble return versus Tenn. Tech *Logged six solo stops in road win over #1 Texas

*13-yard INT return plus four tackles at #16 Ole Miss

Stark(s) Industries

The defensive backfield is led by All-America safety **Malaki Starks** and the emergence of junior **Daylen Everette**.

*Starks, a semifinalist for the 2024 Jim Thorpe Award, is a co-leader with 49 stops while Everette has 35 tackles including a career-high eight versus UK. *Starks served as the punt returner versus UF (3-for-21 yds.) and #16 OM. *Everette posted an impressive performance in the road win over #1 Texas, tallying a team-best seven stops, an interception and sack/strip fumble with a fumble recovery. His two turnovers led to 14 points in the 30-15 victory.

* Freshmen **KJ Bolden** and **Ellis Robinson IV** are seeing more playing time of late. Bolden is a semifinalist for the Shaun Alexander Freshman of the Year Award presented by the Maxwell Football Club. Bolden made four tackles in his debut versus #14 Clemson and collected his first career INT in the win over MSU. Bolden and junior **JaCorey Thomas** started against UF with senior DB **Dan Jackson** and sophomore **Joenel Aguero** sidelined for the first half due to targeting penalties called on them at #1 Texas.

*Bolden and Thomas have played in all nine games with Thomas starting in the season-opening win over #14 Clemson. In his starting debut versus UF, Bolden matched his career high with five tackles and had five at #16 OM too.

Meet Me At The Ball

Due to injuries, Georgia has yet to have a full complement of defensive lineman for a game this season. The group flashed its potential in the road win over #1 Texas as junior **Mykel Williams**, recently named a semifinalist for the Lombardi Award, made his presence known with his most action since the season opener when he went down with an ankle injury. Against Texas, Williams had three tackles, two sacks and a forced fumble. For the year, Williams is tied for second on the team in TFL with 5.5.

*Senior Nazir Stackhouse has been the ironman with a starting streak of 36 games going back to 2022 that ended versus UF this year. The rest of the crew includes Warren Brinson, Christen Miller, and Tyrion Ingram-Dawkins. Jordan Hall made his 2024 debut at #16 OM after battling leg injuries. Williams and Brinson missed two games due to ankle injuries and returned against #4 UA. Stackhouse did see action versus UF with three tackles.

*Ingram-Dawkins made his first career start against TTU and responded with a career-high four tackles including 3 TFL. Against UK, he had three tackles, a sack and seven QB pressures to earn SEC DL of the Week. He had two sacks in the win over Auburn.

Who Is #11 On Defense? That's Jalon Walker

If you follow college football and didn't know #11 **Jalon Walker**, just about everybody does now as a Butkus Award semifinalist. The junior from Salisbury, N.C., became the first player in the last 20 years with three sacks and seven tackles against the No. 1 ranked AP team (*according to ESPN Stats and Info.*), and that was just in the first half in the 30-15 road win over Texas! *For the year, Walker has 40 tackles, a team-leading 4.5 sacks and 6.5 TFL. The three sacks in a game were the most by a Bulldog since Channing Tindall in 2021 against Tennessee. Walker swept defensive player of the week honors from the SEC to the Bednarik Award.

* A self-described "hybrid linebacker" for his ability to play on the edge and in the box, Walker led the Bulldogs with six tackles and 1.5 sacks in a 34-3 win over #14 Clemson to earn Reese's Senior Bowl Defensive Player of the Week honors. He was credited with 10 QB pressures at UK. Additionally, he is among the semifinalists for the Jason Witten Collegiate Man of the Year Award.

CJ Makes Tackles Along With His Fellow 'Backers

When All-America LB Jamon Dumas-Johnson got hurt last year, it provided more playing time for then freshmen **CJ Allen** and **Raylen Wilson**. This year with the Bulldogs missing senior **Smael Mondon Jr.**, for four games due to injury, the beneficiary is freshman **Chris Cole**.

*Allen is the co-leader in tackles with 49 including eight at #16 OM. He had a team-high eight stops and his first career interception against UF. He made six stops in the road win over #1 Texas. Wilson posted a career-high seven tackles against the Gators. Wilson had five tackles, a forced fumble and sack for a loss of 28 yards that led to a change of possession and Georgia's first score in the road win over UK. He was named SEC Defensive Player of the Week. * Cole and **Justin Williams** are starting to make an impact. Smart has praised both as high character individuals with toughness and intagibles. Cole has elite speed and flexibility to help him cover along with great length.

2024 GEORGIA FOOTBALL STATS SUPERLATIVES / KICK BY KICK

LONGEST PASS PLAY: 67 yards, Carson Beck to Dillon Bell vs. Alabama LONGEST RUN FROM SCRIMMAGE: 52 yards by Anthony Evans III vs. MSU LONGEST TD RUN: 15 yards by C. Jones vs. Clemson & T. Etienne vs. Texas LONGEST TD PASS: 67 yards, Carson Beck to Dillon Bell vs. Alabama LONGEST PUNT RETURN: 46 yards by Anthony Evans III vs. TTU LONGEST KICKOFF RETURN: 28 yards by Anthony Evans III LONGEST INT. RETURN: 13 yards by Dan Jackson vs. Ole Miss LONGEST FUMBLE RETURN: N/A LONGEST PUNT: 58 yards by Brett Thorson vs. Kentucky & vs. Texas LONGEST FIELD GOAL: 55 yards by Peyton Woodring vs. Clemson MOST RUSHING ATTEMPTS: 19 by T. Etienne vs. UK, Texas & N. Frazier vs. UF MOST YARDS RUSHING: 87 by Trevor Etienne vs. Texas MOST PASS COMPLETIONS: 36 by Carson Beck vs. MSU MOST YARDS PASSING: 459 by Carson Beck vs. MSU MOST TOUCHDOWN PASSES THROWN: 5 by Carson Beck vs. TTU MOST TOUCHDOWN PASSES CAUGHT: 1 by L. Humphreys, C. Young vs. Clemson & D. Bell, D. Lovett, L. Luckie, A. Smith, C. Young vs. TTU & D. Bell, L. Luckie, A. Smith vs. Alabama & D. Bell, D. Lovett vs. Auburn & D. Bell, L. Luckie, A. Smith vs. MSU & C. Jones, D. Lovett vs. Florida MOST PASSES CAUGHT: 7 by Dominic Lovett vs. Florida MOST YARDS RECEIVING: 134 yards by Arian Smith vs. MSU MOST POINTS SCORED BY NON-KICKER: 18 Trevor Etienne vs. Texas MOST POINTS SCORED BY KICKING: 12 by Peyton Woodring vs. TTU & vs. Texas MOST TOTAL TACKLES: 10 by Dan Jackson vs. Alabama MOST SOLO TACKLES: 8 by Jalon Walker vs. Texas MOST SACKS: 3 by Jalon Walker vs. Texas MOST TACKLES FOR LOSS: 3 by Tyrion Ingram-Dawkins vs. TTU & Jalon Walker vs. Texas MOST INTERCEPTIONS: 1 by M. Starks vs. Clemson & D. Jackson vs. Alabama, Ole Miss & K. Bolden vs. MSU & D. Everette vs. Texas & C. Allen vs. Florida

MOST FUMBLES RECOVERED: 1 by D. Jackson vs. TTU & D. Wilson II vs. Kentucky & D. Everette, J. Walker, D. Wilson II vs. Texas & J. Walker vs. Florida MOST EXTRA POINTS/FIELD GOALS BLOCKED: 1 by Dan Jackson vs. Auburn

MOST PUNTS: 6 by Brett Thorson vs. Kentucky

BEST PUNTING AVERAGE: 55.0 yards by Brett Thorson vs. TTU

	UGA High	UGA Low	Opponent High	Opponent Low
POINTS SCORED:	48 vs. TTU	10 vs. Ole Miss	41 by Alabama	3 by Clemson, TTU
FIRST DOWNS:	28 vs. MSU	12 vs. Kentucky	23 by Kentucky	9 by TTU
by Rushing	10 vs. TTU	4 vs. Texas	12 by Kentucky	3 by MSU
by Passing	21 vs. MSU	7 vs. Kentucky, Ole Miss	15 by Alabama	1 by TTU
by Penalty	2 vs. 5x (last Ole Miss)	0 vs. Clemson, Kentucky	6 by Texas	0 by Alabama, Ole Miss
RUSHING YARDS:	169 vs. Clemson	59 vs. Ole Miss	173 by Alabama	29 by Texas
PASSING YARDS:	459 vs. MSU	160 vs. Kentucky	374 by Alabama	18 by TTU
TOTAL OFFENSE:	605 vs. MSU	245 vs. Ole Miss	547 by Alabama	134 by TTU
TOTAL PLAYS:	77 vs. MSU	54 vs. Kentucky	76 by Texas	48 by TTU
RUSHING ATTEMPTS:	37 vs. Auburn	24 vs. TTU	45 by Kentucky	23 by Clemson
PASSING ATTEMPTS:	50 vs. Alabama	24 vs. Kentucky	49 by Texas	8 by TTU
PASSES COMPLETED:	36 vs. MSU	15 vs. Kentucky	28 by Texas	5 by TTU
PASSES INTERCEPTED:	3 vs. 3x (last Florida)	0 vs. 4x (last Auburn)	1, 6x (last Ole Miss)	0, 3x (last Auburn)
FUMBLES:	4 vs. Ole Miss	0 vs. 5x (last Florida)	3 by Kentucky, Texas	0 by 4x (last Ole Miss)
FUMBLES LOST:	2 vs. Ole Miss	0 vs. 7x (last Florida)	3 by Texas	0 by 5x (last Ole Miss)
TURNOVERS FORCED:	4 vs. Texas	0 vs. Auburn	4 by Alabama	0 by 4x (last Auburn)
QUARTERBACK SACKS:	7 vs. Texas	0 vs. Alabama, MSU	5 by Ole Miss	0 by Kentucky, MSU
TACKLES FOR LOSS:	10 vs. TTU, Texas	3 vs. MSU	9 by Ole Miss	2 by Auburn

SEASON KICKING STATISTICS

KICKOFFS P. Woodring	No. 53	Yds 3.365	Avg 63.5	TB 30	OB	Ret. 15	Yds 262	Lng 29
Charlie Ham	3	184	61.3	1	-	-	- 202	-
Totals	56	3,549	63.4	31	1	15	262	29
FG Sequence	(make	es in par	enthes	es)				
Clemson	(30), (55)						
Tennesse Tech	(27	7), (32)						
Kentucky	(34), (30)						
Alabama	N//	A						
Auburn	(47)						
Mississippit St.	(45), (32), 5	5					
Texas	(33), (48), (4	-4)					
Florida	(23), (53)						
Ole Miss	(23)						

CAREER KICKING STATISTICS

FIELD GOALS		FGM-	FGA	Pc	t ()-19	20-29	30-3	9 4	0-49	50-	59	Long	Blk
Peyton Woodrin	g													
2023		1	9-22	86.3	3	0-0	3-5	14-1	4	4-5	()-1	48	0
2024		1	5-16	93.8	8	0-0	3-3	6	-6	4-4	2	2-3	55	0
Total		3	4-38	89.	5	0-0	6-8	20-2	20	8-9	2	2-4	55	0
				No	Ret	Ret	t Pct		Net			Pc	t	
NET PUNTING	No.	Yds	Avg				Ret	ΤВ	Avg	Blk	120	120) Long	g 50+
NET PUNTING Brett Thorson	No.	Yds	Avg				Ret	тв	Avg	Blk	120	120) Long	g 50+
		Yds 2,975	Ũ	Ret					Avg 41.8			120		3 50+ 15
Brett Thorson	67		44.4	Ret	Yds 110	Avg 18.3	, 8 8.9			-			2 75	-
Brett Thorson 2023	67 31	2,975	44.4 46.6	Ret 6	Yds 110	Avg 18.3 -1.6	88.9 816.1	3 4	41.8	-	31 17	46.2	2 75 3 58	15

university of georgia* home of the bulldogs* athens, ga 30<u>602</u>



*The linebacking crew also includes senior **Chaz Chambliss**, who made six stops and two sacks in the win over UF to earn SEC Defensive Player of the Week honors, along with sophomores **Damon Wilson II** and **Gabe Harris, Jr**.

G'day Mate

With elite distance, hang time, placement and a strong coverage unit, junior punter **Brett Thorson** and the Bulldogs rank 7th nationally in Net Punting (44.29). Georgia is the only FBS team whose opponents have negative PR yards this season at minus eight on five returns.

* Thorson, a native of Melbourne, Australia is averaging 46.6 yards on 31 punts, placing 17 inside the 20 with 11 fair catches and five returns for minus 8 yards. *His 46.6 average would rank 5th nationally, but the NCAA's minimum for stat leaders is 3.6 punts a game (Min. 32 punts in 9 games)*. *Thorson has 31.* *Thorson's career average of 45.1 is third best in school history, trailing Butler and Jake Camarda's record mark of 45.8 set from 2018-21.

*Could challenge the Bulldog record for Highest Punting Avg. in a Season (Drew Butler, the 2009 Ray Guy Award winner, at 48.1)

* Thorson is known for his comedic slant about his lack of playing time because the Bulldogs punted a record low 32 times in 2023 after just 36 punts in 2022 (15 games), the two lowest totals dating back to at least 1948.

* In 2024, Thorson punted four times against #14 Clemson for a 48.0 average with three placed inside the 20, two for 50+ yards and none were returned. He came up big at Kentucky with a career-high six punts for a 49.5 average. * Thanks in part to Thorson's punts and the entire punt coverage team including gunners **Arian Smith**, **Dominic Lovett** and **Cole Speer**, Georgia was the only team in the FBS that did not allow a punt return in 2023, the first school to do that since 2020 when COVID limited the amount of games teams played. *Georgia had its streak of not allowing a positive yard on a punt return end at at #16 OM, a span of 28 games. Prior to a two-yard return by Rebel Micah Davis, the last one came in a 45-19 road win over Miss. State on Nov. 12, 2022 when Zavion Thomas took one 63 yards for a score. This season at #4 Alabama, Ryan Williams had one punt return for -4 yards while at #11 UT, Silas Bolden had two for -5. UF's Chimere Dike had one for -1. Davis had just the one for 2 yards.

Geaux Dawgs

Peyton Woodring, who hails from Lafayette, La., was a *Lou Groza Award* semifinalist as a freshman kicker. This year, he has a team-high 75 points, going 15/16 on FGs, 30/30 on PATs and handling kickoffs too (53 of 56 overall).

*Tallied 10 points in 34-20 win over Florida in Jacksonville, hit a pair of field goals for team's only points in the first half including a 53-yarder.

*Named one of the Groza "Stars of the Week" after 12 points in 30-15 road win over #1 Texas, hitting field goals of 33, 44 and 48 yards plus three PATs. *Woodring made his first nine FGs this year before missing a 55-yarder vs MSU. *Earned SEC Special Teams Player of the Week in the win over #14 Clemson with 10 points including the first six points of the season on field goals of 30 yards and a career-long 55-yarder -- the longest by a Bulldog since the 2018 Rose Bowl (Rodrigo Blankenship vs. Oklahoma).

* The snapping duties are handled primarily by **Beau Gardner**, a graduate transfer from UCLA who is from San Francisco.

* Graduate transfer **Charlie Ham**, a native of Atlanta, Ga., is back in the Peach State to provide depth. This year, he has three kickoffs with one touchback for a 61.3 average. He had a successful undergraduate career at Duke (2019-23).

Evans Keys Return Game, Starks Makes Debut

Sophomore **Anthony Evans III** has 14 punt returns for 118 yards (8.4 avg.) with a career-long 46-yarder versus TTU. Evans has six KOR for 105 yards (17.5 avg.) with a long of 28 against #4 UA. He has nine catches for 88 yards and a 52-yard rush versus MSU.

	<u>C</u>	areer]	Punti	ng F	for F	Brett	The	rso	n
<u>Year</u>	Punts	Yards	Avg.	I20	50+	60+	FC	BL	LG
2022	36	1,620	45.0	19	9	1	18	0	75 UT
2023	32	1,403	43.8	14	6	1	21	0	60UA
2024	31	1,445	46.6	17	11	0	11	0	58UK/TX
Total	99	4,296	45.1	50	26	2	50	0	75 UT

Single Game Career Highs For Thorson Punts: 6 (UK24) *Avg.: 54.0 on four at #1 Texas with minus 5 PR yards; Long: 75 (Tenn22) *at least two punts

<u>C</u>	areer F(G/PATs	For P	eyto	on We	odri	ng
Year	PAT	Pct.	FC	j	Pct.	LG	Pts
2023	71-71	1.000	21	-25	.840	48	134
2024	30-30	1.000	15	-16	.938	55	75
Total	101-101	1.000	36	-41	.878	55	209
Year	20-29	30-39	40-49	50-	99 L	G	
2023	3-5	14-14	4-5	0-	1 4	8	
2024	3-3	6-6	4-4	2-	3 5	5	
Total	6-8	20-20	8-9	2-	4 5	5	

*Prior to the UF game, Evans was the lone Bulldog to have any PR or KOR. However, he missed that game and the OM contest due to injury. Junior **Malaki Starks** made his debut as a PR with three for 21 yards versus UF. Senior **Chaz Chambliss** fielded a short kickoff and made a four-yard return versus UF.

Block That Punt...Block That Kick

Currently, four Bulldogs have blocked a kick or punt in their career.

* DB Joenel Aguero blocked a Florida punt in 2023 that resulted in a safety. In 2022, DL Nazir Stackhouse blocked a field goal that was returned 96 yards for a touchdown by teammate Chris Smith in the opening quarter of the SEC Championship Game versus No. 14 LSU. OLB Jalon Walker blocked a punt that resulted in a safety versus Kent State in 2022. S Dan Jackson blocked a punt against No. 8 Arkansas in 2021 and a field goal versus Auburn in 2024.

A Bobo Making Calls On The Field And From The Press Box

Redshirt sophomore center **Drew Bobo** made his first career start against Auburn this season while his father, **Mike**, is in his second year back as Georgia's John & Alice Sands Offensive Coordinator/Quarterbacks coach. The Bulldog offensive line was down a pair of starters against AU and MSU with senior right guard **Tate Ratledge** and redshirt junior center **Jared Wilson** sidelined with injuries. Redshirt junior **Micah Morris** filled in at guard for five games for Ratledge while Bobo, a graduate of Auburn High School, got the nod at center versus AU and MSU. Wilson returned to start at #1 Texas while Ratledge saw action against UF and then started at #16 OM.

Did You Know? Mike Bobo and head coach **Kirby Smart** were teammates at UGA from 1994-97. In 2006, Drew served as the ring bearer at Smart's wedding.

Smart Among Fastest To Reach 100 Wins

With the road win over No. 1 Texas, **Kirby Smart** joined a select group of head coaches who were the fastest to reach the century mark in their career. Smart is the fastest SEC coach to do it. Currently, he is is 101-18 in nine seasons.

	Fewe	st Gam	ies To	Reac	<u>h 100</u>	Victori	es
lust	have five	vears or	50 vic	tories at	a scho	ol that wa	s class

{Must have five years or 50 victories at a school that was classified as a major college at the time per NCAA}

Milestone Win/School(s)/Year
100-5-3 with Washington-Navy-Cornell in 1922
100-9-0 with Penn in 1899
100-8-3 with Oklahoma in 1957
100-10-4 mainly with Michigan in 1911
100-17 with Georgia in 2024
100-12-5 with Notre Dame in 1930
100-17-0 with Boise State-Washington in 2014

No TiVo of Bevo As Bulldogs Reign Supreme

ABC reported the UGA-Texas game delivered 13.2 million viewers (peak of 14.4m) making it the most-watched regular season primetime game on any network since 2014. Georgia's 30-15 win over top-ranked Texas in Austin this season came in front of the largest crowd ever at DKR-Memorial Stadium at 105,215. That ranks seventh in Bulldog history. Georgia has faced Tennessee in Knoxville multiple times in front of larger crowds with the biggest ever in 2005 when 108,470 watched No. 5 Georgia beat No. 7 Tennessee 27-14.

SEC Legends Class Features Terrence Edwards

On Oct. 22, the Southeastern Conference announced its 2024 SEC Football Legends class presented by T-Mobile, an assemblage of former football standouts who will be honored at events surrounding the SEC Football Cham-

Career Kickoffs For Woodring										
Year	#	Yards	Avg.	TB	OB					
2023	2	135	67.5	1	0					
2024	53	3,365	63.5	30	1					
Total	55	3,500	63.6	31	1					

 Single Game Career Highs For Woodring

 Points: 15 (UK23)
 PATs: 9 (vs. FSU23)

 FGA: 3 (@ #1UT24, USC23, UK23, @VU23, MIZ23)

 FGM: 3 (@ #1UT24, UK23, @VU23, MIZ23)

 LG: 55 (vs. CU24)

pionship Game in Atlanta in December.

*Terrence Edwards (UGA 1999-2002) led Georgia in receiving for four consecutive seasons from 1999-2002, starting with an All-SEC Freshman campaign that ranked third in school history with 53 catches. He remains the only Bulldog to have a 1,000-yard season after catching passes for 1,004 with 11 TDs in 2002 to earn All-SEC First Team honors as a senior.

STOLD IN THE REPORT OF BUILDING

*Edwards finished his career with school records in career receptions (204, No. 10 in SEC history), career receiving yards (3,093, No. 4 in SEC history after initially being a conference record that stood for 11 years) and career receiving touchdowns (30, No. 4 in SEC history).

*After going undrafted in the 2003 NFL Draft, he signed with the Atlanta Falcons. He spent 11 years in the NFL and CFL. He played for the CFL's Winnipeg Blue Bombers and Montreal Alouettes, and he was a five-time CFL All-Star and inducted into the Blue Bombers Hall of Fame in 2017.

*Edwards graduated with a degree from the University of Georgia in Housing in 2012 and was inducted into the Georgia/Florida Hall of Fame. He is the younger brother of Robert Edwards, a former first round pick of the New England Patriots and also a CFL veteran with Toronto and Montreal.

Season Two For Uga XI, a.k.a "Boom"

Following the retirement of Uga X, 10-month old puppy **Boom** assumed the vaunted role of Georgia's on-field mascot in 2023. Currently, Uga XI has a career record of 20-3.

*During a pregame ceremony at the annual "G Day" game, University of Georgia president Jere W. Morehead joined J. Reid Parker Director of Athletics Josh Brooks and his son, Davis, in the ceremonial collaring of Boom. *Boom is the 11th solid white English Bulldog to serve as Georgia's mascot since the line began in 1956 courtesy of the Seiler family of Savannah. In his first season, Boom saw the Bulldogs post their third-consecutive undefeated regular season, followed by a record-breaking 63-3 victory over FSU in the Orange Bowl. In the offseason, Boom resides with his family in Savannah.

Coaching Staff Moves

The Bulldogs welcome back **James Coley** (wide receivers), who is in his second stint at UGA (first was 2016-19) during the **Kirby Smart** era. Also, **Josh Crawford** (run game coordinator/running backs), **Travaris Johnson** (co-defensive coordinator, safeties) and **Donte Williams** (defensive backs) are fresh additions. Also, **Kirk Benedict** has been promoted from special teams quality control to special teams coordinator. Meanwhile, former co-defensive coordinator **Will Muschamp** has transitioned into an off-field analyst to spend more time with family. Muschamp's youngest son, Whit, is a freshman quarterback at Vanderbilt while his oldest son, Jackson, was a quarterback at Georgia, finishing in 2023.

Kudos To These Dawgs

*Carson Beck: SEC Offensive Player of the Week (Sept. 2), Manning Award Star of the Week (Sept. 2); Davey O'Brien QB Class of '24 (Oct. 29); Johnny Unitas Award Top 10 finalist (Nov. 2)

***KJ Bolden:** Shaun Alexander Freshman of the Year Award semifinalist (Nov. 6)

*Chaz Chambliss: SEC Defensive Player of the Week (Nov. 4)

*Trevor Etienne: Reese's Senior Bowl Co-Offensive Player of the Week (Oct. 22)

*Dylan Fairchild: Reese's Senior Bowl Midseason All-American (Oct. 11) *Dan Jackson: Burlsworth Trophy nominee

*Tyrion Ingram-Dawkins: SEC Defensive Lineman of the Week (Sept. 16) *Malaki Starks: Jim Thorpe Award National DB of the Week (Sept. 4); Allstate AFCA Good Works Team/Wuerffel Trophy semifinalist (Sept. 17); Reese's Senior Bowl Midseason All-American (Oct. 11); Thorpe Award semifinalist (Oct. 29)

*Brett Thorson: Ray Guy Award Punter of the Week (Oct. 22)

*Jalon Walker: Senior Bowl Defensive Player of the Week (Sept. 2); Reese's Senior Bowl Midseason All-American (Oct. 11); SEC Defensive Player of the Week (Oct. 21); Bednarik Player of the Week, Lott IMPACT Trophy Player of the Week (Oct. 22); Jason Witten Collegiate Man of the Year semifinalist (Oct. 22); Butkus Award semifinalist (Nov. 4)

***Mykel Williams:** SEC Defensive Lineman of the Week (Sept. 16); Lombardi Award semifinalist (Nov. 7)

*Raylen Wilson: SEC Defensive Player of the Week (Sept. 16)

*Peyton Woodring: SEC Special Teams Player of the Week (Sept. 2); Lou

Groza Stars of the Week (Oct. 22)

*Head Coach Kirby Smart: Bear Bryant Award Coach of the Week (Oct. 22) *Georgia Bulldogs: Cheez-It/FWAA National Team of the Week: (Oct. 21) *Terrence Edwards (WR, 1999-2002): SEC Football Legends Class of 2024

2024 Bulldogs On National Award Watch Lists

Shaun Alexander Freshman Player of the Year (Semifinalist): KJ Bolden, DB

Chuck Bednarik Award: Smael Mondon, LB; Malaki Starks, DB, Mykel Williams, DE

Dick Butkus Award (Semifinalist): Jalon Walker, LB

Brandon Burlsworth Trophy: Dan Jackson, DB

Walter Camp Award: Carson Beck, RB; Malaki Starks, DB Earl Campbell Tyler Rose Award: Dillon Bell, WR

Comeback Player of the Year: Branson Robinson, RB

Lou Groza Award: Peyton Woodring, PK

Ray Guy Award: Brett Thorson, P

Paul Hornung Award: Trevor Etienne, RB

Lott IMPACT Trophy (Quarterfinalist): Malaki Starks, DB

The Lombardi Award (Semifinalist): Mykel Williams, DE

John Mackey Award: Oscar Delp, TE; Ben Yurosek, TE

Patrick Mannelly Award: Beau Gardner, SN

Manning Award: Carson Beck, QB

Maxwell Award: Carson Beck, QB; Trevor Etienne, RB Bronko Nagurski Trophy: Smael Mondon, LB; Malaki Starks, DB; Mykel Williams, DL

Davey O'Brien Award (QB Class of 2024): Carson Beck, QB

Outland Trophy: Dylan Fairchild, OL; Tate Ratledge, OL; Nazir Stackhouse, DL; Xavier Truss, OL

Rimington Trophy: Jared Wilson, OL

Jim Thorpe Award (Semifinalist): Malaki Starks, DB

Johnny Unitas Golden Arm Award (Top 10 Finalist): Carson Beck, QB Doak Walker Award: Trevor Etienne, RB

Jason Witten Collegiate Man of the Year Award (Semifinalist): Jalon Walker, LB

Allstate Wuerffel Trophy/Good Works Team Nominee: Malaki Starks, DB Paul "Bear" Bryant Coach of the Year Award: Kirby Smart, Head Coach Dodd Trophy: Kirby Smart, Head Coach

On Deck: vs. UMASS, Nov. 23 @ 12:45 PM

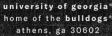
Georgia closes out the regular season with a pair of non-conference games starting with UMASS (Nov. 23) and then Ga. Tech (Nov. 29).

UMASS (2-7) plays host to Liberty Saturday at noon. The Minutemen are 0-2 against the SEC this year, falling 45-3 to then No. 21 Missouri in Amherst on Oct. 12 and 45-20 to Mississppi State in Starkville on Nov. 2. Georgia has faced UMASS just once, posting a 66-27 win here in 2018.

A Look At The 2024 SEC Standings (*CEP Banking/Nov. 5)

(CFF hallking/NOV. 5/							
School (*CFP)	SEC	Overall					
Tennessee (7)	5-1	8-1					
Texas A&M (14)	5-1	7-2					
Texas (5)	4-1	8-1					
Georgia (3)	5-2	7-2					
Alabama (11)	4-2	7-2					
Ole Miss (16)	4-2	8-2					
LSU (15)	3-2	6-3					
Missouri	3-2	7-2					
South Carolina	4-3	6-3					
Arkansas	3-3	5-4					
Vanderbilt (24)	3-3	6-4					
Florida	2-4	4-5					
Oklahoma	1-5	5-5					
Auburn	1-5	3-6					
Kentucky	1-6	3-6					
Mississippi St.	0-6	2-8					

2024 SEC Championship Game: Dec. 7 at Mercedes-Benz Stadium, Atlanta



Bulldogs are

32 TD DRIVES IN 2024 Total Georgia TDs (33)

33-Offense: None by Defense or Special Teams

55 Offense, 100	the by Defense of Special	Teams
	TD Drives	
TD	Scoring Play	Drive
0-10 yards:	20	3
11-20 yards:	5	1
21-30 yards:	2	1
31-40 yards:	3	3
41-50 yards:	2	1
51-60 yards:	0	2
61-70 yards:	1	3
71-80 yards:	0	15
81-90 yards:	0	4
91-99 yards:	0	0
Average:	14.1	62.1
Shortest: 1 (v	s. CU, AU, MSU, TX)	.7 (UF, OM)
Longest:	67 (@UA)	89 (TX)

NUMBER OF PLAYS ON TD SCORING DRIVES

1:		3
2:		1
3:		3
4:		2
5:		6
6:		3
7:		4
8:		3
9:		0
10:		2
11:		3
12:		1
15:		1
16:		1
Ave	rage:	6.6 plays
	0	

Fewest: 1 (3x/TT/@ UA)

Most: 16 (81 yards in 7:26 @ UA)

TD DRIVE POSS. TIMES

0:01-1:005
1:01-2:006
2:01-3:006
3:01-4:007
4:01-5:004
5:01-6:00
6:01-7:001
7:01-8:001
Average: 3:06
Quickest: 0:06 (vs. TT, 1 play, 22 yards)
Longest: 7:26 (MSU, 16 plays, 81 yards)

Georgia's Overtime Record (8-7)

Home: 1-2; Away: 4-2; Neutral: 3-3 Bowl Game/CFP: 3-2 *SEC Games: 3-4 *Includes CFP National Championship)

* The Bulldogs are 1-2 in overtime games under **Kirby Smart**. Georgia's complete overtime history can be found on page 108 of the media guide.

Jan. 1, 2018: #3 Georgia beat #2 Oklahoma 54-48 (2OT) in Pasadena, Calif. (CFP Semifinal: Rose Bowl Game) Jan. 8. 2018: #4 Alabama beat #3 Georgia 26-23 in Atlanta, Ga. (CFP National Championship, Mercedes-Benz Stadium)

Oct. 12, 2019: South Carolina beat #3 Georgia 20-17 (2OT) in Athens, Ga.

INSIDE THE RED ZONE IN 2024								
Inside 20	TD%	Score%	TD (Rush/Pass)	FG	*No Points			
37 times	68%	92%	25 (16R, 9P)	9	3 (3TO)			
24 times	46%	88%	11 (5R, 6P)	10	3 (TO, 2D)			
due to: MFG=	Missed FG	; TO=Turnover;	D=Downs; C=Clock Expire	red (took	a knee).			
Red Zone (Offense:	The Bulldogs	i Opponent's R	ed Zone	• Offense: The Bu			
nationally in	Red Zon	e Offense.	91st nationally	in Red 2	Zone Defense.			
J: 4-for-4 (3	TDs, FG)		vs. #14 CU: 1-	2 (FG, I	Downs)			
5 (3 TDs, 2 F	Gs)		TT: 1-for-1 (FC	G)				

@UK: 1-for-1 (FG)

AU: 2-for-2 (2 FGs)

UT:

GT:

UMASS:

MSU: 3-for-3 (3 TDs)

@ #1 UT: 2-for-3 (2 TDs, D)

vs. UF: 2-for-2 (TD, FG)

@ #4 UA: 4-for-5 (3 TDs, FG, TO)

@ #16 OM: 5-for-5 (2 TDs, 3 FGs)

rank 19th nationally in Red Zone Offense. vs. #14 CU: 4-for-4 (3 TDs, FG) TT: 5-for-5 (3 TDs, 2 FGs) @UK: 3-for-3 (TD, 2 FGs) @#4 UA: 4-for-5 (4 TDs, TO) AU: 4-for-4 (4 TDs) MSU: 4-for-5 (3 TDs, FG, TO) @ #1 UT: 4-for-5 (3 TDs, FG, TO) vs. UF: 4-for-4 (3 TDs, FG) @ #16 OM: 2-for-2 (TD, FG) UT: UMASS:

GT:

UGA Opp. *No Points

Georgia's

Points Off Turnovers In 2024

*Georgia is -3 in Turnover Margin (T88th nationally).
*Georgia has 55 points off 12 turnovers.
*Opponents have 40 points off 15 turnovers.
*Opponents have 40 points off 1; UGA had 0 **TI:** UGA 7 pts. off 1; UGA had 0 **@UK:** UGA got 3 pts off 1; UGA had 0 **@ #4 UA:** UGA got 0 pts. off 1: UA got 7 off 4 **AU:** No turnovers by either team **MSU:** UGA got 17 pts. off 1; MSU got 10 off 2 **@ #1 UT:** UGA got 17 pts. off 1; UG yot 7 off 3 **vs. UF:** UGA got 14 pts. off 2; UF got 10 off 3 **@ #16 OM:** UGA got 7 pts. off 1; OM got 6 off 3 **UT: UMASS GT:**

Bulldog Career INTs & Pick-Six

*Georgia has 6 INTs this year (CJ Allen, KJ Bolden, Daylen Everette, Dan Jackson & Malaki Starks); Opponents have 12.

INT	TD	Last INT
6	0	vs. #14 CU24
4	0	@ #16 OM24
2	0	@ #1 TX244
1	0	vs. UF24
1	0	MSU24
1	0	BS23
1	1	UTM23
1	0	vs. #11 LSU22
1	0	#14 MIZ23
	-	6 0 4 0 2 0 1 0 1 0 1 1 1 0

Bulldog Career Fumble Recoveries

*Georgia has 6 FR this year (Daylen Everette, Dan Jackson, Jalon Walker-2, Damon Wilson II-2); Opponents have 3.

Bulldog	FR	Last FR
Jalon Walker, LB	2	vs. UF24
Damon Wilson II, LB	2	@ #1 TX24
Daylen Everette, CB	1	@ #1 TX24
Dan Jackson, S	1	TT24
Cole Speer, WR	*1	vs. #4 FSU23
Mykel Williams, DE	1	vs. #4 FSU23
Warren Brinson, DL	1	vs. #11 LSU22
T. Ingram-Dawkins, DE	1	#2 Tenn22
*on Special Teams		

Big Plays In 2024

*Georgia has 32 plays of 25 yards or more this season while its opponents have 25.

G1 (LG): #1 UGA: 5 (40-yd TD pass, Beck to Humphreys; 40-yd rush Frazier); #14 CU: 1 (36-yd pass, Klubnik to Williams)

G2 (LG): #1 UGA: 4 (50-yd TD pass, Beck to Smith); TT: 1 (26-yd rush A. Littles)

G3 (LG): #1 UGA: 2 (33-yd pass, Beck to Lovett-2); UK: 0 G4 (LG): #2 UGA: 7 (67-yd TD pass, Beck to Bell); #4 UA: 7 (75-yd TD pass Milroe to Williams)

G5 (LG): #5 UGA: 3 (33-yd pass, Beck to Luckie); AU: 3 (38-yd TD rush J. Hunter)

- G6 (LG): #5 UGA: 6 (55-yd pass, Beck to Smith); MSU: 3 (72-vd pass, Van Buren to Craver)
- G7 (LG): #5 UGA: 1 (43-yard pass, Beck to Delp) #1 UT: 2 (36-yd INT Ret. J. Barron)
- **G8 (LG): #2 UGA: 4** (34-yard pass, Beck to Smith) **UF:** 3 (43-yd TD pass, Lagway to Mizell)
- **G9 (LG): #3 UGA: 1** (29-yard pass, Beck to Jones) #16 OM: 5 (33-yd pass, Dart to Watkins)

Bulldog Career Sacks

*Georgia has 21 sacks this year; Opponents have 15.									
Bulldog	'24	'23	,22	'21	'20	Total			
Mykel Williams, DL	2	4.5	4.5	n/a	n/a	11			
Jalon Walker, LB	4.5	5	1	n/a	n/a	10.5			
Chaz Chambliss, LB	3.5	0	2	0.5	n/a	6			
Smael Mondon, Jr., LB	0	3	1	1	n/a	5			
T. Ingram-Dawkins, DL	3	1	0	0	n/a	4			
Warren Brinson, DL	0	2	1	1	0	4			
Nazir Stackhouse, DL	0	2	0	1	0	3			
Christen Miller, DL	1.5	1	0	n/a	n/a	2.5			
Raylen Wilson, LB	1.5	0.5	n/a	n/a	n/a	2			
Damon Wilson II, LB	1	0.5	n/a	n/a	n/a	1.5			
CJ Allen, LB	0	1	n/a	n/a	n/a	1			
KJ Bolden, S	1	n/a	n/a	n/a	n/a	1			
Daylen Everett, CB	1	0	0	n/a	n/a	1			
Gabe Harris Jr., LB	1	0	n/a	n/a	n/a	1			
Jordan Thomas, DL	1	n/a	n/a	n/a	n/a	1			

Putting Points On The Board

*Georgia ranks 3rd in NCAA history for consecutive games scoring and among schools with active streaks: Florida 457 games (1988-present) TCU 401 games (1991-present) Georgia 382 games (1995-present)

STARTING STREAKS									
OFFENSE	'24	'23	'22	'21	'20	TOT.	CONS.		
Carson Beck, QB	9	14	_	-	RS	23	23		
Dillon Bell, WR	9	8	5	n/a	n/a	22	12		
Drew Bobo, C	2	-	RS	n/a	n/a	2	-		
Oscar Delp, TE	7	10	-	n/a	n/a	17	-		
Trevor Etienne, RB	8	^1	-	n/a	n/a	9	8		
Dylan Fairchild, OG	9	10	-	RS	n/a	19	10		
Earnest Greene III, OT	9	14	RS	n/a	n/a	23	23		
London Humphreys, WR	1	+5	n/a	n/a	n/a	6	_		
Michael Jackson III, WR	-	&1	&2	-	n/a	3	_		
Dominic Lovett, WR	4	7	~6	~6	n/a	23	3		
Lawson Luckie, TE	5	-	n/a	n/a	n/a	5	2		
Micah Morris, OG	5	-	-	-	n/a	5	—		
Jaden Rashada, QB	-	`2	n/a	n/a	n/a	2	-		
Tate Ratledge, RG	4	13	14	1/Inj.	RS	32	1		
Branson Robinson, RB	1	Inj.	-	n/a	n/a	1	-		
Arian Smith, WR	5	2	-	-	RS	7	_		
*Xavier Truss, OT	9	13	14	-	1	37	12		
Jared Wilson, C	7	-	-	-	n/a	7	3		
Colbie Young, WR	2)11)6	n/a	n/a	19	-		
Ben Yurosek, TE	3	\$6	\$12	\$11	-	32	2		
DEFENSE	'24	'23	'22	'21	' 20	тот	CONS.		
Joenel Aguero, Star	2-			n/a					
	4	_	n/a			4	1		
	4 9	5	n/a n/a		n/a n/a	4 14	1 14		
CJ Allen, ILB	9	5	n/a	n/a	n/a	14	1 14 		
CJ Allen, ILB KJ Bolden, DB	9 1	5 n/a	n/a n/a	n/a n/a	n/a n/a	14 1	14 _		
CJ Allen, ILB KJ Bolden, DB Warren Brinson, DL	9 1 1	5 n/a 4	n/a n/a _	n/a n/a —	n/a n/a —	14 1 5	14 _ _		
CJ Allen, ILB KJ Bolden, DB Warren Brinson, DL Chaz Chambliss, OLB	9 1 1 6	5 n/a 4 14	n/a n/a	n/a n/a 	n/a n/a - n/a	14 1 5 20	14 - -		
CJ Allen, ILB KJ Bolden, DB Warren Brinson, DL Chaz Chambliss, OLB Daylen Everette, DB	9 1 1 6 9	5 n/a 4 14 14	n/a n/a _ _	n/a n/a - n/a	n/a n/a - n/a n/a	14 1 5 20 23	14 - - 23		
CJ Allen, ILB KJ Bolden, DB Warren Brinson, DL Chaz Chambliss, OLB Daylen Everette, DB Gabe Harris, LB	9 1 1 6 9 1	5 n/a 4 14	n/a n/a - - n/a	n/a n/a - n/a n/a	n/a n/a - n/a n/a n/a	14 1 5 20 23 1	14 - - 23 -		
CJ Allen, ILB KJ Bolden, DB Warren Brinson, DL Chaz Chambliss, OLB Daylen Everette, DB Gabe Harris, LB Julian Humphrey, DB	9 1 1 6 9 1 9	5 n/a 4 14 14 -	n/a n/a n/a 	n/a n/a - n/a n/a n/a	n/a n/a - n/a n/a	14 1 5 20 23 1 9	14 - - 23 - 9		
CJ Allen, ILB KJ Bolden, DB Warren Brinson, DL Chaz Chambliss, OLB Daylen Everette, DB Gabe Harris, LB Julian Humphrey, DB *Dan Jackson, S	9 1 6 9 1 9 8	5 n/a 4 14 14 -	n/a n/a - - n/a - 1/Inj.	n/a n/a - n/a n/a	n/a n/a n/a n/a n/a n/a -	14 1 5 20 23 1 9 14	14 - - 23 - 9 1		
CJ Allen, ILB KJ Bolden, DB Warren Brinson, DL Chaz Chambliss, OLB Daylen Everette, DB Gabe Harris, LB Julian Humphrey, DB *Dan Jackson, S Tyrion Ingram-Dawkins, DE	9 1 6 9 1 9 8 8	5 n/a 4 14 14 - 1	n/a n/a - - n/a - 1/Inj.	n/a n/a - n/a n/a 4 -	n/a n/a n/a n/a n/a n/a n/a	14 1 5 20 23 1 9 14 8	14 -23 - 9 1 8		
CJ Allen, ILB KJ Bolden, DB Warren Brinson, DL Chaz Chambliss, OLB Daylen Everette, DB Gabe Harris, LB Julian Humphrey, DB *Dan Jackson, S Tyrion Ingram-Dawkins, DE Christen Miller, DL	9 1 6 9 1 9 8	5 n/a 4 14 14 - - 1 -	n/a n/a - - n/a - 1/Inj. -	n/a n/a - n/a n/a n/a 4	n/a n/a n/a n/a n/a n/a -	14 1 5 20 23 1 9 14 8 8	14 - - 23 - 9 1		
CJ Allen, ILB KJ Bolden, DB Warren Brinson, DL Chaz Chambliss, OLB Daylen Everette, DB Gabe Harris, LB Julian Humphrey, DB *Dan Jackson, S Tyrion Ingram-Dawkins, DE Christen Miller, DL Smael Mondon, ILB	9 1 6 9 1 9 8 8 8 8 4	5 n/a 4 14 14 - - 1 -	n/a n/a - - n/a - 1/Inj. - 13	n/a n/a - n/a n/a 4 - n/a -	n/a n/a n/a n/a n/a n/a n/a n/a	14 1 5 20 23 1 9 14 8 8 28	14 -23 - 9 1 8 7 -		
CJ Allen, ILB KJ Bolden, DB Warren Brinson, DL Chaz Chambliss, OLB Daylen Everette, DB Gabe Harris, LB Julian Humphrey, DB *Dan Jackson, S Tyrion Ingram-Dawkins, DE Christen Miller, DL Smael Mondon, ILB Nazir Stackhouse, N	9 1 6 9 1 9 8 8 8	5 n/a 4 14 14 - - 1 - 11	n/a n/a - - n/a - 1/Inj. -	n/a n/a n/a n/a 4 n/a	n/a n/a n/a n/a n/a - n/a n/a	14 1 5 20 23 1 9 14 8 8	14 - - 23 - 9 1 8 7		
CJ Allen, ILB KJ Bolden, DB Warren Brinson, DL Chaz Chambliss, OLB Daylen Everette, DB Gabe Harris, LB Julian Humphrey, DB *Dan Jackson, S Tyrion Ingram-Dawkins, DE Christen Miller, DL Smael Mondon, ILB Nazir Stackhouse, N Malaki Starks, DB	9 1 6 9 1 9 8 8 8 8 8 8 8 4 8 9	5 n/a 4 14 14 - - 1 1 - - 11 14	n/a n/a - - n/a - 1/Inj. - 13 15	n/a n/a n/a 4 n/a 	n/a n/a n/a n/a n/a n/a n/a n/a n/a n/a	14 1 5 20 23 1 9 14 8 8 28 37	14 -23 - 9 1 8 7 - 1		
CJ Allen, ILB KJ Bolden, DB Warren Brinson, DL Chaz Chambliss, OLB Daylen Everette, DB Gabe Harris, LB Julian Humphrey, DB *Dan Jackson, S Tyrion Ingram-Dawkins, DE Christen Miller, DL Smael Mondon, ILB Nazir Stackhouse, N Malaki Starks, DB JaCorey Thomas, Star	9 1 6 9 1 9 8 8 8 8 8 4 8	5 n/a 4 14 14 - - 1 - 11 14 14	n/a n/a - - n/a - 1/Inj. - 13 15 14	n/a - - n/a n/a 4 - n/a - n/a - n/a	n/a n/a n/a n/a n/a n/a n/a n/a	14 1 5 20 23 1 9 14 8 8 28 37 37	14 -23 - 9 1 8 7 - 1 37		
CJ Allen, ILB KJ Bolden, DB Warren Brinson, DL Chaz Chambliss, OLB Daylen Everette, DB Gabe Harris, LB Julian Humphrey, DB *Dan Jackson, S Tyrion Ingram-Dawkins, DE Christen Miller, DL Smael Mondon, ILB Nazir Stackhouse, N Malaki Starks, DB JaCorey Thomas, Star Jalon Walker, LB	9 1 6 9 1 9 8 8 8 8 8 4 8 9 2	5 n/a 4 14 14 - - 1 - 1 1 11 14 14 -	n/a n/a - - n/a - 1/Inj. - 13 15 14 -	n/a - - n/a n/a 4 - n/a - n/a n/a n/a	n/a n/a n/a n/a n/a n/a n/a n/a	14 1 5 20 23 1 9 14 8 8 28 37 37 2	14 -23 -9 1 8 7 - 1 37 -		
CJ Allen, ILB KJ Bolden, DB Warren Brinson, DL Chaz Chambliss, OLB Daylen Everette, DB Gabe Harris, LB Julian Humphrey, DB *Dan Jackson, S Tyrion Ingram-Dawkins, DE Christen Miller, DL Smael Mondon, ILB Nazir Stackhouse, N Malaki Starks, DB JaCorey Thomas, Star	9 1 6 9 1 9 8 8 8 8 8 8 8 4 8 9 2 7	5 n/a 4 14 14 - - 1 - 1 1 11 14 14 - -	n/a n/a - - n/a - 1/Inj. - 13 15 14 - -	n/a - - n/a n/a 4 - n/a - n/a n/a n/a n/a n/a	n/a n/a n/a n/a n/a n/a n/a n/a	14 1 5 20 23 1 9 14 8 8 28 37 37 2 7	14 -23 -9 1 8 7 -1 37 -6		

Note: RS=Redshirted; *RS in 2019; n/a=not at D1 school yet; inj=injured; ^@Florida; +@Vanderbilt; &@Southern California; ~@ Missouri; `@ Ariz. State;)@Miami, Fla.; \$@Stanford

A Total of 18 First-Time Starters In 2024

vs. #14 CU (6): L. Luckie (TE), B. Robinson (RB), J. Wilson (C), J. Humphrey (DB), C. Miller (DL), J. Thomas (Star); TT (6): J. Aguero (Star), T. Etienne (RB), G. Harris (LB), T. Ingram-Dawkins (DE), J. Walker (LB), C. Young (WR); UK (2): L. Humphreys (WR), D. Wilson (LB); @ #4 UA (1): M. Morris (RG) AU: D. Bobo (C), B. Yurosek (TE); MSU: None; @ #1 TX: None; vs. UF (1): KJ Bolden (DB); @ #16 OM: None;

The True Freshman Experience

The Bulldogs had 13 true freshmen make their debut in the 2024 season-opening win over #14 Clemson in Atlanta: KJ Bolden (S), Nate Frazier (RB), Ellis Robinson IV (CB), Joseph Jonah-Ajonye (DE), Jordan Thomas (DL), Justin Williams (LB), Chris Cole (LB), Daniel Calhoun (OL), Jahzare Jackson (OT), Jaden Redell (TE), Colton Heinrich (TE), Chauncey Bowens (RB) and Quintavius Johnson (LB).

The Bulldog Captains In 2024

vs. #14 CU: C. Beck, T. Ratledge, J. Walker & M. Williams
TT: C. Jones, X. Truss, C. Chambliss, N. Stackhouse
@UK: T. Etienne, Ratledge, S. Mondon, M. Starks
@#4 UA: Beck, Etienne, Starks, Walker
AU: Bell, Greene III, Allen, Jackson
MSU: Jones, Smith, Chambliss, Stackhouse
@ #1 TX: Beck, Etienne, Starks, Walker
vs. UF: Beck, Ratledge, Allen, Chambliss
@ #16 OM: Bell, B. Yurosek, Walker, M. Williams
UT:
UMASS:
GT:

2024 Assistant Coaches (*Press Box on Gameday)

*Mike BoboJohn & Alice Sands Offensive Coordinator - Quarterbacks {2nd} Glenn Schumann ... Fain & Billy Slaughter Defensive Coordinator - Inside Linebackers {9th} Travaris RobinsonCo-Defensive Coordinator - Safeties {1st} *Todd HartleyAssistant Head Coach - Tight Ends {6th} Josh CrawfordRun Game Coordinator - Running Backs {1st} James ColeyAssistant Coach - Wide Receivers {1st} Tray ScottAssistant Coach - Defensive Line {8th} Stacy SearelsAssistant Coach - Offensive Line {3rd} *Chidera Uzo-DiribeAssistant Coach - Defensive Backs {1st}

2024 GAME-BY-GAME STARTERS											
GAME	WR	LT	LG	С	RG	RT	TE	WR	QB	RB	MULTIPLE
vs. #14 CU (W)	Smith	Greene	Fairchild	Wilson	Ratledge	Truss	Delp	Bell	Beck	B. Robinson	Luckie (TE)
TT (W)	Young	Greene	Fairchild	Wilson	Ratledge	Truss	Delp	Bell	Beck	Etienne	Luckie (TE)
@ UK (W)	Young	Greene	Fairchild	Wilson	Ratledge	Truss	Delp	Bell	Beck	Etienne	Humphreys (WR)
@ #4 UA (L)	Smith	Greene	Fairchild	Wilson	Morris	Truss	Delp	Bell	Beck	Etienne	Lovett (WR)
AU (W)	Smith	Greene	Fairchild	Bobo	Morris	Truss	Delp	Bell	Beck	Etienne	Yurosek
MSU (W)	Smith	Greene	Fairchild	Bobo	Morris	Truss	Delp	Bell	Beck	Etienne	Luckie
@ #1 TX (W)	Smith	Greene	Fairchild	Wilson	Morris	Truss	Delp	Bell	Beck	Etienne	Lovett (WR)
vs. UF (W)	Yurosek (TE)	Greene	Fairchild	Wilson	Morris	Truss	Luckie	Bell	Beck	Etienne	Lovett (WR)
@ #16 OM (L)	Yurosek (TE)	Greene	Fairchild	Wilson	Ratledge	Truss	Luckie	Bell	Beck	Etienne	Lovett (WR)
UT					-						
UMASS											
GT											
Consecutive	2	23	10	3 7	1	12	2 5	12	23	8	3
Career	32	23	19	7	32	37	5	22	23	9	23
GAME	DL	DL	OLB	ILB	ILB	STAR	СВ	СВ	S	S	MULTIPLE
vs. #14 CU (W)	Stackhouse										
vs. #14 CU (W) TT (W)	Stackhouse Stackhouse	Miller	Chambliss	Allen Allen	Mondon Mondon	Thomas	Humphrey	Everette Everette	Starks	Jackson Jackson	Williams (DL)
TT (W)	Stackhouse	Miller Ing-Dawkins	Chambliss Harris	Allen Allen	Mondon Mondon	Thomas Aguero	Humphrey Humphrey	Everette Everette	Starks Starks	Jackson Jackson	Williams (DL) Walker (LB)
TT (W) @ UK (W)		Miller Ing-Dawkins Ing-Dawkins	Chambliss Harris Chambliss	Allen Allen Allen	Mondon	Thomas Aguero D. Wilson (LB)	Humphrey Humphrey Humphrey	Everette Everette Everette	Starks	Jackson Jackson Jackson	Williams (DL) Walker (LB) Miller (DL)
TT (W) @ UK (W) @ #4 UA (L)	Stackhouse Stackhouse Stackhouse	Miller Ing-Dawkins Ing-Dawkins Ing-Dawkins	Chambliss Harris Chambliss Walker	Allen Allen Allen Allen	Mondon Mondon Mondon Mondon	Thomas Aguero D. Wilson (LB) Williams (DL)	Humphrey Humphrey Humphrey Humphrey	Everette Everette Everette Everette	Starks Starks Starks Starks	Jackson Jackson Jackson Jackson	Williams (DL) Walker (LB) Miller (DL) Miller (DL)
TT (W) @ UK (W) @ #4 UA (L) AU (W)	Stackhouse Stackhouse Stackhouse Stackhouse	Miller Ing-Dawkins Ing-Dawkins Ing-Dawkins Ing-Dawkins	Chambliss Harris Chambliss Walker Walker	Allen Allen Allen Allen Allen	Mondon Mondon Mondon	Thomas Aguero D. Wilson (LB) Williams (DL) Aguero	Humphrey Humphrey Humphrey Humphrey Humphrey	Everette Everette Everette Everette Everette	Starks Starks Starks Starks Starks	Jackson Jackson Jackson Jackson Jackson	Williams (DL) Walker (LB) Miller (DL) Miller (DL) Miller (DL)
TT (W) @ UK (W) @ #4 UA (L)	Stackhouse Stackhouse Stackhouse	Miller Ing-Dawkins Ing-Dawkins Ing-Dawkins	Chambliss Harris Chambliss Walker Walker Walker	Allen Allen Allen Allen	Mondon Mondon Mondon Mondon Chambliss	Thomas Aguero D. Wilson (LB) Williams (DL) Aguero Wilson	Humphrey Humphrey Humphrey Humphrey	Everette Everette Everette Everette	Starks Starks Starks Starks	Jackson Jackson Jackson Jackson	Williams (DL) Walker (LB) Miller (DL) Miller (DL)
TT (W) @ UK (W) @ #4 UA (L) AU (W) MSU (W)	Stackhouse Stackhouse Stackhouse Stackhouse Stackhouse	Miller Ing-Dawkins Ing-Dawkins Ing-Dawkins Ing-Dawkins Ing-Dawkins	Chambliss Harris Chambliss Walker Walker Walker Walker Walker	Allen Allen Allen Allen Allen Allen	Mondon Mondon Mondon Chambliss Chambliss	Thomas Aguero D. Wilson (LB) Williams (DL) Aguero	Humphrey Humphrey Humphrey Humphrey Humphrey Humphrey	Everette Everette Everette Everette Everette Everette	Starks Starks Starks Starks Starks Starks	Jackson Jackson Jackson Jackson Jackson Jackson	Williams (DL) Walker (LB) Miller (DL) Miller (DL) Miller (DL) Miller (DL)
TT (W) @ UK (W) @ #4 UA (L) AU (W) MSU (W) @ #1 TX (W)	Stackhouse Stackhouse Stackhouse Stackhouse Stackhouse Stackhouse	Miller Ing-Dawkins Ing-Dawkins Ing-Dawkins Ing-Dawkins Ing-Dawkins	Chambliss Harris Chambliss Walker Walker Walker Walker Walker	Allen Allen Allen Allen Allen Allen Allen	Mondon Mondon Mondon Chambliss Chambliss Chambliss	Thomas Aguero D. Wilson (LB) Williams (DL) Aguero Wilson Aguero Thomas	Humphrey Humphrey Humphrey Humphrey Humphrey Humphrey Humphrey Humphrey	Everette Everette Everette Everette Everette Everette Everette	Starks Starks Starks Starks Starks Starks Starks	Jackson Jackson Jackson Jackson Jackson Jackson Jackson	Williams (DL) Walker (LB) Miller (DL) Miller (DL) Miller (DL) Miller (DL) Miller (DL)
TT (W) @ UK (W) @ #4 UA (L) AU (W) MSU (W) @ #1 TX (W) vs. UF (W)	Stackhouse Stackhouse Stackhouse Stackhouse Stackhouse Stackhouse Brinson	Miller Ing-Dawkins Ing-Dawkins Ing-Dawkins Ing-Dawkins Ing-Dawkins Ing-Dawkins	Chambliss Harris Chambliss Walker Walker Walker Walker Walker	Allen Allen Allen Allen Allen Allen Allen	Mondon Mondon Mondon Chambliss Chambliss Chambliss Chambliss	Thomas Aguero D. Wilson (LB) Williams (DL) Aguero Wilson Aguero Thomas	Humphrey Humphrey Humphrey Humphrey Humphrey Humphrey Humphrey	Everette Everette Everette Everette Everette Everette Everette Everette	Starks Starks Starks Starks Starks Starks Starks Starks	Jackson Jackson Jackson Jackson Jackson Jackson Jackson Bolden	Williams (DL) Walker (LB) Miller (DL) Miller (DL) Miller (DL) Miller (DL) Miller (DL) Miller (DL)
TT (W) @ UK (W) @ #4 UA (L) AU (W) MSU (W) @ #1 TX (W) vs. UF (W) @ #16 OM (L)	Stackhouse Stackhouse Stackhouse Stackhouse Stackhouse Stackhouse Brinson	Miller Ing-Dawkins Ing-Dawkins Ing-Dawkins Ing-Dawkins Ing-Dawkins Ing-Dawkins	Chambliss Harris Chambliss Walker Walker Walker Walker Walker	Allen Allen Allen Allen Allen Allen Allen	Mondon Mondon Mondon Chambliss Chambliss Chambliss Chambliss	Thomas Aguero D. Wilson (LB) Williams (DL) Aguero Wilson Aguero Thomas	Humphrey Humphrey Humphrey Humphrey Humphrey Humphrey Humphrey Humphrey	Everette Everette Everette Everette Everette Everette Everette Everette	Starks Starks Starks Starks Starks Starks Starks Starks	Jackson Jackson Jackson Jackson Jackson Jackson Jackson Bolden	Williams (DL) Walker (LB) Miller (DL) Miller (DL) Miller (DL) Miller (DL) Miller (DL) Miller (DL)
TT (W) @ UK (W) @ #4 UA (L) AU (W) MSU (W) @ #1 TX (W) vs. UF (W) @ #16 OM (L) UT	Stackhouse Stackhouse Stackhouse Stackhouse Stackhouse Stackhouse Brinson	Miller Ing-Dawkins Ing-Dawkins Ing-Dawkins Ing-Dawkins Ing-Dawkins Ing-Dawkins	Chambliss Harris Chambliss Walker Walker Walker Walker Walker	Allen Allen Allen Allen Allen Allen Allen	Mondon Mondon Mondon Chambliss Chambliss Chambliss Chambliss	Thomas Aguero D. Wilson (LB) Williams (DL) Aguero Wilson Aguero Thomas	Humphrey Humphrey Humphrey Humphrey Humphrey Humphrey Humphrey Humphrey	Everette Everette Everette Everette Everette Everette Everette Everette	Starks Starks Starks Starks Starks Starks Starks Starks	Jackson Jackson Jackson Jackson Jackson Jackson Jackson Bolden	Williams (DL) Walker (LB) Miller (DL) Miller (DL) Miller (DL) Miller (DL) Miller (DL) Miller (DL)
TT (W) @ UK (W) @ #4 UA (L) AU (W) MSU (W) @ #1 TX (W) vs. UF (W) @ #16 OM (L) UT UMASS	Stackhouse Stackhouse Stackhouse Stackhouse Stackhouse Brinson Stackhouse	Miller Ing-Dawkins Ing-Dawkins Ing-Dawkins Ing-Dawkins Ing-Dawkins Ing-Dawkins Ing-Dawkins	Chambliss Harris Chambliss Walker Walker Walker Walker Walker Walker Walker	Allen Allen Allen Allen Allen Allen Allen Allen Allen	Mondon Mondon Mondon Chambliss Chambliss Chambliss Chambliss Williams(DL	Thomas Aguero D. Wilson (LB) Williams (DL) Aguero Wilson Aguero Thomas Aguero	Humphrey Humphrey Humphrey Humphrey Humphrey Humphrey Humphrey Humphrey	Everette Everette Everette Everette Everette Everette Everette Everette Everette Everette	Starks Starks Starks Starks Starks Starks Starks Starks Starks Starks Starks Starks Starks	Jackson Jackson Jackson Jackson Jackson Jackson Bolden Jackson	Williams (DL) Walker (LB) Miller (DL) Miller (DL) Miller (DL) Miller (DL) Miller (DL) Miller (DL)
TT (W) @ UK (W) @ #4 UA (L) AU (W) MSU (W) @ #1 TX (W) vs. UF (W) @ #16 OM (L) UT UMASS GT	Stackhouse Stackhouse Stackhouse Stackhouse Stackhouse Brinson Stackhouse	Miller Ing-Dawkins Ing-Dawkins Ing-Dawkins Ing-Dawkins Ing-Dawkins Ing-Dawkins Ing-Dawkins	Chambliss Harris Chambliss Walker Walker Walker Walker Walker Walker Walker	Allen Allen Allen Allen Allen Allen Allen Allen	Mondon Mondon Mondon Chambliss Chambliss Chambliss Chambliss Williams(DL	Thomas Aguero D. Wilson (LB) Williams (DL) Aguero Wilson Aguero Thomas) Aguero	Humphrey Humphrey Humphrey Humphrey Humphrey Humphrey Humphrey Humphrey	Everette Everette Everette Everette Everette Everette Everette Everette Everette	Starks Starks Starks Starks Starks Starks Starks Starks Starks Starks	Jackson Jackson Jackson Jackson Jackson Jackson Bolden Jackson	Williams (DL) Walker (LB) Miller (DL) Miller (DL) Miller (DL) Miller (DL) Miller (DL) Miller (DL) Miller (DL)



BULLDOG CAREER HIGHS

	BU	LLDOG CAREE	R HIGHS			
RUNNING BACKS	ATT. (G)	YDS. (G)	TDS (G)]	LG(G)	100-YD GAMES
Chauncey Bowens	3 (2x/TT24)	14 (TT24)	-	5	8 (TT24)	-
Trevor Etienne (@UF 22-23)	23 (UT23)	172 (UT23)	3 (2x/TX24)	5	85TD (SC22)	3
Nate Frazier	19 (UF24)	83 (CU24)	1 (3x/OM24)	4	40 (CU24)	_
Cash Jones	5 (FSU23)	65 (VU23)	1 (3x/CU24)	4	57 (VU23)	_
Dwight Phillips, Jr.	1 (UF24)	4 (UF24)	1 (UF24)		4 (UF24)	_
Branson Robinson	12 (AU22)	98 (AU22)	2 (TCU23)	-	30 (AU22)	_
Roderick Robinson II	8 (UTM23)	70 (FSU23)	1 (2x/BSU23)	-	36 (OM23)	_
	(***Others***	· · · · · · · · · · · · · · · · · · ·		(- /	
Carson Beck, QB	8 (3x/OM24)	30 (OM23)	1 (4x/UA23)		20 (SC22)	_
Dillon Bell, WR	7 (SC23)	33 (UF24)	1 (3x/UA24)		33 (UF24)	_
Anthony Evans III, WR	1 (2x/MSU24)	52 (MSU24)	_		52 (MSU24)	_
London Humphreys, WR (@VU 23)	1 (Hawaii23)	5 (Hawaii23)	_		5 (Hawaii23)	_
Michael Jackson III (@USC 21-23)	1 (2X/AZ22)	53 (AZ22)	_		53 (AZ22)	_
Jaden Rashada, QB (@ASU 23)	6 (AZ23)	18 (AZ23)	_		18 (AZ23)	_
Arian Smith, WR	1 (5x/UF24)	33 (UT23)	_		33 (UT23)	_
Gunner Stockton, QB	7 (FSU23)	46 (FSU23)	_		14 (2x/FSU23)	_
Ben Yurosek (@Stanford 20-23)	5 (USC23)	50 (USC22)	_		50 (USC22)	_
(- ()	()			- ()	
QUARTERBACKS	ATT.(G)	COMP. (G)	YDS (G)	TDS(G)	LG (G)	INT (G)
Carson Beck	50 (UA24)	36 (MSU24)	459 (MSU24)	5 (TT24)	67TD (UA24	3(3x/UF24)
Collin Drake	1 (FSU23)	1 (FSU23)	2 (FSU23)	_	2 (FSU23)	-
Jaden Rashada (@ASU 23)	31 (SoUtah23)	18 (SoUtah23)	236 (SoUtah23)	2 (SoUtah2	(OSU2) 65TD (OSU2	23) 2 (AZ23)
Gunner Stockton	12 (TT24)	10 (TT24)	96 (FSU23)	2 (FSU23)	31 (FSU23)	1 (UAB23)
		Others				
Dillon Bell, WR	1 (UT23)	1 (UT23)	18 (UT23)	1 (UT23)	18TD (UT23) –
RECEIVERS/TIGHT ENDS	REC.(G)	YDS. (G)	TDS (G)	1	LG(G)	100-YD GAMES
Dillon Bell	5 (5x/MSU24)	100 (UA24)	1 (9x/MSU24)		67TD (UA24)	1
Luke Bennett	1 (FSU23)	2 (FSU23)	-		2 (FSU23)	-
Oscar Delp	3 (4x/FSU23)	50 (BSU23)	1 (4x/MIZZ23		43 (TX24)	_
Anthony Evans III	4 (MSU24)	41 (MSU24)	1 (FSU23)	/	21 (UA24)	_
London Humphreys (@VU 23)	4 (WF23)	109 (WF23)	1(13023) 1(5x/CU24)		56TD (UNLV23)	
Michael Jackson III (@USC 21-23)	6 (2x/ND23)	105 (W125) 115 (CAL22)	2 (CAL22)		59TD (CAL22)	1
Dominic Lovett	9 (VU23)	89 (UK24)	1 (7x/UF24)		55 (UF23)	_
Lawson Luckie	3 (MSU24)	43 (TT24)	1 (4x/MSU24)		37TD (TT24)	_
Jaden Reddell	1 (TT24)	5 (TT24)	-		5 (TT24)	_
Arian Smith	6 (2x/TX24)	134 (MSU24)	1 (10x/MSU24		76TD (OSU22)	3
Cole Speer	2 (TT24)	17 (TT24)	-	,	14 (TT24)	-
Nitro Tuggle	1 (TT24)	9 (TT24)	_		9 (TT24)	_
Sacovie White	2 (TT24)	22 (TT24)	_		21 (TT24)	_
Ben Yurosek (@Stanford 21-23)	10 (ASU22)	138 (Hawaii23)	1 (5x/Hawaii2		49TD (ND21)	2
Colbie Young (@Miami 22-23)	9 (VT22)	127 (DU22)	2 (DU22)	,	71TD (VT22)	2
Colore Toung (@ivitanin 22-23)) (V122)	***Others***	2 (D022)		(112)	2
Trevor Etienne, RB (@UF 22-23)	6 (2x/MSU24)	43 (ARK23)	1 (MIZ23)	2	41 (ARK23)	-
Nate Frazier, RB	2 (UF24)	24 (CU 24)	_	2	24 (CU24)	-
Cash Jones, RB	4 (UTM23)	37 (UF24)	1 (2x/UF24)	2	30 (UA24)	-
Dwight Phillips Jr., RB	1 (TT24)	9 (TT24)	_	ç	9 (TT24)	_
Branson Robinson, RB						
Dianson Roomson, RD	2 (2x/TT24)	21 (TT24)	-	1	14 (TT24)	-

TACKLES

KIRBY SMART QUICK FACTS

STANTED FOR BUT IN 1000S

· Ninth season as Georgia coach

• Career Record: 101-18 (.849)

• 2021 & 2022 NATIONAL CHAMPIONS

• 2017 CFP national runner-up

• One of just two active coaches with multiple national titles (Dabo Swinney-Clemson, '16 & '18)

• T5th fastest coach in NCAA FBS history to win 100 games, doing it in 117; Fastest to do it in SEC history

• Best record & winning percentage (85-15, .850) after

his first 100 games of any coach in SEC history • 2017, 2022 SEC Champions • SEC Eastern Division

Champs 2017-19 & 21-23

• Georgia has been ranked in the top five nationally in Scoring Defense five times including leading the nation in 2019 & 2021; Been ranked in the top 10 in Scoring Offense the past three years (2021-23)

• 2017 George Munger award (National Coach of the Year by Maxwell Club)

• Three-Time SEC Coach of the Year, 2017, 2021-22

· Bulldogs have won two Butkus Awards and two Mackey Awards, One Outland Trophy, Bednarik Award, Thorpe Award, Groza Award, Manning Award & Burlsworth Trophy; Two NFF Scholar-Athlete Awards, One Heisman Trophy finalist

• 20 1st-team All-Americans

• 17 First Round NFL Draft picks

• 63 NFL Draft Picks

· 242 players on SEC Academic Honor Rolls, including a high of 43 on the 2023 team

• On midseason watch list for 2024 Paul "Bear" Bryant Coach of the Year Award and 2024 Dodd Trophy

THE SMART FILE

Full Name: Kirby Paul Smart Birthdate: Dec. 23, 1975 Birthplace: Montgomery, Ala. Wife: Mary Beth Children: Twins, Weston and Julia (16) and Andrew (12) High School: Bainbridge HS (Ga.) College: Georgia '98 (BBA/Finance); Florida State '03 (MS/Phys. Ed.)

COACHING EXPERIENCE

COACHING EATERIENCE						
Years	School/Team	Position				
1999	Georgia	Admin. Asst.				
2000	Valdosta State	Defensive Backs				
2001	Valdosta State	Def. Coord.				
2002-03	Florida State	Grad. Assistant				
2004	LSU	Defensive Backs				
2005	Georgia	Running Backs				
2006	Miami (NFL)	Safeties				
2007	Alabama	Asst. HC/DBs				
2008-13	Alabama	Def. Coord./ILBs				
2014	Alabama	Asst. HC/DC/Safeties				
2015	Alabama	Def. Coord./ILBs				
2016-Current	Georgia	Head Coach				

THE SMART RECORD

Year	W	L	Pct.	SEC	Bowl AP Final Ra	ank
2016	8	5	.615	4-4	Liberty	NR
2017	13	2	.867	8-2 *	CFP Rose/NCG	2nd
2018	11	3	.786	7-2 *	Sugar	T7tł
2019	12	2	.857	7-2 *	Sugar	4th
2020	8	2	.800	7-2	Peach	7th
2021	14	1	.933	9-1 *	CFP Orange/NCG	1st
2022	15	0	1.000	9-0 *	CFP Peach/NCG	1st
2023	13	1	.929	8-1 *	Orange	4th
2024	7	2	.778	5-2		

Total 101 18 .849 *64-16

*3-5 (includes 2017-19, '21, '22, '23 SECCGs, 2018 & 2022 CFPNC)

UGA PLAYING EXPERIENCE

Georgia (1995-98): Four-year letterman as defensive back. First team All-SEC in '98; 13 career interceptions; four-time member of SEC Academic Honor Roll.

TOP IND. SINGLE GAME PERFORMANCES IN THE SMART ERA

Rushing Yards: 222, Nick Chubb vs. #22 UNC in Atlanta (9/3/16)

Rushing TDs: 3, Sony Michel vs. UK (11/18/17); vs. #2 Oklahoma in CFP Semifinal Rose Bowl (1/1/18); Daijun Edwards vs. AU (10/8/22); Trevor Etienne @ #1 Texas (10/19/24); Longest Rush: 83-TD, D'Andre Swift @ #9 UK (11/3/18) Passing Yards: 459, Carson Beck vs. MSU (10/13/24); Passing TDs: 5, C. Beck (TT-9/7/24), S. Bennett (UAB-9/11/21) Receiving Yards: 197 (8 rec.), Jermaine Burton vs. MSU (11/21/20); Receiving TDs: 2, by nine Bulldogs multiple times Longest Pass/TD Pass: 89-TD, S. Bennett to Brock Bowers vs. UAB (9/11/21)

Tackles: 15. Nakobe Dean vs. #8 UF in Jacksonville (11/7/20)

Sacks: 3, Trenton Thompson vs. TCU (12/30/16); Azeez Ojulari vs. #8 UC in Peach Bowl (1/1/21); Channing Tindall @ UT (11/13/21); Jalon Walker @ #1 Texas (10/19/24)

TFL: 3, Azeez Ojulari vs. #7 AU (10/3/20), vs. #8 UC in Peach Bowl (1/1/21); Trenton Thompson vs. Nicholls (9/10/16); Channing Tindall @ UT (11/13/21); Jalon Walker @ #1 Texas (10/19/24)

30 DEFENSE AND SPECIAL TEAMS SCORES UNDER SMART, 11 SINCE 2021

* The Bulldogs are 27-1 (loss came versus #8 UF in 2020) when they register a non-offensive score under Smart. * In 2023, freshman DB Kyron Jones returned an INT versus UT Martin 26 yards for a score; redshirt sophomore Mekhi Mews took a punt return 69 yards for a touchdown against Ball State; and Joenel Aguero blocked a punt for a safety versus Florida.

* In 2022, the Bulldogs had a safety on a blocked punt versus Kent State and Chris Smith ran a blocked field goal back 96 vards for a touchdown versus No. 14 LSU.

* In 2021, Georgia had six of these scores: Smith's 74-yd INT return (#3 CU); Jamon Dumas-Johnson's 20-yd INT return (UAB); Safety (SC); Zamir White 0-yd return of blocked punt (#8 ARK); Nakobe Dean's 50-yd INT return (UF); Safety (UM); Kelee Ringo's 79-yd INT return (UA/CFP National Championship Game).

DEFENSIVE SCORING IN THE SMART ERA (108 Points: 16 TDs, 6 Safeties)

2016: 14 points in 3 different games (Pick-Six, Fumble Ret., Safety); 2017: 6 points in one game (Fumble Ret.); 2018: 12 points in 2 different games (Pick-Six, Fumble Ret.); 2019: 18 points in 3 different games (2 Fumble Ret., 1 Fumble Rec.); 2020: 22 points in 4 different games (2 Pick-Sixes 1 Fumble Ret., 2 Safeties); 2021: 28 points in 6 different games (4 Pick-Sixes, 2 Safeties); 2022: none; 2023: 8 points in two games (Pick-Six, Safety)

48 POINTS ON BIG SPECIAL TEAMS PLAYS UNDER SMART

2016: 12 points in 2 games (KOR, PR); 2017: none; 2018: 12 points in 2 games (PR, Blocked Punt Ret.); 2019: none; 2020: none; 2021: 8 points in 2 games (Blocked Punt Ret.; Safety/Blocked Punt); 2022: 8 points in 2 games (Safety/Blocked Punt; Blocked FG Ret.); 2023: 8 points in 2 games (PR, Safety)

13 VICTORIES WHEN TIED OR TRAILING LATE

SEASON	OPPONENT	START OF 4TH QUARTER OR DEFICIT	FINAL
2016	% #22 UNC	Trailed 24-23	33-24
2016	@ Missouri	Trailed 27-21	28-27
2016	@ Kentucky	Trailed 21-16	27-24
2016	#8 Auburn	Tied 7-7	13-7
2016	^TCU	Trailed 23-21	31-23
2017	@ #24 Notre Dame	Trailed 17-16, trailed 19-17 with 10:21 left	20-19
2017	\$ #2 Oklahoma (CFP Semi)	Tied 31-31, trailed 45-38 with 0:55 left	54-48 2OT
2020	~ #8 Cincinnati	Trailed 21-10, trailed 21-19 with :03 left	24-21
2022	! #1 Alabama (CFP NCG)	Trailed 18-13 with 10:14 left	33-18
2022	@ Missouri	Trailed 19-12, trailed 22-12 with 14:09 left	26-22
2022	~ #4 Ohio State (CFP Semi)	Trailed 38-24, trailed 41-35 with 2:43 left	42-41
2023	@ Auburn	Tied 17-17, tied 20-20 with 6:21 left	27-20
2024	@ Kentucky	Trailed 9-6	13-12
2024	vs. Florida in Jax.	Tied 20-20 with 7:29 left	34-20
%Chick-fil-A Kicko	ff Classic · A iberty Rowl · \$Rose Rowl	Game · ~Chick-fil-A Peach Bowl · /CFP National Cha	mnionshin

%Chick-fil-A Kickoff Classic; ^Liberty Bowl; \$Rose Bowl Game; ~Chick-fil-A Peach Bowl; !CFP National Championship

MOST GAMES COACHING AP NO. 1 TEAM

Rk.	Coach (School, Seasons at No. 1)	Games	Rec.	Pct.
1.	Nick Saban (UA, 2008-2022)	98	88-10	89.8
T2.	Woody Hayes (Ohio St., 1954-75)	45	40-4-1	90.0
T2.	Bobby Bowden (FSU, 1988-2000)	45	40-5	88.9
4.	Kirby Smart (Georgia, 2021-24)	*35	33-2	94.3

*In school history, Georgia has played 45 games as the No. 1 ranked team and has a record of 41-4 in those contests (91.1%). Prio to Smart, these games were in 1942 (2-1), 1980 (3-0), 1982 (2-1) and 2008 (1-0).

GEORGIA BULLDOG COVERAGE ON WAGA FOX 5 ATLANTA

"Kirby Smart All Access Presented by Piedmont Healthcare" - This half-hour program will air Monday at 7 p.m. during football season and offer viewers a behind-the-scenes look through the preparation ahead of each game, from exclusive interviews with coaches and players, to features showcasing what it takes to build and maintain a championship program.

"Bulldogs Final" - This short wrap-up program will air on Saturday nights of UGA football games, with a repeat Sunday mornings, and will include highlights, analysis, and exclusive content from that week's game. "Bulldogs Now Presented by Hoffman Financial" - This weekly, half-hour program on Saturdays at 8 a.m. will deliver exclusive access and the latest updates on the Georgia Bulldogs all year round. Outside of football season, the show will feature the latest news, in-depth features and updates on all 21 UGA sports programs.

INSIDE THE NUMBERS UNDER SMART

Overall	101-18
Home	47-4
Away	32-6
Neutral	22-8
College Football Playoffs	5-1
CFP National Championship	2-1
NFL Stadiums	20-8
Home vs Ranked Opponents	13-1
Away vs Ranked Opponents	8-6
Neutral vs Ranked Opponents	16-8
Versus #1 Ranked Opponents	3-1
Home vs Top-10 Opponents	6-0
Away vs Top-10 Opponents	2-3
Neutral vs Top-10 Opponents	12-6
	67-14
Day Game	
Night Game	34-4
After Bye Week	11-2
*SEC	*64-16
Non-Conference	36-2
UGA Scores First	72-10
Opponent Scores First	28-9
Leading at Half	83-4
Trailing at Half	15-13
Tied at Half	3-1
Overtime	1-2
Scoring 30 or More Points	74-2
Scoring 20 or More Points	95-10
Scoring 20 or Less Points	6-8
Rushing For Less Than 100 Yards	4-8
Rushing For Over 100 Yards	96-10
Rushing For Over 200 Yards	54-3
Passing For Less Than 100 Yards	4-0
Passing For Over 300 Yards	29-3
Total Offense Less Than 300 Yards	5-6
Total Offense More Than 400 Yards	73-8
Allowing 20 or Less Points	79-1
Allowing 20-29 Points	21-8
Allowing 30-39 Points	2-5
Allowing 40 or More Points	2-5
Allowing Less Than 100 Yards Rushing	60-1
Allowing Less Than 300 Yards Total Offense	
Allowing 400 or More Yards Total Offense	5-9
	36-3
Having a 100 Yard Rusher	
Allowing a 100 Yard Rusher	4-4
No Turnovers	36-3
No Takeaways	22-8
After A Loss	14-3
August	2-0
September	32-2
October	24-6
November	30-4
December	7-4
Ianuary	5-2

* Includes 2017 SECCG win; 2018 SECCG app.; 2018 CFP National Champ.; 2019 SECCG app.; 2021 SECCG App.; 2022 CFP National Champ. win; 2022 SECCG win; 2023 SECCG app.

Academic & Community Service In The Smart Era

* The University of Georgia ranked No. 20 in U.S. News & World Report's 2024 ranking of the best public universities in the nation, marking the eighth consecutive year that UGA has placed in the top 20.

*The 2024 Bulldogs feature nine players who will get to wear the "SEC Graduate" patch on their uniform: Carson Beck, Warren Brinson, Luke Collins, Beau Gardner (UCLA), Charlie Ham (Duke, also has a master's in management studies), Dan Jackson, Micah Morris, Xavier Truss and Benjamin Yurosek (Stanford). * In 2023, offensive lineman Chad Lindberg was named an Academic All-American.

* A total of 242 players have made the SEC Academic Honor Roll including a high of 43 from the 2023 team.

* Under Smart, 18 Bulldogs have been named National Football Foundation (NFF) Hampshire Society Members. The society is comprised of football players from all divisions who maintained a cumulative GPA of 3.2 or better in their career, were starters or significant contributors and have completed their final year of eligibility. The most recent members were Chad Lindberg, Ladd McConkey, Sedrick Van Pran and Jared Zirkel.

* McConkey, a 2nd round pick of the L.A. Chargers, became the 15th Bulldog since 1966 to be named a Campbell Trophy finalist and NFF National Scholar-Athlete Award winner. He received an \$18,000 postgraduate scholarship to use when he's done playing professional football. Georgia leads the SEC and is tied for sixth nationally with its 15 honorees.

* In the area of community service in 2024, Malaki Starks became the 24th Bulldog since 1992 to earn a spot on the AFCA Good Works Team, which honors 22 men annually. Georgia's 24 recipients leads the nation.

* Members of the 2024 squad took part in the 20th annual Bulldogs Battling Breast Cancer charity golf tournament this past summer. It has raised more than \$2 million since the event began in 2004.

*In October of 2023 and 2024, the team participated in the Chick-fil-A Dawg Bowl. It was led by former Bulldog coach Mark Richt and raised more than \$750,000 each year for Parkinson's and Crohn's disease.

* Former Bulldog defensive lineman Travon Walker, who was the No. 1 overall draft pick in 2022 (Jacksonville) donated \$44,000 to the UGA Athletic Association with the money earmarked for athletic training.

Former All-American and NFL linebacker Jarvis Jones, who currently serves as UGA football's Player Connection Coordinator, was one of three former Bulldog greats selected to the UGA Athletic Association's 2023 class for the Circle of Honor. It is the highest honor a Bulldog can receive.

* NFL veteran Fernando Velasco (UGA 2003-07) was named to UGA's 40 Under 40 Class of 2023. Currently, he is Director of Player Development for the Atlanta Falcons.

* In September of 2020, it was announced that Kirby and Mary Beth Smart contributed \$1 million to UGA and the Athletic Association's new social justice program, scholarships for senior athletes whose seasons were affected by the pandemic and the expansion of the football program.

Development Leads Bulldogs To NFL Career

A total of 63 Bulldogs have been selected in the NFL Draft under Smart.

☞ Eight Bulldogs were selected in the 2024 NFL draft including two in the first round.

• Georgia's total of 25 players selected in the 2022 & 2023 NFL Draft were the most by a single school in consecutive drafts in the modern era (since 1967).

 Georgia had a record 15 players selected in the 2022 draft including five in the first round starting with the No. 1 overall pick, Travon Walker, DL (Jacksonville).

56 Bulldogs On NFL Teams In 2024

+Lorenzo Carter, LB Charlie Woerner, TE Ben Cleveland, OL Nick Moore, SN Roquan Smith, LB *Lewis Cine, S James Cook, RB *Zion Logue, DT Sedrick Van Pran, C D'Andre Swift, RB *Trey Hill, C Kendall Milton, RB Amarius Mims OL Nick Chubb, RB *Jake Fromm, QB Javon Bullard, DB John FitzPatrick, TE Eric Stokes, DB Quay Walker, LB Devonte Wyatt, DL Kamari Lassiter, CB Tyson Campbell, DB Travon Walker, DL Mecole Hardman, WR Malik Herring, DL Brock Bowers, TE John Jenkins, DL Christopher Smith, DB Zamir White, RB Ladd McConkey, WR Jamaree Salyer, OL

Atlanta Falcons Atlanta Falcons Baltimore Ravens Baltimore Ravens Baltimore Ravens **Buffalo Bills Buffalo Bills Buffalo Bills Buffalo Bills** Chicago Bears Cincinnati Bengals Cincinnati Bengals Cincinnati Bengals Cleveland Browns Detroit Lions Green Bay Packers Houston Texans Jacksonville Jaguars Jacksonville Jaguars Kansas City Chiefs Kansas City Chiefs Las Vegas Raiders Las Vegas Raiders Las Vegas Raiders Las Vegas Raiders Los Angeles Chargers Los Angeles Chargers

Stetson Bennett, QB Los Angeles Rams +Derion Kendrick, DB Warren McClendon, OL Matthew Stafford, QB Channing Tindall, LB ^Isaiah Wynn, OL +David Andrews, C *Monty Rice, LB *Kearis Jackson, WR Azeez Ojulari, LB +Andrew Thomas, OL Jalen Carter, DL Jordan Davis, DL Nakobe Dean, LB Kelee Ringo, DB *Marcus Rosemy-Jacksaint, WR Philadelphia Eagles Nolan Smith, LB Broderick Jones, OL George Pickens, WR Darnell Washington, TE Robert Beal, DL Chris Conley, WR Leonard Floyd, LB Kenny McIntosh, TB Tykee Smith, S

Los Angeles Rams Los Angeles Rams Los Angeles Rams Miami Dolphins Miami Dolphins New England Patriots New England Patriots New York Giants New York Giants New York Giants Philadelphia Eagles Philadelphia Eagles Philadelphia Eagles Philadelphia Eagles Philadelphia Eagles Pittsburgh Steelers Pittsburgh Steelers Pittsburgh Steelers San Francisco 49ers San Francisco 49ers San Francisco 49ers Seattle Seahawks Tampa Bay Buccaneers

As of Nov. 10, 2024

*practice squad; +injured reserve; ^physically unable to perform

YEARLY RESULTS IN THE **SMART ERA**

2016 (8-5, 4-4 SEC); Final Rank: NR/NR Captains: M. Smith (Def.); N. Chubb, B. Kublanow, S. Michel (Off.)

Date	UGRk	OppRk	Opp.	Result City	
9/3	18	22	vs. UNC	W, 33-24Atlanta*	
9/10	9	-	Nicholls	W, 26-24 Athens	
9/17	16	-	@ Missouri	W, 28-27Columbia, MO*	
9/24	12	23	@ Ole Miss	L, 45-14 Oxford, MS	
10/1	25	11	Tennessee	L, 34-31 Athens	
10/9	-	-	@ S. Carolina	W, 28-14 Columbia, SC	
10/15	-	-	Vanderbilt	L, 17-16 Athens	
10/29	-	14	vs. Florida	L, 24-10 Jacksonville, FL	
11/5	-	-	@ Kentucky	W, 27-24Lexington, KY*	
11/12	-	9	Auburn	W, 13-7 Athens	
11/19	-	-	UL-Lafayette	W, 35-21 Athens	
11/26	-	-	Ga. Tech	L, 28-27 Athens	
		AUTO	ZONE LIBER	TY BOWL	
12/30	-	-	vs. TCU	W, 31-23 Memphis, TN	

2017 (13-2, 7-1 SEC); Final Rank: 2/2 SEC CHAMPIONS

Captains: R. Smith (Def.); N. Chubb, S. Michel, T WA (Off)

I. Wynn (Off.)						
UGRk	OppRk	Opp.	ResultCity			
15	-	App. State	W, 31-10 Athens*			
15	24	@ Notre Dam	eW, 20-19 South Bend, IN*			
13	-	Samford	W, 42-14 Athens			
11	17	Miss. State	W, 31-3 Athens*			
7	-	@ Tennessee	W, 41-0 Knoxville, TN			
5	-	@ Vanderbilt	W, 45-14Nashville, TN			
4		Missouri	W, 53-14 Athens*			
3		vs. Florida	W, 42-7 Jacksonville, FL			
2		S. Carolina	W, 24-10 Athens			
2	10	@ Auburn	L, 40-17 Auburn, AL			
7		Kentucky	W, 42-13 Athens			
7		@ Ga. Tech	W, 38-7Atlanta			
	SEC	CHAMPIONS	HIP GAME			
6	4	vs. Auburn	W, 28-7Atlanta			
F	ROSE BO	OWL GAME (O	CFP Semifinal)			
3	2	vs. Oklahoma	W, 54-48 (2OT)Pasadena, CA			
	CFP	CHAMPIONSI	HIP GAME			
3	4	vs. Alabama	L, 26-23 (OT)Atlanta*			
	15 15 13 11 7 5 4 3 2 2 7 7 6 3	15 24 13 - 11 17 7 - 5 - 4 2 10 7 7 5 6 4 ROSE BC 3 2 CFP	UGRk OppRk Opp. 15 - App. State 15 24 @ Notre Dam 13 - Samford 11 17 Miss. State 7 - @ Tennessee 5 - @ Vanderbilt 4 Missouri Missouri 3 vs. Florida Vs. Florida 2 I0 @ Auburn 7 @ Ga. Tech SEC CHAMPIONSI 6 4 vs. Auburn ROSE BOWL GAME (C) 3 2 3 2 vs. Oklahoma			

2018 (11-3, 7-1 SEC); Final Rank: 7/8 SEC EASTERN CHAMPIONS Captains: J. Ledbetter (Def.); J. Fromm (Off.), L. Gaillard, E. Holyfield

L. Galliard, E. Holyneid					
Date	UGRk	OppRk	Opp.	ResultCity	
9/1	3	-	Austin Peay	W, 45-0 Athens	
9/8	3	24	@ S. Carolina	W, 41-17 Columbia, SC	
9/15	3	-	Mid. Tenn.	W, 49-7 Athens	
9/22	2	-	@ Missouri	W, 43-29Columbia, MO	
9/29	2	-	Tennessee	W, 38-12Athens	
10/6	2	-	Vanderbilt	W, 41-13 Athens*	
10/13	2	13	@ LSU	L, 36-16 Baton Rouge LA	
10/27	7	9	vs. Florida	W, 36-17 Jacksonville, FL	
11/3	6	9	@ Kentucky	W, 34-17 Lexington, KY	
11/10	5	24	Auburn	W, 27-10Athens*	
11/17	5	-	UMass	W, 66-27 Athens	
11/24	5	-	Ga. Tech	W, 45-21 Athens	
		SEC	CHAMPIONSH	IIP GAME	
12/1	4	1	vs. Alabama	L, 35-28 Atlanta	
		ALL	STATE SUGA	R BOWL	
1/1	5	15	vs. Texas	L, 28-21 New Orleans, LA	

2019 (12-2, 7-1 SEC); Final Rank: 4/4 SEC EASTERN CHAMPIONS

Captains: J. Fromm, A. Thomas, D. Swift (Off.), J.R. Reed (Def.)

Date	UGRk	OppRk	Opp.	Result City
8/31	3	-	@ Vanderbilt	W, 30-6Nashville, TN
9/7	3	-	Murray St.	W, 63-17 Athens
9/14	3	-	Arkansas St.	W, 55-0 Athens
9/21	2	7	Notre Dame	W, 23-17 Athens*
10/5	3	-	@ Tennessee	W, 43-14Knoxville, TN
10/12	3	-	S. Carolina	L, 20-17 (2OT)Athens
10/19	10	-	Kentucky	W, 21-0 Athens*
11/2	8	6	vs. Florida	W, 24-17 Jacksonville, FL
11/9	6	-	Missouri	W, 27-0 Athens*
11/16	5	12	@ Auburn	W, 21-14 Auburn, AL
11/23	4	24	Texas A&M	W, 19-13Athens
11/30	4	-	@ Ga. Tech	W, 52-7 Atlanta

SEC CHAMPIONSHIP GAME									
12/1	10	2	vs. LSU	L, 37-10 Atlanta					
	ALLSTATE SUGAR BOWL								
1/1	5	7	vs. Baylor	W, 26-14.New Orleans, LA*					
2020 (8-2, 7-2 SEC); Final Rank: 7/7 Captains: R. LeCounte, A. Ojulari, M. Rice, J. Salver, Z. White									

Date	UGRk	OppRk	Opp.	ResultCity
9/26	4	-	@ Arkansas	W, 37-10 Fayetteville, AR
10/3	4	7	Auburn	W, 27-6 Athens*
10/10	3	14	Tennessee	W, 44-21 Athens
10/17	3	2	@ Alabama	L, 41-24 Tuscaloosa, AL
10/31	5	-	@ Kentucky	W, 14-3 Lexington, KY
11/7	5	8	vs. Florida	L, 44-28 Jacksonville, FL
11/21	13	-	Miss. State	W, 31-24 Athens*
11/28	13	-	@ S. Carolina	W, 45-16Columbia, SC
12/12	12	25	@ Missouri	W, 49-14 Columbia, MO
12/19	10	-	Vanderbilt	CanceledAthens
		CH	ICK-FIL-A PE	ACH BOWL
1/1	10	8	vs. Cincinnati	W, 24-21Atlanta

8 vs. Cincinnati W. 24-21.....Atlanta

2021 (14-1, 8-0 SEC); Final Rank: 1/1 **CFP NATIONAL CHAMPIONS**

Captains: J. Davis, N. Dean, J. Salyer, Z. White									
Date	ŪGRk	OppRk	Opp.	Result City					
9/4	5	3	vs. Clemson	W, 10-3 Charlotte, NC*					
9/11	2	-	UAB	W, 56-7 Athens					
9/18	2	-	S. Carolina	W, 40-13 Athens*					
9/25	2	-	@ Vanderbilt	W, 62-0 Nashville, TN					
10/2	2	8	Arkansas	W, 37-0 Athens					
10/9	2	18	@ Auburn	W, 34-10 Auburn, AL					
10/16	1	11	Kentucky	W, 30-13 Athens					
10/30	1	-	vs. Florida	W, 34-7 Jacksonville, FL					
11/6	1	-	Missouri	W, 43-6 Athens					
11/13	1	-	@ Tennessee	W, 41-17Knoxville, TN					
11/20	1	-	Char. Sou.	W, 56-7 Athens					
11/27	1	-	@ Ga. Tech	W, 45-0 Atlanta					
		SEC	CHAMPION	SHIP GAME					
12/4	1	4	vs. Alabama	L, 41-24Atlanta					
(CAPITA	L ONE O	RANGE BOW	L GAME (CFP Semifinal)					
12/31	3	2	vs. Michigan	W, 34-11 Miami, FL*					
		CFF	P CHAMPION	SHIP GAME					
1/10	3	1	vs. Alabama	W, 33-18 Indianapolis, IN*					

2022 (15-0, 8-0 SEC): Final Rank: 1/1 CFP NATIONAL CHAMPIONS, SEC CHAMPIONS

Captains: S. Bennett, Sedrick Van Pran (Off.), Christopher Smith, Nolan Smith (Def.) Date UGRk OppRk Opp. Result City

Dutt	COIM	Opping	opp.	Result minimum only
9/3	3	11	vs. ^~Oregon	W, 49-3 Atlanta*
9/10	2	-	Samford	W, 33-0 Athens
9/17	1	-	@ S. Carolina	W, 48-7Columbia, SC
9/24	1	-	Kent State	W, 39-22Athens
10/1	1	-	@ Missouri	W, 26-22 Columbia, MO*
10/8	2	-	Auburn	W, 42-10Athens
10/15	1	-	Vanderbilt	W, 55-0 Athens
10/29	1	-	vs. Florida	W, 42-20Jacksonville, FL
11/5	3	1	Tennessee	W, 27-13 Athens
11/12	1	-	@ Miss. State	W, 45-19Starkville, MS*
11/19	1	-	@ Kentucky	W, 16-6 Lexington, KY
11/26	1	-	Ga. Tech	W, 37-14Athens
		SEC	CHAMPIONS	SHIP GAME
12/3	1	14	vs. LSU	W, 50-30 Atlanta
	CHICK	-FIL-A PI	EACH BOWL	GAME (CFP Semifinal)
12/31	1	4	vs. Ohio State	W, 42-41 Atlanta*
		CFP	CHAMPIONS	SHIP GAME
1/9/23	1	3	vs. TCU	W, 65-7Inglewood, CA*

2023 (13-1, 8-0 SEC); Final Rank: 4/3 SEC EASTERN CHAMPIONS Captains: C. Beck, J. Bullard, K. Lassiter,

M. Rosemy-Jacksaint, S. Van Pran

Date	UGRk	OppRk	Opp.	Result	City
9/2	1	-	UT Martin	W, 48-7	Athens*
9/9	1	-	Ball State	W, 45-3	Athens
9/16	1	-	S. Carolina	W, 24-14	Athens
9/23	1	-	UAB	W, 49-21	Athens
9/30	1	-	@ Auburn	W, 27-20	Auburn, AL
10/7	1	20	Kentucky	W, 51-13	Athens
10/14	1	-	@ Vanderbilt	W, 37-20	Nashville, TN
10/28	1	-	vs. Florida	W, 43-20	Jacksonville, FL
11/4	2	12	Missouri	W, 30-21	Athens
11/11	2	9	Ole Miss	W, 52-17	Athens
11/18	1	18	@ Tennessee	W, 38-10	Knoxville, TN

11/25	1	-	@ Ga. Tech	W, 31-23 Atlanta
		SEC	CHAMPIONS	HIP GAME
12/2	1	8	vs. Alabama	L, 27-24 Atlanta
		CAPI	TAL ONE ORA	NGE BOWL
12/30	6	5	vs. Fla. State	W, 63-3Miami Gardens, FL

2024 (7-2, 5-2 SEC) Current Rank: ^3 CFP/11 AP/10 Coaches

Captains: (TBA, announced after the season)

Date	Û GRk	OppRk	Opp.	Result/Time City
8/31	1	14	vs. ~Clemson	W, 34-3 Atlanta
9/7	1	-	Tenn. Tech	W, 48-3 Athens
9/14	1	-	@ Kentucky	W, 13-12Lexington, KY*
9/28	2	4	@ Alabama	L, 41-34 Tuscaloosa, AL*
10/5	5	-	Auburn	W, 31-13Athens
10/12	5	-	Miss. State	W, 41-31Athens
10/19	5	1	@ Texas	W, 30-15 Austin, TX*
11/2	2	-	vs. Florida	W, 34-20Jacksonville, FL
11/9	3	16	@ Ole Miss	L, 28-10 Oxford, MS
11/16			Tennessee	7:30 pmAthens*
11/23			UMASS	12:45 pmAthens
11/29			Ga. Tech	7:30 pmAthens*

*Night Game; NOTE: AP rankings until CFP rankings began in Nov. ACFP ranking as of Nov. 5 ~Mercedes-Benz Stadium

Most Wins By Current Senior Classes

141	lose mins by	Curren	it beinor cia
		(Since 20	21)
Rk	School	Rec.	
1.	GEORGIA	49-4	
2.	Michigan	45-8	
3.	Alabama	43-8	
	Most Wir	ns By A	Senior Class
Rk	School	Rec.	Years
T1.	Clemson	55-4	2016-19
T1.	Clemson	55-4	2015-18
T1.	Alabama	55-4	2015-18

T1.	Alabama	55-4	2015-18
T10.	*GEORGIA	50-4	2020-23
*scho	ol record		

Longest Active Bowl Streaks

Rk	School	Start	2023 Bowl	Streak
1.	GEORGIA	1997	Orange	27
2.	Oklahoma	1999	Alaamo	25
3.	Wisconsin	2002	ReliaQuest	22

Most Bowl Game Appearances

Rk	School	Bowls
1.	Alabama	77
1.	GEORGIA	62

1.	GEORGIA	62
3.	Texas	59

Georgiadogs.com & Collegepressbox

Along with the official Georgia Bulldog website, georgiadogs.com, information on other Division 1 football teams can be found on collegepressbox.com. Media can download game notes, quotes, statistics, media guide, headshots, logos and more for all FBS schools, conferences, postseason games, awards and the College Football Playoff. For access, register for an account at: collegepressbox.com/register.

THE LAST TIME IN A GAME GEORGIA HAD...

30 or more first downs – #5 Florida State in Miami 2024 (36) 25-29 first downs - vs. Florida in Jax. 2024 (26) 11-15 first downs - at #1 Texas 2024 (14) 10 or fewer first downs - #4 Florida in Jax. 2016 (8) 500 or more yards rushing - South Carolina 1974 (502) 400-499 or more yards rushing - UMass 2018 (426) 300-399 yards rushing – #5 Florida State in Miami (372) 51-100 yards rushing - at #16 Ole Miss 2024 (59) **50 or fewer yards rushing** – #8 Cincinnati in ATL 2021 (45) **Two 100-yard rushers** – at #25 Missouri 2020 – White (126) & Edwards (103) 400 or more yards passing - Miss. State (459) <u>300-399 yards passing - vs. Florida in Jax. 2024 (309)</u> 51-100 yards passing - at Tennessee 2017 (84) 50 or fewer yards passing – Kentucky 2019 (35) Zero yards passing - at Auburn 1976 Two 100-yard passers - at Vanderbilt 2021 - Bennett (151) & Daniels (129) Two 100-yard receivers - at #4 Alabama 2024 - Smith (132) & Bell (100) 100-yard rusher & receiver - Florida in Jax. 2022 - Edwards (104) & Bowers (154) 600 or more yards total offense - Miss. State 2024 (605) <u>500-599 yards total offense – at #4 Alabama 2024 (519)</u> **150 or fewer yards total offense –** at #16 Clemson 1990 (131) **100 or more plays total offense –** at Kentucky 1967 (105) 70 points - Northeast Louisiana 1994 (70) **60-69 points –** #5 Florida State in Miami 2024 (63) Zero points in the first half - Kentucky 2019 (0-0); Won 21-0 Zero points – #20 Alabama 1995 (31-0) Five or more rushing TDs – #5 Florida State in Miami 2024 (5) Five or more passing TDs - Tenn. Tech 2024 (5) Failed to score a TD - #11 Florida in Jax. 2015 Both Returned a punt & a kickoff for TDs - at Kentucky 2014 Recorded a safety - Florida in Jax. 2023 (Joenel Aguero) Five or more sacks - at #1 Texas 2024 (7) Both Blocked a punt & a field goal - Texas A&M in Shreveport, La. 2009 Both Recovered & Returned Fumbles for TDs - Florida in Jax. 2017 Zero punts – at Vanderbilt 2023 Zero penalties – at Georgia Tech 2021 Zero penalties & Zero turnovers - Northeast Louisiana 1997

IN A GAME A GEORGIA PLAYER...

Rushed 45 or more times - Herschel Walker vs. Florida in Jax. 1981 (47) Rushed 30-44 times - Nick Chubb vs. #22 North Carolina in ATL 2016 (32) Rushed for over 250 yards - Nick Chubb vs. #21 Louisville in Charlotte 2014 (266) Rushed for 200-249 yards - Nick Chubb vs. #22 North Carolina in ATL 2016 (222) Rushed for 150-199 yards - Kendall Milton at Georgia Tech 2023 (156) Had a run of 80 yards or more – D'Andre Swift at #9 Kentucky 2018 (83) Had a run of 50-79 yards - Anthony Evans III vs. Miss. State 2024 (52) Attempted 60 or more passes - Cory Phillips vs. #18 Georgia Tech 2000 (62) Attempted 50-59 passes – Carson Beck at #4 Alabama 2024 (50) Attempted 40-49 passes - Carson Beck vs. Florida in Jax. 2024 (40) Completed 30 or more passes - Carson Beck vs. Miss. State 2024 (36) Completed 25-29 passes - Carson Beck vs. Florida in Jax. 2024 (25) Passed for 400 yards or more -Carson Beck vs. Miss. State 2024 (459) Passed for 350-399 yards - Carson Beck vs. #20 Kentucky 2023 (389) Caught 10 or more passes - Brock Bowers vs. #3 Alabama in ATL (SEC) 2021 (10) Caught for 200 or more yards - Tavarres King vs. #12 Mich. St. in Tampa 2012 (205) Caught for 150-199 yards - Brock Bowers at Auburn 2023 (157) Caught for 100-149 yards - Arian Smith vs. Miss. State 2024 (134) Had 400 yards total offense - Carson Beck vs. Miss. State 2024 (467) Scored four or more TDs - Stetson Bennett vs. #3 TCU in CFP NCG 2023 (4) Scored three TDs - Trevor Etienne at #1 Texas 2024 Rushed for four or more TDs – Washaun Ealey at Kentucky 2010 (5) Rushed for three TDs - Trevor Etienne at #1 Texas 2024 Passed for five or more TDs - Carson Beck vs. Tenn. Tech 2024 (5) Passed for four TDs – Carson Beck vs. #20 Kentucky 2023 Caught three TD passes - Mohamed Massaquoi vs. #18 Georgia Tech 2008 Caught two TD passes - Marcus Rosemy-Jacksaint at #21 Tennessee 2023 Rushed for and received a TD - Dillon Bell at #4 Alabama 2024 Passed for and received a TD – Dillon Bell at #21 Tennessee 2023 Kicked four or more FGs - Jack Podlesny at Missouri 2022 (4) Blocked a PAT – Jalen Carter vs. #11 Kentucky 2021 Blocked a FG - Dan Jackson vs. Auburn 2024 Blocked a FG & a PAT in a game – Ray Drew vs. #15 Georgia Tech 2014 Blocked a punt - Joenel Aguero vs. Florida in Jax. 2023 (Safety) Returned a punt for a TD - Mekhi Mews vs. Ball State 2023 (69) Returned a blocked FG for a TD – Christopher Smith vs. #11 LSU in ATL(SEC) 2022 (96) Returned a blocked punt for a TD – Eric Stokes Jr. at Missouri 2018 (8) Returned a kickoff for a TD - Terry Godwin at South Carolina 2016 (43) Returned a kickoff and a punt for a TD – Isaiah McKenzie at Kentucky 2014 (90,59) Returned an interception for a TD – Kyron Jones vs. UT-Martin 2023 (26) Recovered a fumble for a TD – Tyson Campbell at Georgia Tech 2019 (0) Returned a fumble for a TD – Monty Rice vs. #14 Tennessee 2020 (20) Returned a blocked PAT for two points - Tim Wansley vs. Vanderbilt 2000 (86) Attempted a two-point conv. - C. Beck to Lawson Luckie at #4 Alabama 2024 (1-for-2) and Carson Beck rush (unsuccessful) vs. Alabama 2024

Attempted an onside kick - Rodrigo Blankenship vs. #24 Texas A&M 2019 (failed) Attempted a fake punt – Justin Fields vs. #1 Alabama in ATL(SEC) 2018 (2-yd.rush, failed) Attempted a fake FG - Jake Camarda vs. Baylor in New Orleans 2020 (rush, successful) Scored 10-14 points kicking - Peyton Woodring vs. Florida in Jax. 2024 (10) Scored 15 or more points kicking - Peyton Woodring vs. #20 Kentucky 2023 (15) Kicked a 60-yard FG – Kevin Butler vs. #2 Clemson 1984 (60) Kicked a 50-yard FG – Peyton Woodring vs. Florida in Jax. 2024 (53) Missed or had a PAT kick blocked - Jack Podlesny vs. #3 TCU in CFP NCG 2023 (miss) Threw five interceptions – Quincy Carter at South Carolina 2000 (5) Intercepted two passes - Javon Bullard vs. #3 TCU in CFP NCG 2023 Intercepted three passes - Tra Battle at #5 Auburn 2006 Recovered two fumbles – Roquan Smith vs. #10 Auburn in Atlanta (SEC) 2017 Had three or more sacks - Jalon Walker @ #1 Texas 2024 (3) Had four or more TFLs – Jordan Jenkins vs. Vanderbilt 2015 (5.5) Had a 70-yard punt – Brett Thorson vs. Tennessee 2022 (75) Had a 60-69 yard punt - Brett Thorson vs. Alabama in Atlanta (SEC) 2023 (60)

IN A GAME AN OPPOSING TEAM HAD...

30 or more first downs - Florida in Jax. 2020 (39) 25-29 first downs - Alabama in Atlanta (SEC) 2021 (25) 10 or fewer first downs – Tenn. Tech 2024 (9) **400 or more yards rushing –** Florida in Jax. 2014 (418) **300-399 yards rushing –** #15 Georgia Tech 2014 (399) 250-299 yards rushing – at #13 LSU 2018 (275) 11-50 yards rushing - at #1 Texas 2024 (29) 10 or fewer yards rushing – #3 Clemson in Charlotte 2021 (2) Negative yards rushing – Tennessee 2020 (-1) Two 100-vard rushers – Florida in Jax. 2014 – Taylor (197) & Jones (192) 500 or more yards passing – #11 LSU in Atlanta (SEC) 2022 (502) **400-499 yards passing –** #3 Alabama in Atlanta (SEC) 2021 (421) 350-399 yards passing - at #4 Alabama 2024 (374) 50 or fewer yards passing - Tenn. Tech 2024 (18) Zero yards passing - Cal State Fullerton 1992 Four or more TD rushes - at Missouri 2018 (4) Four or more TD passes – Florida in Jax. 2020 (4) Two 100-yard passers - LSU in ATL (SEC) 2022 - Daniels (208) & Nussmeier (294) Two 100-yard receivers - #4 OhioSt. in ATL (CFP) '22 - Egbuka(112) & Harrison, Jr.(106) 600 or more yards of total offense - at Kentucky 2000 (620) 500-599 yards of total offense - at #4 Alabama 2024 (547) 50 or more points – at #13 Tennessee 2006 (51) 40-49 points - at #4 Alabama 2024 (41) Zero points – Vanderbilt 2022 (55-0) More than 10 fumbles – Cal State Fullerton 1992 (13, lost 5) Recorded a safety - at #4 Alabama 2024 (Intentional Grounding) Five or more sacks - @ #16 Ole Miss 2024 (5) Blocked a punt - at #25 Missouri 2020 (Jake Camarda, punter) Blocked a FG - at Kentucky 2020 (Jack Podlesny, kicker)

IN A GAME AN OPPOSING PLAYER...

Rushed 40 or more times – Carnell Williams of Auburn 2001 (41) Rushed 35-39 times - Marcus Lattimore of South Carolina 2010 (37) Rushed 30-34 times – Najee Harris of Alabama 2020 (31) Rushed for 200 or more yards - Rodney Anderson of Oklahoma 2018 (201) Rushed for 150-199 yards - Najee Harris, at #2 Alabama 2020 (152) Had a run of 80 yards or more - Justin Vincent, #3 LSU in Atlanta 2003 SECCG (87) Had a run of 50-79 yards - Jaylen Wright, at #21 Tennessee 2023 (75) Attempted 60 or more passes - Drew Brees, #19 Purdue in Tampa 1999 (60) Attempted 50-59 passes – Jacob Zeno, UAB 2023 (51) Attempted 45-49 passes – Ian Book, #7 Notre Dame 2019 (47) Completed 40 or more passes – Will Rogers, Mississippi State 2020 (41) Completed 35-39 passes - Bryce Young, #1 Alabama in Indianapolis/2021-22 CFP (35) Passed for 500 or more yards - Jared Lorenzen, at Kentucky 2000 (528) Passed for 400-499 yards - Bryce Young, #3 Alabama in Atlanta 2021 (421) Passed for 350-399 yards - Jalen Milroe, at #4 Alabama 2024 (374) Caught 15 or more passes – Andy Isabella, UMass 2018 (15) Caught 10-14 passes – Eugene Wilson III, at #21 Tennessee 2023 (11) Caught for 200 or more yards - Cedric Tillman, at Tennessee 2021 (200) Caught for 100-199 yards - Ryan Williams, at #4 Alabama 2024 (177) Scored four TDs - James Whalen, Kentucky 1999 (4) Rushed for and received a TD – Rex Burkhead, #23 Nebraska in Orlando, Fla. 2013 Rushed for three or more TDs – Anthony Jennings, UL Lafayette 2016 (3) Returned a punt for a TD – Zavion Thomas, at Mississippi State 2022 (63) Returned a blocked punt for a TD – Minkah Fitzpatrick, #13 Alabama 2015 (1) Recovered a muffed punt for a TD - Nick Washington, #11 Florida in Jacksonville 2015 Returned a kickoff for a TD – Juanyeh Thomas, Georgia Tech 2018 (100) Returned an interception for a TD - Jordan Battle, #3 Alabama in Atlanta (SEC) 2021 (42) Recovered a fumble for a TD – Kivon Bennett, #14 Tennessee 2020 (0) Returned a fumble for a TD – Garris Schwarting, Charleston Southern 2021 (65) Attempted a fake punt - Fraser Masin, #10 Ole Miss 2023 (rush attempt, successful) Attempted a fake FG - Michael McNeely, vs. Florida 2014 (21 yard rush, successful) Attempted an onside kick - Jude Kelley, Georgia Tech 2022 (failed) Attempted a two-point conversion - J. Milroe to G. Bernard, at #4 Alabama 2024 (successful) Scored 10 or more points kicking - Caden Davis, at #16 Ole Miss 2024 (16) Kicked a 50-yard FG - Alex Raynor, at Kentucky 2024 (51 & school rec. 55) Intercepted two passes - Jahdae Barron, at #1 Texas 2024 (2)

2024 Georgia Numerical Roster

Ceorgia Bulldogs

	N 7														
						-			Name Detricts Useter					-	Hometown (Previous School)
	-						Tampa, Fla. (Jesuit HS)		Patrick Hester						Johns Creek, Ga. (Army/Northview HS)
0							San Diego, Calif. (Lincoln HS)	45	Jacob Hardie						Olney, Md. (Our Lady of Good Counsel)
1	Trevor Etienne	RB					Jennings, La. (Florida/Jennings HS)	46	Danny Curran						Marietta, Ga. (Lassiter HS)
1							New Haven, Conn. (IMG Academy)	46	Luke Raab						Brentwood, Tenn. (Brentwood Academy)
2							Dallas, Ga. (Paulding County HS)	47							Watkinsville, Ga. (Nebraska/Oconee County HS)
2							Goshen, Ind. (Northwood HS)	47	Will Taylor						Milton, Ga. (Cambridge HS)
3							Barnesville, Ga. (Lamar County HS)	48	Cooper Johnson						Cumming, Ga. (West Forsyth HS)
3	Nate Frazier						Compton, Calif. (Mater Dei)	49 51	Luke Collins						Birmingham, Ala. (Birmingham Prep)
4	KJ Bolden							51	Will Snellings						Fayetteville, Ga. (Whitewater HS)
4	Oscar Delp						Cumming, Ga. (West Forsyth HS)	51	Malachi Toliver						Cartersville, Ga. (Cartersville HS)
5 5	2						Converse, Texas (Judson HS)	52 52	Christen Miller						Ellenwood, Ga. (Cedar Grove HS)
							Tallahassee, Fla. (Lincoln HS)		Michael Uini						Kempner, Texas (Copperas Cove HS)
6	Daylen Everette Dominic Lovett	DB					, , , , , , , , , , , , , , , , , , ,	53 55	Dylan Fairchild Jamaal Jarrett						Cumming, Ga. (West Forsyth HS)
6 7	Daniel Harris							55	Jared Wilson						Greensboro, N.C. (Grimsley HS) Winston-Salem, N.C. (West Forsyth HS)
7	Lawson Luckie						Miami, Fla. (Gulliver Prep HS) Norcross, Ga. (Norcross HS)	56	Micah Morris						Kingsland, Ga. (Camden County HS)
8	Joenel Aguero							56	Nasir Johnson						Dublin, Ga. (Dublin HS)
8	-						Binghamton, N.Y. (Miami/Binghamton HS)		Monroe Freeling						Isle of Palms, S.C. (Oceanside Collegiate Academy)
9	Justyn Rhett						Las Vegas, Nev. (Bishop Gorman HS)	58	Marques Easley						Peoria, Ill. (Kankakee HS)
10	Jaden Rashada							59	Bo Hughley						Fairburn, Ga. (Langston Hughes HS)
10		-					Nokomis, Fla. (Venice HS)	60	Beau Gardner						San Francisco, Calif. (UCLA/St. Ignatius College Prep)
11							Bradley, Fla. (Lakeland HS)	60	Henry Peagler						Blackshear, Ga. (Pierce County HS)
11							Salisbury, N.C. (Salisbury HS)	61	Nic Reeves					HS	Warner Robins, Ga. (Warner Robins HS)
12							Webster, Texas (Clear Lake HS)	64	Jahzare Jackson		Fr.				San Diego, Calif. (Overtime Elite)
12	Ryan Puglisi						Paxton, Mass. (Avon Old Farms HS)	66							Ringgold, Ga. (Heritage HS)
13		~						67	Clinton Barlow						Charlotte, N.C. (Charlotte Catholic)
13	Mykel Williams						Columbus, Ga. (Hardaway HS)	69	Tate Ratledge						Rome, Ga. (Darlington School)
14	Gunner Stockton						Tiger, Ga. (Rabun County HS)	70	Daniel Calhoun						Marietta, Ga. (Walton HS)
15	Carson Beck						Jacksonville, Fla. (Mandarin HS)	71	Earnest Greene III						Los Angeles, Calif. (St. John Bosco HS)
15	Demello Jones	DB	Fr.	6-1	185	HS	Swainsboro, Ga. (Swainsboro HS)	72	Jamal Meriweather	OL	RFr.	6-7	305	HS	Brunswick, Ga. (Brunswick HS)
16	Maurice Hayes	CB	Fr.	6-0	180	HS	Perry, Ga. (Perry HS)	73	Xavier Truss	OL	RSr.	6-7	320	4VL	West Warwick, R.I. (Bishop Hendricken HS)
16	London Humphreys	WR	So.	6-2	200	TR	Nashville, Tenn. (Vanderbilt/Christ Presbyterian Academy)	74	Drew Bobo	OL	RSo.	6-5	305	1VL	Auburn, Ala. (Auburn HS)
17	Colter Ginn	QB	Fr.	6-3	203	HS	Perry, Ga. (Perry HS)	75	Tate Nelms	OL	Fr.	6-3	283	HS	Woodstock, Ga. (Etowah HS)
17	Dan Jackson	DB	RSr.	. 6-0	195	3VL	Gainesville, Ga. (North Hall HS)	76	Marcus Harrison	OL	Fr.	6-8	330	HS	Buffalo, N.Y. (St. Francis HS)
18	Chris Cole	ILB	Fr.	6-3	235	HS	Salem, Va. (Salem HS)	78	Nazir Stackhouse	DL	Sr.	6-3	320	4VL	Stone Mountain, Ga. (Columbia HS)
18	Sacovie White	WR	Fr.	5-9	180	HS	Cartersville, Ga. (Cass HS)	79	Nyier Daniels	OL	Fr.	6-8	345	HS	Newark, N.J. (Bergen Catholic HS)
19	Justin Williams	ILB	Fr.	6-2	220	HS	Conroe, Texas (Oak Ridge HS)	80	Brandon Moody	WR	Jr.	5-7	165	SQ	Monroe, Ga. (Berry College/Monroe Area HS)
20	Dwight Phillips Jr.	RB	Fr.	5-10	175	HS	Mableton, Ga. (Pebblebrook HS)	81	Jeremy Bell	WR	Fr.	6-0	175	HS	Homerville, Ga. (Clinch County HS)
20	JaCorey Thomas	DB	Jr.	6-0	205	2VL	Orlando, Fla. (Boone HS)	82	Colton Heinrich	TE	Fr.	6-4	235	HS	Coral Springs, Fla. (Cardinal Gibbons HS)
22	Jake Pope	DB	RSo.	.5-11	200	TR	Cumming, Ga. (Alabama/Buford HS)	83	Cole Speer	WR	Jr.	5-11	185	2VL	Calhoun, Ga. (Calhoun HS)
22		RB	RSo.	. 5-10) 220	1VL	Canton, Miss. (Germantown HS)	84	Ben Yurosek						Bakersfield, Calif. (Stanford/Bakersfield Christian)
23	Ondre Evans	DB	Fr.	6-0	195	HS	Franklin, Tenn. (Christ Presbyterian Academy)	86	Dillon Bell	WR	Jr.	6-1	210	2VL	Houston, Texas (The Kinkaid School)
23	Jaden Reddell	ΤE	Fr.	6-4	240	HS	Raymore, Mo. (Raymore-Peculiar HS)	87	Jordan White		Fr.				Carrollton, Ga. (Carrollton HS)
24	Malaki Starks						Jefferson, Ga. (Jefferson HS)	89	Henry Delp						Cumming, Ga. (West Forsyth HS)
25	Collin Gill						8, (18, 19, 19, 19, 19, 19, 19, 19, 19, 19, 19	90	Drew Miller	Р					Mediapolis, Iowa (Mediapolis HS)
26	Collin Drake						Ennis, Texas (Ennis HS)	91	Justin Greene						Dacula, Ga. (Mountain View HS)
							Olivette, Mo. (IMG Academy)		Peyton Woodring						Lafayette, La. (Ascension Episcopal HS)
27	Sam Bush	-				-	Athens, Ga. (Athens Academy)	92 92	Liam Badger Jordan Thomas						Cumming, Ga. (Kennesaw State/West Forsyth HS) Hackensack, N.J. (Don Bosco Prep HS)
27	Chris Peal						Charlotte, N.C. (Providence Day School)	92 92	Brett Thorson						Melbourne, Australia (ProKick Australia)
28							Columbus, Ga. (Brookstone School)	93							Gaffney, S.C. (Gaffney HS)
28 29							Stafford, Va. (Fairfax HS) Blackshear, Ga. (Pierce County HS)	94	Henry Bates						Waycross, Ga. (Ware County HS)
29							Thomasville, Ga. (IMG Academy)	94	Xzavier McLeod					-	Camden, S.C. (South Carolina/Camden HS)
30							Kennesaw, Ga. (IMG Academy)	95	Charlie Ham						Atlanta, Ga. (Duke/Westminster School)
30	Gannon Hearst						Johns Creek, Ga. (Limestone Univ/Greater Atlanta Christian School)	95	Nnamdi Ogboko						Durham, N.C. (South Garner HS)
31	Kyron Jones						Charlotte, N.C. (Charlotte Christian HS)	97	Warren Brinson	DL	Sr.	6-4	310	4VL	Savannah, Ga. (IMG Academy)
31	Wade Penn						Atlanta, Ga. (Westminster HS)	98	Noah Jones	Р	Jr.	6-0	180	SQ	Cairo, Ga. (Cairo HS)
32							Carrollton, Ga. (Carrollton HS)	99	Joseph Jonah-Ajonye	e DL	Fr.	6-4	275	HS	Shenandoah, Texas (Oak Ridge HS)
32	Cash Jones						Brock, Texas (Brock HS)								
33							Port St. Lucie, Fla. (The Benjamin School)					P	roni	incia	ations
33	-						Atlanta, Ga. (Mays HS)	Jo	enel AgueroJ	oe-ne	ll uh-	gwai	e-roh	R	oderick Robinson IIRod-er-rick
35	Jacob Fleming	DB	RSo.	.5-11	190	SQ	Atlanta, Ga. (Westminster School)		seph Jonah-Ajonye J						Denton ShamburgerSham-burger
35	Kavon Townsend	WR	Jr.	6-1	215	TR	Conroe, Texas (El Camino College/Oak Ridge HS)		oy Bowles						am ShurtleffShirt-luff
37							Long Island, N.Y. (Charleston/Monacan HS)		naz Chambliss evor Etienne						Jazir Stackhousenah-ZEER Jalaki StarksMAL-uh-KAI
37	Henry Waller	DB	RSo.	.5-11	170	TR	Evans, Ga. (Westminster Schools of Augusta)	Da	aylen Everette			. Day	-lynr	J	acorey ThomasJuh-corey
38	Brandon Mathis	RB	RSo.	. 6-0	215	TR	Fayetteville, Ga. (West Georgia/Starrs Mill HS)		errell Foster						Aichael Uini
39	Parker Jones	DB	RSo.	.5-11	190	SQ	Albany, Ga. (Deerfield-Windsor School)		olton Heinrich o Hughley						alon WalkerJAY-lun Iykel Williamsmy-KELL
39							Tyrone, Ga. (Sandy Creek HS)	Ту	rion Ingram-Dawkin	s	1	ſY-re	e-ahr	i D	Damon Wilson IIDay-muhn
41	David Lalaian						Monroe, Ga. (Monroe Area HS)		maal Jarrett						Raylen Wilson
41	Denton Shamburger	DB	RSo.	. 6-0	200	SQ	Atlanta, Ga. (Westminster School)		yron Jones avid Lalaian						en Yurosek YOU-rah-sek
43							Buford, Ga. (North Gwinnett HS)		nael Mondon Jr						
43	Ali Hall						Jacksonville, Fla. (GMC/Westside HS)	Sa	ım M'Pemba		EN	1-pen	n-buh	ı	
44	Jordan Hall	DL	So.	6-4	320	1VL	Jacksonville, Fla. (Westside HS)		namdi Ogboko yan Puglisi						
									ayah Reeves						

2024 Georgia Alphabetical Roster

				_ 1								_	
	Name			-	Hometown (Previous School)	<u>No.</u> 7	Name Lawson Luckie					-	Hometown (Previous School)
8 3	Joenel Aguero CJ Allen				Lynn, Mass. (St. John's Prep) Barnesville, Ga. (Lamar County HS)	38	Brandon Mathis						Norcross, Ga. (Norcross HS) Fayetteville, Ga. (West Georgia/Starrs Mill HS)
92	Liam Badger				Cumming, Ga. (Kennesaw State/West Forsyth HS)		Xzavier McLeod						Camden, S.C. (South Carolina/Camden HS)
67	Clinton Barlow	DL RFr. 6-5	321	HS	Charlotte, N.C. (Charlotte Catholic)	72	Jamal Meriweather	OL	RFr.	6-7	305	HS	Brunswick, Ga. (Brunswick HS)
94	Henry Bates			-	Waycross, Ga. (Ware County HS)	52	Christen Miller						Ellenwood, Ga. (Cedar Grove HS)
15	Carson Beck	-			Jacksonville, Fla. (Mandarin HS)	90	Drew Miller	Р					Mediapolis, Iowa (Mediapolis HS)
86 81	Dillon Bell Jeremy Bell				Houston, Texas (The Kinkaid School) Homerville, Ga. (Clinch County HS)	2 80	Brandon Moody						Dallas, Ga. (Paulding County HS) Monroe, Ga. (Berry College/Monroe Area HS)
29	Luke Bennett				Blackshear, Ga. (Pierce County HS)	56	Micah Morris						Kingsland, Ga. (Camden County HS)
28	Walter Blanchard				Columbus, Ga. (Brookstone School)	26							Olivette, Mo. (IMG Academy)
74	Drew Bobo	OL RSo. 6-5	305	1VL	Auburn, Ala. (Auburn HS)	75	Tate Nelms	OL	Fr.	6-3	283	HS	Woodstock, Ga. (Etowah HS)
4	KJ Bolden				Buford, Ga. (Buford HS)	95	Nnamdi Ogboko						Durham, N.C. (South Garner HS)
33	-				Port St. Lucie, Fla. (The Benjamin School)		Henry Peagler		RFr.				Blackshear, Ga. (Pierce County HS)
0 43	Troy Bowles Marek Briley				Tampa, Fla. (Jesuit HS) Buford, Ga. (North Gwinnett HS)	27 31	Chris Peal Wade Penn		RFr. Fr			_	Charlotte, N.C. (Providence Day School) Atlanta, Ga. (Westminster HS)
97	Warren Brinson				Savannah, Ga. (IMG Academy)	20	Dwight Phillips Jr.						Mableton, Ga. (Pebblebrook HS)
27	Sam Bush				Athens, Ga. (Athens Academy)	22	Jake Pope		RSo.				Cumming, Ga. (Alabama/Buford HS)
70	Daniel Calhoun	OL Fr. 6-6	325	HS	Marietta, Ga. (Walton HS)	12	Ryan Puglisi	QB	Fr.	6-3	210	HS	Paxton, Mass. (Avon Old Farms HS)
32					Carrollton, Ga. (Carrollton HS)	46	Luke Raab		Fr.				Brentwood, Tenn. (Brentwood Academy)
18 49	Chris Cole Luke Collins				Salem, Va. (Salem HS) Birmingham, Ala. (Birmingham Prep)	10 69	Jaden Rashada Tate Ratledge						Pittsburg, Calif. (Arizona State/Pittsburg HS) Rome, Ga. (Darlington School)
46	Danny Curran				Marietta, Ga. (Lassiter HS)	23	Jaden Reddell						Raymore, Mo. (Raymore-Peculiar HS)
79	Nyier Daniels				Newark, N.J. (Bergen Catholic HS)	37	Izayah Reeves						Long Island, N.Y. (Charleston/Monacan HS)
89	Henry Delp	TE Fr. 6-2	205	HS	Cumming, Ga. (West Forsyth HS)	61	Nic Reeves	OL	Fr.	6-4	295	HS	Warner Robins, Ga. (Warner Robins HS)
4	Oscar Delp				Cumming, Ga. (West Forsyth HS)	9	Justyn Rhett						Las Vegas, Nev. (Bishop Gorman HS)
26	Collin Drake				Ennis, Texas (Ennis HS)	22							Canton, Miss. (Germantown HS)
58 1	Marques Easley Trevor Etienne				Peoria, Ill. (Kankakee HS) Jennings, La. (Florida/Jennings HS)	1 0	Ellis Robinson IV Roderick Robinson II						New Haven, Conn. (IMG Academy) San Diego, Calif. (Lincoln HS)
5					Converse, Texas (Judson HS)	41							Atlanta, Ga. (Westminster School)
23	Ondre Evans				Franklin, Tenn. (Christ Presbyterian Academy)		-						Watkinsville, Ga. (Nebraska/Oconee County HS)
6	Daylen Everette	DB Jr. 6-1	190	2VL	Norfolk, Va. (IMG Academy)	11	Arian Smith	WR	Sr.	6-0	185	4VL	Bradley, Fla. (Lakeland HS)
53	Dylan Fairchild				Cumming, Ga. (West Forsyth HS)	51	Will Snellings						Fayetteville, Ga. (Whitewater HS)
35 30	Jacob Fleming Terrell Foster				Atlanta, Ga. (Westminster School)	83 78	Cole Speer Nazir Stackhouse						Calhoun, Ga. (Calhoun HS) Stone Mountain, Ga. (Calumbia HS)
3	Nate Frazier				Kennesaw, Ga. (IMG Academy) Compton, Calif. (Mater Dei)	24	Malaki Starks						Stone Mountain, Ga. (Columbia HS) Jefferson, Ga. (Jefferson HS)
57	Monroe Freeling				Isle of Palms, S.C. (Oceanside Collegiate Academy)	14	Gunner Stockton						Tiger, Ga. (Rabun County HS)
60	Beau Gardner	SN Gr. 6-5	250	TR	San Francisco, Calif. (UCLA/St. Ignatius College Prep)	47	Will Taylor	WR	RFr.	6-2	195	SQ	Milton, Ga. (Cambridge HS)
25	Collin Gill				Fort Washington, Md. (Oregon/St. John's College HS)		JaCorey Thomas						Orlando, Fla. (Boone HS)
17	Colter Ginn				Perry, Ga. (Perry HS)	92 20	Jordan Thomas						Hackensack, N.J. (Don Bosco Prep HS)
71 91	Earnest Greene III Justin Greene				Los Angeles, Calif. (St. John Bosco HS) Dacula, Ga. (Mountain View HS)	39 92	Miles Thornton Brett Thorson	WK P					Tyrone, Ga. (Sandy Creek HS) Melbourne, Australia (ProKick Australia)
43	Ali Hall				Jacksonville, Fla. (GMC/Westside HS)	51	Malachi Toliver						Cartersville, Ga. (Cartersville HS)
44	Jordan Hall				Jacksonville, Fla. (Westside HS)	35	Kavon Townsend						Conroe, Texas (El Camino College/Oak Ridge HS)
95	Charlie Ham	PK Gr. 6-2	200	TR	Atlanta, Ga. (Duke/Westminster School)	73	Xavier Truss	OL	RSr.	6-7	320	4VL	West Warwick, R.I. (Bishop Hendricken HS)
45	Jacob Hardie				Olney, Md. (Our Lady of Good Counsel)	2	Nitro Tuggle						Goshen, Ind. (Northwood HS)
7 29	Daniel Harris Gabe Harris, Jr.				Miami, Fla. (Gulliver Prep HS) Thomasville, Ga. (IMG Academy)		Michael Uini						Kempner, Texas (Copperas Cove HS)
76	Marcus Harrison				Buffalo, N.Y. (St. Francis HS)	11 37	Jalon Walker Henry Waller						Salisbury, N.C. (Salisbury HS) Evans, Ga. (Westminster Schools of Augusta)
16	Maurice Hayes	CB Fr. 6-0	180	HS	Perry, Ga. (Perry HS)	66							Ringgold, Ga. (Heritage HS)
30	Gannon Hearst				Johns Creek, Ga. (Limestone Univ/Greater Atlanta Christian School)	87	Jordan White						Carrollton, Ga. (Carrollton HS)
82	Colton Heinrich					18	Sacovie White						Cartersville, Ga. (Cass HS)
44 59	Patrick Hester Bo Hughley				Johns Creek, Ga. (Army/Northview HS) Fairburn, Ga. (Langston Hughes HS)	19	Justin Williams						Conroe, Texas (Oak Ridge HS)
12	Julian Humphrey				Webster, Texas (Clear Lake HS)	13 10	Mykel Williams Damon Wilson II						Columbus, Ga. (Hardaway HS)
16		WR So. 6-2	200	TR	Nashville, Tenn. (Vanderbilt/Christ Presbyterian Academy)	55	Jared Wilson						Nokomis, Fla. (Venice HS) Winston-Salem, N.C. (West Forsyth HS)
93	Tyrion Ingram-Dawkins	DL RJr. 6-5	280	3VL	Gaffney, S.C. (Gaffney HS)	5	Raylen Wilson						Tallahassee, Fla. (Lincoln HS)
17	Dan Jackson				Gainesville, Ga. (North Hall HS)	91	Peyton Woodring						Lafayette, La. (Ascension Episcopal HS)
64 13	Jahzare Jackson				San Diego, Calif. (Overtime Elite) Las Vegas, Nev. (USC/Desert Pines HS)	84	Ben Yurosek	TE	Gr.	6-4	245	TR	Bakersfield, Calif. (Stanford/Bakersfield Christian)
55	Jamaal Jarrett				Greensboro, N.C. (Grimsley HS)	8	Colbie Young	WR	Sr.	6-3	215	TR	Binghamton, N.Y. (Miami/Binghamton HS)
48	Cooper Johnson				Cumming, Ga. (West Forsyth HS)					D			
56	Nasir Johnson	DL Fr. 6-6	340	HS	Dublin, Ga. (Dublin HS)					Pr	onu	ncia	tions
33					Atlanta, Ga. (Mays HS)		enel AgueroJ						Inamdi OgbokoNamuh-dee Oboko
99 32					Shenandoah, Texas (Oak Ridge HS)	Tr	seph Jonah-Ajonye J oy Bowles			E	lowls	Lz	yan Puglisipug-GLEECE-ee zayah ReevesEYE-zay-uh
32 15	Cash Jones Demello Jones				Brock, Texas (Brock HS) Swainsboro, Ga. (Swainsboro HS)		naz Chambliss					R	oderick Robinson IIRod-er-rick
28	Kris Jones				Stafford, Va. (Fairfax HS)		evor Etienne aylen Everette					S	enton ShamburgerSham-burger am ShurtleffShirt-luff
31	Kyron Jones				Charlotte, N.C. (Charlotte Christian HS)	Te	rrell Foster			tuh-F	RÉLL	N	azir Stackhousenah-ZEER
98	Noah Jones				Cairo, Ga. (Cairo HS)		olton Heinrich o Hughley						Ialaki StarksMAL-uh-KAI acorey ThomasJuh-corey
39	Parker Jones				Albany, Ga. (Deerfield-Windsor School)	Ту	rion Ingram-Dawkin maal Jarrett	s	1	[Y-re	e-ahn	N	fichael Uini YUNE-ee alon WalkerJAY-lun
41 6	David Lalaian Dominic Lovett				Monroe, Ga. (Monroe Area HS) Belleville, Ill. (Missouri/East St. Louis HS)	Ky	ron Jones			K	yrun	N	Iykel Williamsmy-KELL
0	Lonnie Loveu	,, ix oi. J=10	, 107	IVL	Denevine, in. (missoul/East St. Louis HS)		avid Lalaian nael Mondon Jr						aylen Wilson II Day-muhn aylen Wilson Ray-lynn
							m M'Pemba						en Yurosek

2024 GEORGIA FOOTBALL STATS

R	ECO	RD: 7-2 (HOME:	3-0; RO	AD:	2-2; N	EUTRA	L: 2-0) • SE	С: 5-2 (номе:	2-0; ROAD: 2-2;	NEUTRAL: 1-0)
Date	Rank	Opponent	TV	W-L	Score	Attend.	Top Rusher	Top Passer	Top Receiver	Top Tackler
8/31	1/1	& vs. 14/14 Clemson	ABC	W	34-3	78,827	Frazier (11-83)	Beck (23-33-278)	Smith (5-56)	Walker (6)
9/7	1/1	Tennessee Tech	SECN+	W	48-3	93,033	Etienne (5-78)	Beck (18-25-242)	Smith (4-73)	Allen (5)
9/14	1/1	* at Kentucky	ABC	W	13-12	61,663	Etienne (19-79)	Beck (15-24-160)	Lovett (6-89)	Everette (8)
9/28	2/1	* at 4/4 Alabama	ABC	L	34-41	100,077	Etienne (12-55)	Beck (27-50-439)	Smith (6-132)	D. Jackson (10)
10/5	5/5	* Auburn	ABC	W	31-13	93,033	Etienne (16-88)	Beck (23-29-240)	Etienne (6-36)	D. Jackson (7)
10/12	5/4	* Mississippi State	SECN	W	41-31	93,033	Evans (1-52)	Beck (36-48-459)	Etienne (6-35)	Starks (7)
10/19	5/4	* at 1/1 Texas	ABC	W	30-15	105,215	Etienne (19-87)	Beck (23-41-175)	Smith (6-32)	Everette/Walker (7)
11/2	2/2	* vs. Florida	ABC	W	34-20	76,307	Frazier (19-82)	Beck (25-40-309)	Lovett (7-52)	Allen (8)
11/9	3/2/2	* at 16/16/12 Ole Miss	ABC	L	10-28	68,126	Frazier (12-27)	Beck (20-31-186)	Lovett (4-41)	Allen (8)
11/16	11/10	* 6/4 Tennessee			TBD					
11/23		Massachusetts	SECN		12:45					
11/29		Ga. Tech	ABC		7:30					
		If two rankings listed	AP/LISA TO	day: If t	hree CEP	ADUISA TO	day A vs Clemson /	Aflac Kickoff Game at Merce	des Benz Stadium in Atlant	ta

If two rankings listed AP/USA Today; If three, CFP/AP/USA Today 👌 vs. Clemson Aflac Kickoff Game at Mercedes Benz Stadium in Atlanta * - SEC Games 👌 vs. Florida at EverBank Stadium in Jacksonville, Fla.

TEAM STA				GA		OPP
Scoring						166
Points per game Points Off Turnov	 /orc					18.4 37
First Downs						152
Rushing						53
Passing				115		78
Penalty				12		21
Rushing Yardag						998
Yards gained rus Yards lost rushing						1271 273
Rushing attempts						273
Average per rush				4.2		3.3
Average per gam	e			124.1		110.9
TDs Rushing				16		7
Passing Yardag	е					1760
Comp-Att-Int Average per pass						155-269-6 6.5
Average per catc	h					11.4
Average per gam	e					195.6
TDs Passing				17		9
Total offense						2758
Total plays						567
Average per play Average per gam						4.9 306.4
Kick returns: #-1	Varde					15-262
Kick return avera						17.5
Punt returns: #-						58
Punt return avera						-1.6
Int returns: #-Ya						12-139
Int return average						11.6
Fumbles-Lost						11-6
Penalties-Yards						51-382
Average per gam						42.4
Punts-Yards Average per punt						47-2050 43.6
Net punt average						38.5
Kickoffs-Yards.						41-2532
Average per kick				63.4		61.8
Net kičk average						39.5
Time of possess	sion / gar	ne		30:53		29:07
3rd-down conve	rsion		44	/114 (39%)	34	/119 (29%)
4rd-down conve	rsion		1	2/16 (75%)	1	0/20 (50%)
Sacks by-Yards						15-107
Misc Yards						0
Touchdowns sc						16
Field goals - atte						17-18
On-Side kicks						0-1
Red-zone score						21-24) 88%
Red-zone touchd					· ·	1-24) 46%
PAT-attempts 2-point conversio			(30	1-30) 100%	(13	3-13) 100%
Attendance						(2-3) 67% 335081
Games / Avg per						4/83770
Neutral site game						2/77567
	45-					
SCORING	1ST	2ND	3RD	4 TH	OT	TOTAL

CALIFICATION AND A DESTINATION OF AN

SCORING	1ST	2ND	3RD	4TH	ОТ	TOTAL
Georgia	48	69	77	81	0	275
Opponents	40	38	51	37	0	166
POSSESSI	ON 1	ST	2ND	3RD	4тн	TOTAL
Georgia		7:26	7:57	7:24	7:47	30:53
Opponents		7:34	7:02	7:36	7:13	29:07

RUSHING GP-GS	ATT	GAIN	LOSS	NET	AVG	TD	LONG	AVG/G
Trevor Etienne8-8	95	489	12	477	5.0	7	45 TTU	59.6
Nate Frazier8-0	72	342	9	333	4.6	3	40 CU	41.6
Dillon Bell	7	104	0	104	14.9	1	33 UF	11.6
Branson Robinson6-1	25	76	3	73	2.9	3	13 TTU	12.2
Anthony Evans III7-0	1	52	0	52	52.0	0	52 MSU	7.4
Carson Beck9-9	38	146	107	39	1.0	0	13 CU	4.3
Chauncey Bowens2-0	6	22	2	20	3.3	0	8 TTU	10.0
Cash Jones9-0	8	24	9	15	1.9	1	15 CU	1.7
Arian Smith	3	11	0	11	3.7	0	7 CU	1.2
Dwight Phillips Jr2-0	1	4	0	4	4.0	1	4 UF	2.0
Gunner Stockton2-0	3	9	7	2	0.7	0	8 TTU	1.0
Team9-0	10	0	13	-13	-1.3	0	0	-1.4
Total9	269	1279	162	1117	4.2	16	52 MSU	124.1
Opponents9	298	1271	273	998	3.3	7	38 AU	110.9

PASSING	GP-GS	EFFIC	CMP/ATT/INT	РСТ	YDS	TD	LONG	AVG/G
Carson Beck	9-9	140.5	210-321-12	65.4	2488	17	67 UA	276.4
Gunner Stockton	2-0	146.3	10-12-0	83.3	90	0	21 TTU	45.0
Total	9	140.7	220-333-12	66.1	2578	17	67 UA	286.4
Opponents	9	119.2	155-269-6	57.6	1760	9	75 UA	195.6

RECEIVING	GP-GS	NO.	YDS	AVG	TD	LONG	AVG/G
Dominic Lovett	9-4	42	430	10.2	3	33 UK	47.8
Arian Smith		34	535	15.7	3	55 MSU	59.4
Dillon Bell		33	393	11.9	4	67 UA	43.7
Trevor Etienne		23	140	6.1	0	14 MSU	17.5
Lawson Luckie	9-5	15	213	14.2	3	37 TTU	23.7
Cash Jones		13	154	11.8	1	30 UA	17.1
Colbie Young		11	149	13.5	2	34 UA	29.8
Oscar Delp		9	119	13.2	0	43 TEX	13.2
Anthony Evans III	7-0	9	88	9.8	0	21 UA	12.6
London Humphreys	8-1	8	151	18.9	1	40 CU	18.9
Branson Robinson	6-1	6	33	5.5	0	14 TTU	5.5
Nate Frazier		5	26	5.2	0	24 CU	3.3
Ben Yurosek		4	75	18.8	0	31 UF	8.3
Sacovie White		2	22	11.0	0	21 TTU	11.0
Cole Speer	9-0	2	17	8.5	0	14 MSU	1.9
Michael Jackson III		1	10	10.0	0	10 TTU	5.0
Dwight Phillips Jr	2-0	1	9	9.0	0	9 TTU	4.5
Nitro Tuggle	3-0	1	9	9.0	0	9 TTU	3.0
Jaden Reddell	2-0	1	5	5.0	0	5 TTU	2.5
Total		220	2578	11.7	17	67 UA	286.4
Opponents	9	155	1760	11.4	9	75 UA	195.6

TOTAL OFFENSE	GP-GS	PLAYS	RUSH	PASS	TOTAL	AVG/P	AVG/G
Carson Beck	9-9	359	39	2488	2527	7.0	280.8
Trevor Etienne	8-8	95	477	0	477	5.0	59.6
Nate Frazier	8-0	72	333	0	333	4.6	41.6
Dillon Bell	9-9	7	104	0	104	14.9	11.6
Gunner Stockton	2-0	15	2	90	92	6.1	46.0
Branson Robinson	6-1	25	73	0	73	2.9	12.2
Anthony Evans III	7-0	1	52	0	52	52.0	7.4
Chauncey Bowens	2-0	6	20	0	20	3.3	10.0
Cash Jones	9-0	8	15	0	15	1.9	1.7
Arian Smith	9-5	3	11	0	11	3.7	1.2
Dwight Phillips Jr	2-0	1	4	0	4	4.0	2.0
Team		9	-13	0	-13	-1.3	-1.4
Total	9	602	1117	2578	3695	6.1	410.6
Opponents	9	567	998	1760	2758	4.9	306.4

2024 GEORGIA FOOTBALL STATS

PUNT RETURNS	NO.	YDS	AVG	TD	LONG
Anthony Evans III	14	118	8.4	0	46 TTU
Malaki Starks	3	21	7.0	0	11 UF
Total	17	139	8.2	0	46 TTU
Opponents	5	-8	-1.6	0	2 OM
INTERCEPTIONS	NO.	YDS	AVG	TD	LONG
Dan Jackson	2	13	6.5	0	13 OM
CJ Allen	1	8	8.0	0	8 UF
KJ Bolden	1	0	0.0	0	0 MSU
Davlen Everette	1	0	0.0	0	0 TEX
Malaki Starks	1	0	0.0	0	0 CU
Total		21	3.5	0	13 OM
Opponents	12	139	11.6	0	36 TEX
KICK RETURNS	NO.	YDS	AVG	TD	LONG

KICK NEIGNAS AU	103	AVG		LONG
Anthony Evans III6	105	17.5	0	28 UA
Chaz Chambliss1	4	4.0		4 UF
Cash Jones1	5	5.0	0	5 OM
Total8	114	14.3	0	28 UA
Opponents15	262	17.5	0	29 AU

FUMBLE RETURNS NO.	YDS	AVG	TD	LONG
Jalon Walker2	0	0.0	0	0 TEX/UF
Damon Wilson II2	0	0.0	0	0 UK/TEX
Dan Jackson1	0	0.0	0	0 TTU
Daylen Everette 1	0	0.0	0	0 TEX
Total6	0	0.0	0	0
Opponents3	0	0.0	0	0

ALL PURPOSE	GD	RUSH		DET	TOT	AVG/G
		-			617	77.1
Trevor Etienne		477 11	140 535	0	546	
Arian Smith Dillon Bell.		104		0	546 497	60.7 55.2
Dilion Bell Dominic Lovett		104	393 430	0		55.2 47.8
		52	430	•	430	47.8 51.9
Anthony Evans III				223	363	
Nate Frazier		333	26	0	359	44.9
Lawson Luckie		0	213	•	213	23.7
Cash Jones		15	154	5	174	19.3
London Humphreys		0	151	0	151	18.9
Colbie Young	5	0	149	0	149	29.8
Oscar Delp	9	0	119	0	119	13.2
Branson Robinson		73	33	0	106	17.7
Ben Yurosek		0	75	0	75	8.3
Carson Beck		39	0	0	39	4.3
Sacovie White		0	22	0	22	11.0
Malaki Starks		0	0	21	21	2.3
Chauncey Bowens	2	20	0	0	20	10.0
Cole Speer		0	17	0	17	1.9
Dan Jackson	9	0	0	13	13	1.4
Dwight Phillips Jr Michael Jackson III	2	4	9	0	13	6.5
Michael Jackson III	2	0	10	0	10	5.0
Nitro Tuggle	3	0	9	0	9	3.0
CJ Allen		0	0	8	8	0.9
Jaden Reddell		0	5	0	5	2.5
Chaz Chambliss		0	0	4	4	0.4
Gunner Stockton		2	0	0	2	1.0
Team	9	-13	0	0	-13	-1.4
Total Opponents		1117 998	2578 1760	274 393	3969 3151	441.0 350.1
opponenta	9	990	1700	393	0101	550.1

PUNTING NO.	YDS	AVG	LON	I G 1	rb f	C 12	05	0+	BLK
Brett Thorson31	1445	46.6	58 Uł	(/TEX	4 1	1 1	7	11	0
Total			58 Uł 65 O					11 11	0 0
KICKOFFS NO.	YDS	AVG	тв	OB	RE1	'N	NE	r١	/DLN
KICKOFFS NO. Peyton Woodring53 Charlie Ham			TB 30 1	OB 1 0	REI	'N	NE	<u>ן</u> ז	/DLN

DEFENSE	GP-GS	SOLO	AST	тот	TFL- YDS	SACK- YDS	INT	PBU	QBP
Malaki Starks	9-9	31	18	49	4-12		1-0	1	3
CJ Allen		30	19	49	2-4		1-8	1	10
Dan Jackson		34	.0	43	1.5-1		2-13	3	
Jalon Walker		22	18	40	6.5-41	4.5-36		ĩ	25
Daylen Everette		29	6	35	2-18	1-15	1-0	1	_1
Raylen Wilson	9-0	17	18	35	4-41	1.5-29		1	7
KJ Bolden	9-1	25	.0	34	1-8	1-8	1-0	1	2
Chaz Chambliss	9-6	14	13	27	5.5-22	3.5-20			7
Joenel Aguero		15	7	22	1.5-5	0.0 20			4
Nazir Stackhouse	9-8	5	15	20	1-2				5
Christen Miller		6	12	18	3.5-12	1.5-10			12
Smael Mondon Jr.		õ	12	18	0.5-0			2	5
Damon Wilson II		7	9	16	3.5-16	1-11	•	-	19
Tyrion Ingram-Dawkins		11	4	15	8-28	3-18	•	1	18
Chris Cole		8	3	11	2-4	0.10	•	1	10
Daniel Harris		7	4	11	0.5-1			1	
Mykel Williams		. 6	4	10	5.5-19	2-10		1	12
Julian Humphrey		8	1	.0	0.0 .0			4	
Warren Brinson		õ	3	9	1.5-1				8
Gabe Harris Jr.		4	5	9	1.5-9	1-8	•		9
Xzavier McLeod		3	3	õ	0.5-1			2	•
Kyron Jones		3	2	5	0.0 1		•	-	
Jordan Thomas		3	-	3	1-8	1-8	•		2
Jamaal Jarrett		2	1	3	10	10	•		3
JaCorey Thomas		2	1	3	·		•	2	1
Quintavius Johnson		2		2	•			-	
Justyn Rhett		2	·	2	•				
Justin Williams		2	•	2	1-1		•		
Terrell Foster		-	2	2			•		
Ellis Robinson IV			2	2			•		
Demello Jones		1	-	1		•	•		
Joseph Jonah-Ajonye		'	1	1		•	•		2
Chris Peal			1	1					
Totals		311	202	513	58-254	21-173	6-21	23	155

QB pressures compiled from coaches' film

CAUSED FUMBLES (6): Everette (2); Harris (1); R. Wilson (1); M. Williams (1); D. Wilson (1). FUMBLE RECOVERIES (6): J. Walker (2); D. Wilson (2); Everette (1); D. Jackson (1). BLOCKED KICKS (1): D. Jackson (1 FG vs. AU).

					PATS				
SCORING	TD	FGS	KICK	RUSH	RCV	PASS	DXP	SAF	PTS
Peyton Woodring		15-16	30-30	-	-	-	-	-	75
Trevor Etienne	7	-	-	-	-	-	-	-	42
Dillon Bell	5	-	-	-	-	-	-	-	30
Nate Frazier		-	-	-	-	-	-	-	18
Dominic Lovett		-	-	-	-	-	-	-	18
Lawson Luckie		-	-	-	1	-	-	-	20
Branson Robinson	3	-	-	-	-	-	-	-	18
Arian Smith	3	-	-	-	-	-	-	-	18
Cash Jones		-	-	-	-	-	-	-	12
Colbie Young	2	-	-	-	-	-	-	-	12
London Humphreys	1	-	-	-	-	-	-	-	6
Dwight Phillips Jr.	1	-	-	-	-	-	-	-	6
Total	33	15-16	30-30	0	1	1	0	0	275
Opponents	16	17-18	13-13	0	2	2	0	1	166

CONSECUTIVE PAT KICKS MADE: Georgia, 100 (Woodring 100); Opponents, 73.

FIELD GOALS FGM-FGA	РСТ	01-19	20-29	30-39	40-49	50-99	LG	BLK
Peyton Woodring 15-16	93.8	0-0	3-3	6-6	4-4	2-3	55 CU	0
Total 15-16	93.8	0-0	3-3	6-6	4-4	2-3	55 CU	0
Opponents17-18	94.4	0-0	6-6	4-4	3-3	4-5	55 UK	1



2024 GEORGIA FOOTBALL STATS GAME-BY-GAME INDIVIDUAL OFFENSIVE STATISTICS

RUSHING	NO-YDS/TD	CU	TTU	UK	UA	AU	MSU	TEX	UF	ОМ	TENN	UMASS	GT
Trevor Etienne	95-477/7	DNP	5-78/0	19-79/0	12-55/1	16-88/2	11-35/1	19-87/3	7-31/0	6-24/0			
Nate Frazier Dillon Bell	72-333/3 7-104/1	11-83/1 1-27/0	6-28/0	3-2/0	DNP 2-9/1	7-38/0 1-18/0	10-43/0	4-10/0 1-5/0	19-82/1 1-33/0	12-47/1 1-12/0			
Branson Robinson	25-73/3	7-12/0	3-22/1	2-5/1	2-8/0	8-14/0	3-12/1	DNP	DNP	DNP			
Anthony Evans III	1-52/0	-	-	-	-	-	1-52/0	-	DNP	DNP			
Carson Beck	38-39/0	3-19/0	3-18/0	5-18/0	8-9/0	315/0	1-8/0	4-8/0	36/0	820/0			
Chauncey Bowens	6-20/0	3-6/0	3-14/0	DNP	DNP	DNP	DNP	DNP	DNP	DNP			
Cash Jones Arian Smith	8-15/1 3-11/0	1-15/1 1-7/0	1-4/0	-	21/0	-	-	-	- 1-4/0	43/0 1-0/0			
Dwight Phillips Jr.	1-4/1	DNP	_	DNP	DNP	DNP	DNP	DNP	1-4/1	DNP			
Gunner Stockton	3-2/0	-	3-2/0	DNP	DNP	DNP	DNP	DNP	DNP	DNP			
RECEIVING	NO-YDS/TD	CU	TTU	UK	UA	AU	MSU	TEX	UF	ОМ	TENN	UMASS	GT
Oominic Lovett	42-430/3	3-33/0	3-33/1	6-89/0	6-59/0	4-38/1	5-50/0	4-35/0	7-52/1	4-41/0			
Arian Smith	34-535/3	5-56/0	4-73/1	2-13/0	6-132/1	1-4/0	5-134/1	6-32/0	2-59/0	3-32/0			
Dillon Bell	33-393/4	4-32/0	4-46/1	1-20/0	5-100/1	4-18/1	5-82/1	3-12/0	4-50/0	3-33/0			
Frevor Etienne	23-140/0	DNP	2-14/0	1-11/0	2-11/0	6-36/0	6-35/0	3-23/0	-	3-10/0			
awson Luckie	15-213/3	2-37/0	2-43/1	-	2-22/1	1-33/0	3-9/1	2-18/0	1-21/0	2-30/0			
Cash Jones	13-154/1	2-14/0	-	-	1-30/0	1-17/0	2-21/0	1-2/0	3-37/1	3-33/0			
Colbie Young	11-149/2	2-15/1	1-6/1	2-20/0	3-57/0	3-51/0	DNP	DNP	DNP	DNP			
Dscar Delp Anthony Evans III	9-119/0 9-88/0	-	1-13/0 1-11/0	2-12/0	- 2-28/0	-	2-28/0 4-41/0	2-45/0 2-8/0	2-21/0 DNP	- DNP			
ondon Humphreys	9-88/0 8-151/1	- 2-63/1	1-11/0	-	2-28/0 DNP	- 2-40/0	4-41/0 2-25/0	2-8/0	2-23/0				
Branson Robinson	6-33/0	2-03/1	- 2-21/0	-		1-3/0	1-5/0	DNP	2-23/0 DNP	DNP			
late Frazier	5-26/0	1-24/0	- 2-21/0	- 15/0	DNP			-	2-7/0	1-0/0			
Ben Yurosek	4-75/0	-	_	-	-	_	1-29/0	-	2-39/0	1-7/0			
acovie White	2-22/0	DNP	2-22/0	DNP	DNP	DNP	DNP	DNP	-	DNP			
Cole Speer	2-17/0	-	2-17/0	-	-	-	-	-	-	-			
lichael Jackson III	1-10/0	DNP	1-10/0	DNP	DNP	DNP	DNP	DNP	DNP	-			
Dwight Phillips Jr.	1-9/0	DNP	1-9/0	DNP	DNP	DNP	DNP	DNP	-	DNP			
Nitro Tuggle	1-9/0	DNP	1-9/0	DNP	DNP	DNP	-	-	DNP	DNP			
Jaden Reddell	1-5/0	-	1-5/0	DNP	DNP	DNP	DNP	DNP	DNP	DNP			
UNT RETURNS	NO-YDS	CU	TTU	UK	UA	AU	MSU	TEX	UF	ОМ	TENN	UMASS	GT
Anthony Evans III	14-118	3-23	5-62	-	2-1	1-5	1-6	2-21	DNP	DNP			
lalaki Starks	3-21	-	-	-	-	-	-	-	3-21	-			
ICK RETURNS	NO-YDS	CU	TTU	UK	UA	AU	MSU	TEX	UF	ОМ	TENN	UMASS	GT
nthony Evans III	6-105	-	-	-	3-69	2-25	-	1-11	DNP	DNP			
ash Jones	1-5	-	-	-	-	-	-	-	-	1-5			
chaz Chambliss	1-4	-	-	-	-	-	-	-	1-4	-			
NT RETURNS	NO-YDS	CU	TTU	UK	UA	AU	MSU	TEX	UF	ОМ	TENN	UMASS	GT
Dan Jackson	2-13	-	-	-	1-0	-	-	-	-	1-13			
CJ Allen	1-8	-	-	-	-	-	-	-	1-8	-			
J Bolden	1-0	-	-	-	-	-	1-0	-	-	-			
Daylen Everette	1-0	-	-	-	-	-	-	1-0	-	-			
/alaki Starks	1-0	1-0	-	-	-	-	-	-	-	-			
UMBLE RETURN	S NO-YDS	CU	TTU	UK	UA	AU	MSU	TEX	UF	ОМ	TENN	UMASS	GT
	2-0	-	-	-	-	-	-	1-0	1-0	-			
lalon Walker			-	1-0	-	-	-	1-0	-	-			
Jalon Walker Damon Wilson II	2-0	-	-	1-0	-			10					
	2-0 1-0 1-0	-	- - 1-0	-	-	-	-	1-0	-	-			

PASSING	ATT	CMP	INT	РСТ	YDS	TD	LONG S	ACK	YDS	EFFIC
Carson Beck Clemson	23	33	0	69.7	278	2	40	1	4	160.5
Tennessee Tech	18	25	0	72.0	242	5	50	0	0	219.3
Kentucky	15	24	0	62.5	160	0	33	0	0	118.5
Alabama	27	50	3	54.0	439	3	67	3	22	135.6
Auburn	23	29	0	79.3	240	2	33	2	16	171.6
Mississippi St.	36	48	2	75.0	459	3	55	0	0	167.6
Texas	23	41	3	56.1	175	0	43	1	2	77.3
Florida	25	40	3	62.5	309	2	34	2	16	128.9
Ole Miss	20	31	1	64.5	186	0	29	5	40	108.5
Totals	210	321	12	65.4	2488	17	67	14	100	140.5
Gunner Stockton	l									
Tennessee Tech	10	12	0	83.3	90	0	21	1	7	146.3
Totals	10	12	0	83.3	90	0	21	1	7	146.3

Georgia Ballaloss

 (\mathbf{C})

2024 GEORGIA FOOTBALL STATS GAME-BY-GAME INDIVIDUAL DEFENSIVE STATISTICS

TACKLES	S-A TO	T CU	TTU	UK	UA	AU	MSU	TEX	UF	ОМ	TENN	UMASS	GT
Malaki Starks	31-18	19 2-0	0-1	4-4	5-3	3-3	7-0	5-2	1-3	4-2			
CJ Allen	30-19	19 3-1	3-2	3-3	4-2	2-3	1-0	4-2	3-5	7-1			
Dan Jackson		13 3-0	2-0	2-2	6-4	7-0	5-0	6-0	0-2	3-1			
Jalon Walker		10 3-3	0-3	1-1	1-3	1-2	4-0	7-0	1-4	4-2			
Daylen Everette		35 4-0	-	6-2	5-1	1-0	2-1	7-0	2-2	2-0			
Raylen Wilson		35 2-2	2-1	4-1	2-1	4-1	0-1	0-4	1-6	2-1			
KJ Bolden Chaz Chambliss	25-9 14-13	34 4-0 27 0-2	1-1	3-2 4-2	3-2 1-1	1-2 1-1	2-0 3-0	3-0 0-2	3-2 4-2	5-0 1-3			
Joenel Aguero		27 0-2 22 DNP	2-0	4-2 3-2	2-0	1-1	3-0 3-1	0-2 3-2	4-2 0-1	1-3			
Nazir Stackhouse		20 1-1	1-0	2-2	0-1	0-1	-	0-3	0-3	1-4			
Christen Miller		18 1-0	2-2	1-2	1-0	0-1	0-1	1-1	0-1	0-4			
Smael Mondon Jr.		8 1-3	2-1	2-3	1-4	DNP	DNP	DNP	DNP	0-1			
Damon Wilson II		- 16	1-0	0-4	-	1-2	2-0	1-0	1-2	1-1			
Tyrion Ingram-Dawkins		15 0-1	3-1	2-1	-	2-0	2-0	-	0-1	2-0			
Chris Cole		11 -	1-1			1-0	-	2-0	3-1	1-1			
Daniel Harris		11 1-1	2-0	DNP	0-1	2-0	1-0	-	1-2	-			
Mykel Williams		10 2-0	DNP	DNP	-	1-0	-	3-0	0-3	0-1			
Julian Humphrey	8-1	9 1-0 9 -	0-1	1-0	2-0	1-0	1-0	1-0	1.0	1-0			
Warren Brinson Gabe Harris Jr.	6-3 4-5	9 - 9 0-1	DNP	DNP 2-0	2-0 0-3	2-0	-	1-1 0-1	1-0	2-2			
Xzavier McLeod	4-5 3-3	6 DNP	DNP	0-2	0-3	2-0 1-0	2-0	DNP	-	- 0-1			
Kyron Jones	3-2	5 -	2-1		1-0	DNP	DNP	-	0-1	-			
Jordan Thomas	3-0	3 1-0	2-0	DNP	DNP	DNP	DNP	DNP	DNP	DNP			
Jamaal Jarrett	2-1	3 -	1-0	-	DNP	-	-	DNP	0-1	1-0			
JaCorey Thomas	2-1	3 -	0-1	-	1-0	-	-	-	1-0	-			
Quintavius Johnson	2-0	2 -	1-0	DNP	DNP	-	-	-	1-0	-			
Justyn Rhett	2-0	2 1-0	1-0	DNP	DNP	DNP	DNP	DNP	DNP	DNP			
Justin Williams	2-0	2 1-0	1-0	DNP	DNP	-	-		-	-			
Terrell Foster	0-2	2 0-2	-				-	DNP					
Ellis Robinson IV	0-2	2 0-1	0-1	DNP	DNP	DNP	-	DNP	DNP	DNP			
Demello Jones	1-0	1 DNP	1-0	DNP	DNP	DNP		DNP	DNP	DNP			
Joseph Jonah-Ajonye Chris Peal	0-1 0-1	1 -	- 0-1	0-1	DNP DNP	DNP	DNP DNP	DNP DNP	DNP DNP	DNP DNP			
	0-1	•	0-1	-	DINI	DINI	DINI	DIN					
TFLS	S-A TO			UK	UA	AU	MSU	TEX	UF	OM	TENN	UMASS	GT
Tyrion Ingram-Dawkins Jalon Walker		.0 - .5 1.5-13	3.0-3	2.0-8	-	2.0-12	1.0-5	3.0-23	-	- 1.0-4			
Mykel Williams		.5 1.5-13	DNP	DNP	1.0-1	1.0-1	-	2.0-23	0.5-0	1.0-4			
Chaz Chambliss		.5 2.0-0		-	-	1.0-7	1.0-1	0.5-1	2.5-10	0.5-3			
Raylen Wilson		.0 0.5-1	-	1.0-28	-	1.0-4	-	-	0.5-1	1.0-7			
Malaki Starks		.0 -							0.0 1				
Damon Wilson II			-	-	2 0-10	-	-	1 0-1	-	1 0-1			
Christen Miller			-		2.0-10		- 1.0-2	1.0-1 1.0-11		1.0-1			
	3-1 3	-	- - 1.0-7	0.5-0	2.0-10 - 1.0-1	-	1.0-2	1.0-1 1.0-11 -	1.0-3	1.0-1 - 0.5-3			
Daylen Everette	3-1 3 3-1 3 2-0 2	.5 - .5 1.0-1 .0 -	1.0-7	0.5-0	-	-	1.0-2 -		1.0-3	0.5-3			
Daylen Everette CJ Allen	3-1 3 3-1 3 2-0 2 2-0 2	.5 - .5 1.0-1 .0 - .0 -	1.0-7 - 1.0-3	0.5-0	- 1.0-1	-	1.0-2 - - -	1.0-11	1.0-3 - 1.0-3	0.5-3 1.0-1			
Daylen Everette CJ Allen Chris Cole	3-1 3 3-1 3 2-0 2 2-0 2 2-0 2	.5 - .5 1.0-1 .0 - .0 - .0 -	1.0-7 - 1.0-3 1.0-2	0.5-0 - - - -	1.0-1 - - -	-	1.0-2 - - - -	1.0-11	1.0-3 - 1.0-3 -	0.5-3 - 1.0-1 1.0-2			
Daylen Everette CJ Allen Chris Cole Gabe Harris Jr.	3-1 3 3-1 3 2-0 2 2-0 2 2-0 2 1-1 1	.5 - .5 1.0-1 .0 - .0 - .0 - .5 -	1.0-7 - 1.0-3 1.0-2 -	0.5-0 - - - 1.0-8	1.0-1 - - 0.5-1	-	1.0-2 - - - - -	1.0-11 - 1.0-15 - - -	1.0-3 - 1.0-3	0.5-3 1.0-1 1.0-2			
Daylen Everette CJ Allen Chris Cole Gabe Harris Jr. Joenel Aguero	3-1 3 3-1 3 2-0 2 2-0 2 2-0 2 1-1 1 1-1 1	.5 - .5 1.0-1 .0 - .0 - .0 - .5 - .5 DNP	1.0-7 - 1.0-3 1.0-2 - 1.0-4	0.5-0 - - 1.0-8	1.0-1 - 0.5-1	-	- - - -	1.0-11 	1.0-3 - 1.0-3 - - -	0.5-3 - 1.0-1 1.0-2			
Daylen Everette CJ Allen Chris Cole Gabe Harris Jr. Joenel Aguero Warren Brinson	3-1 3 3-1 3 2-0 2 2-0 2 2-0 2 1-1 1 1-1 1	.5 - .5 1.0-1 .0 - .0 - .5 - .5 DNP .5 -	1.0-7 1.0-3 1.0-2 1.0-4 DNP	0.5-0 - - 1.0-8 DNP	1.0-1 - - 0.5-1 - 1.0-1	-	1.0-2 - - - - - - -	1.0-11 1.0-15 - - 0.5-1 0.5-0	1.0-3 - 1.0-3 -	0.5-3 1.0-1 1.0-2			
Daylen Everette CJ Allen Chris Cole Gabe Harris Jr. Joenel Aguero Warren Brinson Dan Jackson	3-1 3 3-1 3 2-0 2 2-0 2 2-0 2 1-1 1 1-1 1 1-1 1	.5 - .5 1.0-1 .0 - .0 - .5 - .5 DNP .5 - .5 -	1.0-7 1.0-3 1.0-2 1.0-4 DNP 1.0-1	0.5-0 - - 1.0-8	1.0-1 - 0.5-1	-	- - - -	1.0-11 	1.0-3 - - - - - -	0.5-3 1.0-1 1.0-2 - -			
Daylen Everette CJ Allen Chris Cole Gabe Harris Jr. Joenel Aguero Warren Brinson Dan Jackson KJ Bolden	3-1 3 3-1 3 2-0 2 2-0 2 1-1 1 1-1 1 1-1 1 1-1 1	.5 - .5 1.0-1 .0 - .0 - .5 - .5 DNP .5 - .5 - .5 - .0 -	1.0-7 1.0-3 1.0-2 1.0-4 DNP 1.0-1 1.0-8	0.5-0 - - 1.0-8 - DNP - -	- - - 0.5-1 - 1.0-1 0.5-0		- - - - - - -	1.0-11 - - - 0.5-1 0.5-0 - -	1.0-3 - - - - - - - - -	0.5-3 1.0-1 1.0-2 - - - -			
Daylen Everette CJ Allen Chris Cole Gabe Harris Jr. Joenel Aguero Warren Brinson Dan Jackson	3-1 3 3-1 3 2-0 2 2-0 2 1-1 1 1-1 1 1-1 1 1-1 1 1-0 1	.5 - .5 1.0-1 .0 - .0 - .5 - .5 DNP .5 - .5 - .5 - .0 -	1.0-7 1.0-3 1.0-2 1.0-4 DNP 1.0-1	0.5-0 - - 1.0-8 DNP	1.0-1 - - 0.5-1 - 1.0-1	-		1.0-11 1.0-15 - - 0.5-1 0.5-0 -	1.0-3 - - - - - -	0.5-3 1.0-1 1.0-2 - -			
Daylen Everette CJ Allen Chris Cole Gabe Harris Jr. Joenel Aguero Warren Brinson Dan Jackson KJ Bolden Jordan Thomas	$\begin{array}{cccccccccccccccccccccccccccccccccccc$.5 - .5 1.0-1 .0 - .0 - .5 - .5 - .5 - .5 - .5 - .0 - .0 - .0 - .0 - .0 - .0 - .0 -	1.0-7 1.0-3 1.0-2 1.0-4 DNP 1.0-1 1.0-8	0.5-0 - - 1.0-8 - - DNP - DNP	- - - 0.5-1 - 1.0-1 0.5-0		- - - - - - -	1.0-11 1.0-15 - - 0.5-1 0.5-0 - - DNP	1.0-3 - - - - - - - - - - - - DNP	0.5-3 1.0-1 1.0-2 - - - -			
Daylen Everette CJ Allen Chris Cole Gabe Harris Jr. Joenel Aguero Warren Brinson Dan Jackson KJ Bolden Jordan Thomas Nazir Stackhouse Justin Williams Daniel Harris	$\begin{array}{cccccccccccccccccccccccccccccccccccc$.5 - .5 1.0-1 .0 - .0 - .5 - .5 - .5 - .0 - .0 - .0 - .0 - .0 - .0 - .0 - .0	1.0-7 1.0-3 1.0-2 1.0-4 DNP 1.0-1 1.0-8 1.0-8 -	0.5-0 - - 1.0-8 - - DNP - - DNP DNP	1.0-1 - 0.5-1 - 1.0-1 0.5-0 DNP		- - - - - - DNP	1.0-11 1.0-15 - - 0.5-1 0.5-0 - - DNP 0.5-1 -	1.0-3 - - - - - - - - - - - - DNP	0.5-3 1.0-1 1.0-2 - - - -			
Daylen Everette CJ Allen Chris Cole Gabe Harris Jr. Joenel Aguero Warren Brinson Dan Jackson KJ Bolden Jordan Thomas Nazir Stackhouse Justin Williams Daniel Harris Xzavier McLeod	$\begin{array}{cccccccccccccccccccccccccccccccccccc$.5 - .5 1.0-1 .0 - .0 - .5 - .5 - .5 - .0 - .0 - .0 - .0 - .0 - .0 - .0 - .5 - .0 - .0 - .5 - .0 - .5 - .0 - .5 - .0 - .5 - .0 - .5 - .5 - .5 - .0 - .5 - .0 - .5 - .0 - .5 - .0 - .5 - .0 - .5 - .0 - .5 - .5 - .0 - .0 - .5 - .0 - .0 - .5 - .0 - .0 - .5 - .0 - .5 - .0 - .5 - .0 - .5 - .0 - .5 - .5 - .0 - .0 - .5 - .5 - .5 - .5 - .5 - .5 - .5 - .5	1.0-7 1.0-3 1.0-2 1.0-4 DNP 1.0-1 1.0-8 1.0-8	0.5-0 - - 1.0-8 - - DNP - DNP	1.0-1 - - 1.0-1 0.5-0 - DNP 0.5-1	- - - - - - - - - - - - - - - - - - -	- - - - - - DNP - - - - - - -	1.0-11 1.0-15 - - 0.5-1 0.5-0 - - DNP 0.5-1 - - DNP	1.0-3 1.0-3 - - - - - - - - - - - - - - - - - -	0.5-3 1.0-1 1.0-2 - - - -			
Daylen Everette CJ Allen Chris Cole Gabe Harris Jr. Joenel Aguero Warren Brinson Dan Jackson KJ Bolden Jordan Thomas Nazir Stackhouse Justin Williams Daniel Harris	$\begin{array}{cccccccccccccccccccccccccccccccccccc$.5 - .5 1.0-1 .0 - .0 - .5 - .5 - .5 - .0 - .0 - .0 - .0 - .0 - .0 - .0 - .0	1.0-7 1.0-3 1.0-2 1.0-4 DNP 1.0-1 1.0-8 1.0-8 -	0.5-0 - - 1.0-8 - - DNP - - DNP DNP	1.0-1 0.5-1 1.0-1 0.5-0 DNP	- - - - - - - - - - - - - - - - - - -	- - - - - - - DNP - -	1.0-11 1.0-15 - - 0.5-1 0.5-0 - - DNP 0.5-1 -	1.0-3 1.0-3 - - - - - DNP 0.5-1	0.5-3 1.0-1 1.0-2 - - - -			
Daylen Everette CJ Allen Chris Cole Gabe Harris Jr. Joenel Aguero Warren Brinson Dan Jackson KJ Bolden Jordan Thomas Nazir Stackhouse Justin Williams Daniel Harris Xzavier McLeod	$\begin{array}{cccccccccccccccccccccccccccccccccccc$.55 .5 1.0-1 .0 - .0 - .5 DNP .5 - .5 - .5 - .0 - .0 - .0 - .0 - .0 - .0 - .0 - .5 - .5 - .5 - .5 - .5 - .5 - .5 - .5 - .0 - .5 - .5 - .0 - .5 - .5 - .5 - .0 - .5 - .5 - .5 - .0 - .5 - .5 - .0 - .5 - .5 - .0 - .0 - .5 - .0 - .5 - .5 - .0 - .0 - .5 - .5 - .5 - .5 - .5 - .5 - .5 - .0 - .0 - .0 - .0 - .5	1.0-7 1.0-3 1.0-2 1.0-4 DNP 1.0-1 1.0-8 1.0-8 -	0.5-0 - - 1.0-8 - - DNP - - DNP DNP	1.0-1 - - 1.0-1 0.5-0 - DNP 0.5-1	- - - - - - - - - - - - - - - - - - -	- - - - - - DNP - - - - - - - - - -	1.0-11 1.0-15 - - 0.5-1 0.5-0 - - DNP 0.5-1 - - DNP	1.0-3 1.0-3 - - - - - - - - - - - - - - - - - -	0.5-3 1.0-1 1.0-2 - - - -	TENN	UMASS	GT
Daylen Everette CJ Allen Chris Cole Gabe Harris Jr. Joenel Aguero Warren Brinson Dan Jackson KJ Bolden Jordan Thomas Nazir Stackhouse Justin Williams Daniel Harris Xzavier McLeod Smael Mondon Jr.	3-1 3 3-1 3 2-0 2 2-0 2 1-1 1 1-1 1 1-1 1 1-1 1 1-0 1 1-0 1 1-0 1 0-1 0 0-1 0 0-1 0 0-1 0	.5 - .5 1.0-1 .0 - .0 - .5 - .5 - .5 - .5 - .5 - .0 - .0 - .0 - .0 - .0 - .0 - .0 - .0	1.0-7 1.0-3 1.0-2 - 1.0-4 DNP 1.0-1 1.0-8 1.0-8 - DNP - TTU	0.5-0 - - - - - - - - - - - - - - - - - -	1.0-1 0.5-1 1.0-1 0.5-0 DNP 0.5-1 0.5-0	- - - - - - - - - - - - - - - - - - -	- - - - - - - - - - - - - - - - - - -	1.0-11 1.0-15 - - - - - - - - - - - - - - - - - -	1.0-3 	0.5-3 1.0-1 1.0-2 - - - - - - - - - - - - - - - - - -	TENN	UMASS	GT
Daylen Everette CJ Allen Chris Cole Gabe Harris Jr. Joenel Aguero Warren Brinson Dan Jackson KJ Bolden Jordan Thomas Nazir Stackhouse Justin Williams Daniel Harris Xzavier McLeod Smael Mondon Jr. SACKS	3-1 3 3-1 3 2-0 2 2-0 2 1-1 1 1-1 1 1-1 1 1-1 1 1-0 1 1-0 1 1-0 1 0-1 0 0-1 0 0-1 0 0-1 0 0-1 0 0-1 0 0-1 0 0-1 0 0-1 0	.5 - .5 1.0-1 .0 - .0 - .5 - .5 - .5 - .5 - .5 - .0 - .0 - .0 - .0 - .0 - .0 - .5 - .5 - .5 - .0 - .5 - .5 - .0 - .0 - .5 - .0	1.0-7 1.0-3 1.0-2 - 1.0-4 DNP 1.0-1 1.0-8 1.0-8 - DNP - TTU	0.5-0 - - - - - - - - - - - - - - - - - -	1.0-1 0.5-1 1.0-1 0.5-0 DNP 0.5-1 0.5-0 UA	- - - - - - - - - - - - - - - - - - -	- - - - - - - - - - - - - - - - - - -	1.0-11 1.0-15 - - - - - - - - - - - - - - - - - -	1.0-3 - - - - - - - - - - - - - - - - - -	0.5-3 1.0-1 1.0-2 - - - - - - - - - - - - -	TENN	UMASS	GT
Daylen Everette CJ Allen Chris Cole Gabe Harris Jr. Joenel Aguero Warren Brinson Dan Jackson KJ Bolden Jordan Thomas Nazir Stackhouse Justin Williams Daniel Harris Xzavier McLeod Smael Mondon Jr. SACKS Jalon Walker	3-1 3 3-1 3 2-0 2 2-0 2 1-1 1 1-1 1 1-1 1 1-1 1 1-0 1 0-2 1 1-0 1 0-2 1 1-0 1 0-1 0 0-1 0 0-10000000000	.5 - .5 1.0-1 .0 - .0 - .5 - .5 - .5 - .5 - .0 - .0 - .0 - .0 - .0 - .0 - .0 - .0	1.0-7 1.0-3 1.0-2 1.0-4 DNP 1.0-1 1.0-8 1.0-8 1.0-8 1.0-8 - DNP - TTU	0.5-0 - - - - - - - - - - - - - - - - - -	1.0-1 0.5-1 1.0-1 0.5-0 DNP 0.5-1 0.5-0 UA	- - - - - - - - - - - - - - - - - - -	- - - - - - - - - - - - - - - - - - -	1.0-11 1.0-15 - 0.5-1 0.5-0 - DNP 0.5-1 - DNP DNP TEX 3-23	1.0-3 - - - - - - - - - - - - - - - - - -	0.5-3 1.0-1 1.0-2 - - - - - - - - - - - - - - - - - -	TENN	UMASS	GT
Daylen Everette CJ Allen Chris Cole Gabe Harris Jr. Joenel Aguero Warren Brinson Dan Jackson KJ Bolden Jordan Thomas Nazir Stackhouse Justin Williams Daniel Harris Xzavier McLeod Smael Mondon Jr. SACKS Jalon Walker Chaz Chambliss	3-1 3 3-1 3 2-0 2 2-0 2 2-0 2 1-1 1 1-1 1 1-1 1 1-1 1 1-0 1 0-2 1 1-0 1 0-2 1 1-0 1 0-1 0 0-1 0 0-10000000000	.5 - .5 1.0-1 .0 - .0 - .5 - .5 - .5 - .5 - .0 - .0 - .0 - .0 - .0 - .0 - .0 - .0	1.0-7 1.0-3 1.0-2 1.0-4 DNP 1.0-1 1.0-8 1.0-8 1.0-8 - DNP - TTU	0.5-0 - - 1.0-8 DNP - DNP DNP 0.5-1 - UK	1.0-1 - - - - - - - - - - - - - - - - - -	- - - - - - - - - - - - - - - - - - -	- - - - - - - - - - - - - - - - - - -	1.0-11 1.0-15 - 0.5-1 0.5-0 - DNP 0.5-1 - DNP 0.5-1 - - - - - - - - - - - - -	1.0-3 - - - - - - - - - - - - - - - - - -	0.5-3 1.0-1 1.0-2 - - - - - - - - - - - - -	TENN	UMASS	GT
Daylen Everette CJ Allen Chris Cole Gabe Harris Jr. Joenel Aguero Warren Brinson Dan Jackson KJ Bolden Jordan Thomas Nazir Stackhouse Justin Williams Daniel Harris Xzavier McLeod Smael Mondon Jr. SACKS Jalon Walker Chaz Chambliss Tyrion Ingram-Dawkins	3-1 3 3-1 3 2-0 2 2-0 2 1-1 1 1-1 1 1-1 1 1-1 1 1-1 1 1-0 1 0-2 1 0-1 0 0-1 0 0 0-1 0 0 0-1 0 0 0-1 0 0 0-1 0 0 0-1 0 0 0-1 0 0 0 0-1 0 0 0 0 0 0-1 0 0 0 0 0 0 0 0 0 0 0 0 0 0 0 0 0 0 0	.5 - .5 1.0-1 .0 - .0 - .5 DNP .5 - .5 - .0 - .0 - .0 - .0 - .0 - .0 - .0 - .0	1.0-7 1.0-3 1.0-2 - 1.0-4 DNP 1.0-1 1.0-8 1.0-8 - - DNP - TTU	0.5-0 - - - - - - - - - - - - -	1.0-1 - - 0.5-1 1.0-1 0.5-0 - DNP 0.5-1 0.5-0 UA - -	- - - - - - - - - - - - - - - - - - -	- - - - - - - - - - - - - - - - - - -	1.0-11 1.0-15 - 0.5-1 0.5-0 - DNP 0.5-1 - DNP DNP TEX 3-23 -	1.0-3 1.0-3 - - - - - - - - - - - - -	0.5-3 1.0-1 1.0-2 - - - - - - - - - - - - -	TENN	UMASS	GT
Daylen Everette CJ Allen Chris Cole Gabe Harris Jr. Joenel Aguero Warren Brinson Dan Jackson KJ Bolden Jordan Thomas Nazir Stackhouse Justin Williams Daniel Harris Xzavier McLeod Smael Mondon Jr. SACKS Jalon Walker Chaz Chambliss Tyrion Ingram-Dawkins Mykel Williams	3-1 3 3-1 3 2-0 2 2-0 2 2-0 2 1-1 1 1-1 1 1-1 1 1-1 1 1-0 1 1-0 1 1-0 1 0-1 0 0-1 0 0 0-1 0 0 0-1 0 0 0-1 0 0 0-1 0 0 0-1 0 0 0-1 0 0 0 0-1 0 0 0 0 0 0 0 0 0 0 0 0 0 0 0 0 0 0 0	.5 - .5 1.0-1 .0 - .0 - .5 DNP .5 - .5 - .5 - .0 - .0 - .0 - .0 - .0 - .0 - .0 - .0	1.0-7 1.0-3 1.0-2 - 1.0-4 DNP 1.0-1 1.0-8 1.0-8 - - - - - - - - - - - - -	0.5-0 - - - - - - - - - - - - -	1.0-1 - 0.5-1 1.0-1 0.5-0 - DNP 0.5-1 0.5-0 UA - - - - -	- - - - - - - - - - - - - - - - - - -	- - - - - - - - - - - - - - - - - - -	1.0-11 1.0-15 - 0.5-1 0.5-0 - DNP 0.5-1 - DNP DNP TEX 3-23 - 2-10	1.0-3 1.0-3 - - - - - - - - - - - - -	0.5-3 1.0-1 1.0-2 - - - - - - - - - - - - -	TENN	UMASS	GT
Daylen Everette CJ Allen Chris Cole Gabe Harris Jr. Joenel Aguero Warren Brinson Dan Jackson KJ Bolden Jordan Thomas Nazir Stackhouse Justin Williams Daniel Harris Xzavier McLeod Smael Mondon Jr. SACKS Jalon Walker Chaz Chambliss Tyrion Ingram-Dawkins Mykel Williams Raylen Wilson Christen Miller	3-1 3 3-1 3 2-0 2 2-0 2 2-0 2 1-1 1 1-1 1 1-1 1 1-1 1 1-0 1 0-2 1 1-0 1 0-1 0 0-1 0 0-10000000000	.5 - .5 1.0-1 .0 - .0 - .5 - .5 - .5 - .5 - .0 - .0 - .0 - .0 - .0 - .0 - .0 - .0	1.0-7 1.0-3 1.0-2 1.0-4 DNP 1.0-1 1.0-8 1.0-8 1.0-8 - DNP - TTU 3 - DNP	0.5-0 - - - - - - - - - - - - -	- 1.0-1 - 0.5-1 - 1.0-1 0.5-0 - DNP 0.5-1 0.5-0 UA - - - -	- - - - - - - - - - - - - - - - - - -	- - - - - - - - - - - - - - - - - - -	1.0-11 1.0-15 - 0.5-1 0.5-0 - DNP 0.5-1 - DNP DNP TEX 3-23 - 2-10 -	1.0-3 1.0-3 - - - - - - - - - - - - -	0.5-3 1.0-1 1.0-2 - - - - - - - - - - - - -	TENN	UMASS	GT
Daylen Everette CJ Allen Chris Cole Gabe Harris Jr. Joenel Aguero Warren Brinson Dan Jackson KJ Bolden Jordan Thomas Nazir Stackhouse Justin Williams Daniel Harris Xzavier McLeod Smael Mondon Jr. SACKS Jalon Walker Chaz Chambliss Tyrion Ingram-Dawkins Mykel Williams Raylen Wilson Christen Miller Daylen Everette	3-1 3 3-1 3 2-0 2 2-0 2 2-0 2 1-1 1 1-1 1 1-1 1 1-1 1 1-0 1 0-2 1 1-0 1 0-2 1 1-0 1 0-1 0 0-1 0 0-10000000000	.5 - .5 1.0-1 .0 - .0 - .5 - .5 - .5 - .5 - .0 - .0 - .0 - .0 - .0 - .0 - .0 - .0	1.0-7 1.0-3 1.0-2 1.0-4 DNP 1.0-1 1.0-8 1.0-8 1.0-8 - DNP - TTU 3 - DNP - TTU 3 - - - - - - - - - - - - -	0.5-0 - - - - - - - - - - - - -	1.0-1 - - 0.5-1 1.0-1 0.5-0 DNP 0.5-1 0.5-0 UA - - - - - - - - -	- - - - - - - - - - - - - - - - - - -	- - - - - - - - - - - - - - - - - - -	1.0-11 1.0-15 - 0.5-1 0.5-0 - DNP 0.5-1 - DNP DNP TEX 3-23 - 2-10 - 1-15	1.0-3 1.0-3 - - - - - - - - - - - - -	0.5-3 1.0-1 1.0-2 - - - DNP - - - - - - - - - - - - -	TENN	UMASS	GT
Daylen Everette CJ Allen Chris Cole Gabe Harris Jr. Joenel Aguero Warren Brinson Dan Jackson KJ Bolden Jordan Thomas Nazir Stackhouse Justin Williams Daniel Harris Xzavier McLeod Smael Mondon Jr. SACKS Jalon Walker Chaz Chambliss Tyrion Ingram-Dawkins Mykel Williams Raylen Wilson Christen Miller	3-1 3 3-1 3 2-0 2 2-0 2 2-0 2 1-1 1 1-1 1 1-1 1 1-1 1 1-0 1 0-2 1 1-0 1 0-2 1 1-0 1 0-1 0 0-1 0 0-1 0 0-1 0 0-1 0 0-1 0 0-1 1 1-0 1 1-0 1 1-0 1 1-0 1 1-0 1	.5 - .5 1.0-1 .0 - .0 - .5 DNP .5 - .5 - .0 - .0 - .0 - .0 - .0 - .0 - .0 - .0	1.0-7 1.0-3 1.0-2 1.0-4 DNP 1.0-1 1.0-8 1.0-8 1.0-8 - DNP - TTU - TTU - - - - - - - - - - - - -	0.5-0 - - - - - - - - - - - - -	1.0-1 - - 0.5-1 1.0-1 0.5-0 - DNP 0.5-1 - 0.5-0 UA - - - - - - - - - -	- - - - - - - - - - - - - - - - - - -	- - - - - - - - - - - - - - - - - - -	1.0-11 1.0-15 - 0.5-1 0.5-0 - DNP 0.5-1 - DNP 0.5-1 - - - - - - - - - - - - -	1.0-3 1.0-3 - - - - - - - - - - - - -	0.5-3 1.0-1 1.0-2 - - - - - - - - - - - - -	TENN	UMASS	GT
Daylen Everette CJ Allen Chris Cole Gabe Harris Jr. Joenel Aguero Warren Brinson Dan Jackson KJ Bolden Jordan Thomas Nazir Stackhouse Justin Williams Daniel Harris Xzavier McLeod Smael Mondon Jr. SACKS Jalon Walker Chaz Chambliss Tyrion Ingram-Dawkins Mykel Williams Raylen Wilson Christen Miller Daylen Everette Damon Wilson II	3-1 3 3-1 3 2-0 2 2-0 2 2-0 2 1-1 1 1-1 1 1-1 1 1-1 1 1-0 1 0-1 0 0-1 0 0-10000000000	.5 - .5 1.0-1 .0 - .0 - .5 - .5 - .5 - .5 - .0 - .0 - .0 - .0 - .0 - .0 - .0 - .0	1.0-7 1.0-3 1.0-2 - 1.0-4 DNP 1.0-1 1.0-8 1.0-8 1.0-8 - DNP - TTU - - - - - - - - - - - - -	0.5-0 - - - - - - - - - - - - -	1.0-1 - 0.5-1 1.0-1 0.5-0 - DNP 0.5-1 0.5-0 UA - - - - - - - - - - - - -	- - - - - - - - - - - - - - - - - - -	- - - - - - - - - - - - - - - - - - -	1.0-11 1.0-15 - 0.5-1 0.5-0 - DNP 0.5-1 - DNP DNP TEX 3-23 - 2-10 - 1-15 1-11	1.0-3 1.0-3 - - - - - - - - - - - - - - - - - -	0.5-3 1.0-1 1.0-2 - - - - - - - - - - - - - - - - - -	TENN	UMASS	GT
Daylen Everette CJ Allen Chris Cole Gabe Harris Jr. Joenel Aguero Warren Brinson Dan Jackson KJ Bolden Jordan Thomas Nazir Stackhouse Justin Williams Daniel Harris Xzavier McLeod Smael Mondon Jr. SACKS Jalon Walker Chaz Chambliss Tyrion Ingram-Dawkins Mykel Williams Raylen Wilson Christen Miller Daylen Everette Damon Wilson II KJ Bolden	3-1 3 3-1 3 2-0 2 2-0 2 1-1 1 1-1 1 1-1 1 1-1 1 1-0 1 0-2 1 1-0 1 0-1 0 0-1 0 0-10000000000	.5 - .5 1.0-1 .0 - .0 - .5 DNP .5 - .5 - .0 - .0 - .0 - .0 - .0 - .0 - .0 - .0	1.0-7 1.0-3 1.0-2 - 1.0-4 DNP 1.0-1 1.0-8 1.0-8 1.0-8 - DNP - TTU - DNP - TTU - - - - - - - - - - - - -	0.5-0 - - - - - - - - - - - - -	1.0-1 - 0.5-1 1.0-1 0.5-0 - DNP 0.5-1 0.5-0 UA - - - - - - - - - - - - -	- - - - - - - - - - - - - - - - - - -	- - - - - - - - - - - - - - - - - - -	1.0-11 1.0-15 - 0.5-1 0.5-0 - DNP 0.5-1 - DNP DNP TEX 3-23 - 2-10 - 1-15 1-11	1.0-3 1.0-3 - - - - - - - - - - - - - - - - - -	0.5-3 1.0-1 1.0-2 - - - - - - - - - - - - - - - - - -	TENN	UMASS	GT

2024 GEORGIA FOOTBALL STATS GAME-BY-GAME INDIVIDUAL PARTICIPATION

Georgia Bulldags

P 0	LAYER Troy Bowles	GP/GS	CU XXX	TTU XXX	UK	UA	AU	MSU	TEX	UF	ОМ	TENN	UMASS	GT
1	Trevor Etienne		~~~	START	START	START	START	START	START	START	START			
1	Ellis Robinson IV	3/0	XXX	XXX				XXX						
2 2	Smael Mondon Jr Nitro Tuggle		START	START XXX	START	START		XXX	XXX		XXX			
3	CJ Allen	9/9	START	START	START	START	START	START	START	START	START			
3 4	Nate Frazier		XXX START	XXX START	XXX START	START	XXX START	XXX START	XXX START	XXX XXX	XXX XXX			
4	Oscar Delp KJ Bolden		XXX	XXX	XXX	XXX	XXX	XXX	XXX	START	XXX			
5	Raylen Wilson		XXX	XXX	XXX	XXX	XXX	XXX	XXX	XXX	XXX			
5 6	Anthony Evans III Dominic Lovett		XXX XXX	XXX XXX	XXX XXX	XXX START	XXX XXX	XXX XXX	XXX START	START	START			
6	Daylen Everette	9/9	START	START	START	START	START	START	START	START	START			
7	Lawson Luckie Daniel Harris		START XXX	START XXX	XXX	XXX XXX	XXX XXX	START XXX	XXX XXX	START XXX	START XXX			
8	Colbie Young	5/2	XXX	START	START	XXX	XXX							
8 9	Joenel Aguero Justyn Rhett		XXX	START XXX	XXX	XXX	START	XXX	START	XXX	START			
10	Damon Wilson II		XXX	XXX	START	XXX	XXX	START	XXX	XXX	XXX			
11 11	Arian Smith		START XXX	XXX START	XXX XXX	START START	START START	START START	START START	XXX START	XXX START			
12	Jalon Walker Julian Humphrey		START	START	START	START	START	START	START	START	START			
13			STADT	XXX		STADT	XXX	 VVV	XXX		XXX			
	Mykel Williams Gunner Stockton		START XXX	XXX		START	~~~	XXX	~~~	XXX	START			
15	Carson Beck	9/9	START	START	START	START	START	START	START	START	START			
15 16	Demello Jones London Humphreys	2/0 8/1	XXX	XXX XXX	START		XXX	XXX XXX	XXX	XXX	XXX			
17	Dan Jackson	9/8	START	START	START	START	START	START	START	XXX	START			
18 18			XXX	XXX XXX	XXX	XXX	XXX	XXX	XXX	XXX XXX	XXX			
19	Justin Williams		XXX	XXX			XXX	XXX	XXX	XXX	XXX			
20	JaCorey Thomas Dwight Phillips Jr.	9/2	START	XXX XXX	XXX	XXX	XXX	XXX	XXX	START XXX	XXX			
20	Branson Robinson	6/1	START	XXX	XXX	XXX	XXX	XXX						
22	Jake Pope	3/0		XXX				XXX		XXX				
23 24	Jaden Reddell Malaki Starks		XXX START	XXX START	START	START	START	START	START	START	START			
26	Sam M'Pemba	4/0	XXX	XXX	XXX	XXX								
27 28			XXX	XXX XXX	XXX									
29	Luke Bennett	1/0		XXX										
29 30	Gabe Harris Jr Terrell Foster		XXX XXX	START XXX	XXX XXX	XXX XXX	XXX XXX	XXX XXX	XXX	XXX XXX	XXX XXX			
31	Kyron Jones	7/0	XXX	XXX	XXX	XXX			XXX	XXX	XXX			
32 32	Chaz Chambliss Cash Jones		START XXX	XXX XXX	START XXX	XXX XXX	START XXX	START XXX	START XXX	START XXX	XXX XXX			
33	Chauncey Bowens		XXX	XXX										
33	Quintavius Johnson Luke Collins	7/0	XXX	XXX XXX			XXX	XXX	XXX	XXX	XXX			
49											XXX			
51	Will Snellings Christen Miller	1/0		XXX	STADT	START	START	START	START	START	START			
	Michael Uini		START	XXX XXX	START	31ART		31ART	31ART	31ART				
	Dylan Fairchild		START	START	START	START	START	START	START	START	START			
55 55	Jared Wilson Jamaal Jarrett		START XXX	START XXX	START XXX	START	XXX	XXX	START	START XXX	START XXX			
56	Micah Morris	8/5	XXX	XXX	XXX	START	START	START	START	START				
	Nasir Johnson Monroe Freeling		XXX	XXX XXX	XXX	XXX	XXX	XXX	XXX	XXX	XXX			
58	Marques Easley	1/0		XXX										
	Bo Hughley Beau Gardner		XXX XXX	XXX XXX	XXX	XXX	XXX	XXX	XXX	XXX	XXX			
64	Jahzare Jackson	9/0	XXX	XXX	XXX	XXX	XXX	XXX	XXX	XXX	XXX			
69 70	Tate Ratledge Daniel Calhoun		START XXX	START XXX	START					XXX	START			
71	Earnest Greene III	9/9	START	START	START	START	START	START	START	START	START			
	Jamal Meriweather Xavier Truss		XXX START	XXX START	START	START	START	START	START	START	START			
74	Drew Bobo	9/2	XXX	XXX	XXX	XXX	START	START	XXX	XXX	XXX			
	Nazir Stackhouse Nyier Daniels		START	START XXX	START	START	START	START	START	XXX	START			
81	Jeremy Bell			XXX										
	Colton Heinrich		XXX	XXX						XXX				
	Cole Speer Ben Yurosek		XXX XXX	XXX XXX	XXX XXX	XXX XXX	XXX START	XXX XXX	XXX XXX	XXX START	XXX START			
86	Dillon Bell	9/9	START	START	START	START	START	START	START	START	START			
	Peyton Woodring Justin Greene		XXX	XXX XXX	XXX	XXX	XXX	XXX	XXX	XXX	XXX			
92	Brett Thorson	9/0	XXX	XXX	XXX	XXX	XXX	XXX	XXX	XXX	XXX			
92 93			XXX XXX	XXX START	START	START	START	START	START	START	START			
94	Xzavier McLeod	6/0			XXX	XXX	XXX	XXX		XXX	XXX			
	Charlie Ham Nnamdi Ogboko			XXX XXX				XXX						
97	Warren Brinson	7/1	XXX			XXX	XXX	XXX	XXX	START	XXX			
99	Joseph Jonah-Ajonye	4/0	XXX	XXX	XXX		XXX							

 (\mathbf{C})

2024 GEORGIA FOOTBALL STATS

OFFENSE		RUSH YDS		i LG	-		IVING TD LG	PA: CMP-ATT-INT	SSING YDS	TD	LG		K RE YDS '		RNS LG	PUN NO. Y			JRN9 LG	i TOT OFF
GEORGIA vs. Clemson	27 23	169 46	2 0	40 9	23 18	278 142	2 40 0 36	23-33-0 18-29-1	278 142	2 0	40 36	0	0 19	0 0	0 19	3 0	23 0	0 0	14 0	447 188
		-	0	-	-					-		1		-		-	-	-	-	
GEORGIA	24		1	45	28	332	5 50	28-37-0	332	5	50	0	0	0	0	5	62	0	46	498
vs. Tennessee Tech	40	116	0	26	5	18	0 12	5-8-0	18	0	12	0	0	0	0	0	0	0	0	134
GEORGIA	30	102	1	17	24	160	0 33	15-24-0	160	0	33	0	0	0	0	0	0	0	0	262
at Kentucky	45	170	0	17	25	114	0 18	14-27-0	114	0	18	1	17	0	17	0	0	0	0	284
GEORGIA	26	80	2	12	27	439	3 67	27-50-3	439	3	67	3	69	0	28	2	1	0	1	519
at Alabama	32	183	3	36	27	374	2 75	27-33-1	374	2	75	4	54	0	25	1	-4	0	0	547
GEORGIA	37	141	2	23	23	240	2 33	23-29-0	240	2	33	2	25	0	17	1	5	0	5	381
vs Auburn	31	137	1	38	16	200	0 23	16-27-0	200	0	23	5	102	0	29	0	0	0	0	337
GEORGIA	29	146	2	52	36	459	3 55	36-48-2	459	3	55	0	0	0	0	1	6	0	6	605
vs Mississippi St	ate26	79	1	19	20	306	3 72	20-37-1	306	3	72	0	0	0	0	0	0	0	0	385
GEORGIA	30	108	3	18	23	175	0 43	23-41-3	175	0	43	1	11	0	11	2	21	0	19	283
atTexas	27	29	0	21	28	230	2 34	28-49-1	230	2	34	2	36	0	20	2	-5	0	0	259
GEORGIA	33	146	2	33	25	309	2 34	25-40-3	309	2	34	1	4	0	4	3	21	0	11	455
vs Florida	38	115	1	18	9	113	1 43	9-30-1	113	1	43	2	34	0	18	1	-1	0	0	228
GEORGIA	33	59	1	12	20	186	0 29	20-31-1	186	0	29	1	5	0	5	0	0	0	0	245
at Ole Miss	36	134	1	28	18	263	1 33	18-28-1	263	1	33	0	0	0	0	1	2	0	2	397
GEORGIA																				
vs. Tennessee																				
GEORGIA																				
vs. UMass																				
GEORGIA																				
0 · T ·																				

vs. Georgia Tech

						FR	INT-			BLK/	F	PAT	5		
DEFENSE	SOLO	AST	TOTAL	TFL-YDS S	ACKS-YDS	FF YDS	YDS	QBH	PBU	KICK	ATT-MADE	RU	RC	SAF	PTS
GEORGIA	32	18	50	6-24	2-14	0 0-0	1-0	16	2	0	4-4	0	0	0	34
vs. Clemson	47	17	64	5-13	1-4	0 0-0	0-0	2	4	0	0-0	0	0	0	3
GEORGIA	31	18	49	10-36	3-23	0 1-0	0-0	8	0	0	6-6	0	0	0	48
vs. Tennessee Tech	39	14	53	3-11	1-7	0 0-0	0-0	2	1	0	0-0	0	0	0	3
GEORGIA	41	34	75	5-45	3-42	3 1-0	0-0	36	4	0	1-1	0	0	0	13
at Kentucky	28	22	50	3-14	0-0	1 0-0	0-0	3	3	0	0-0	0	0	0	12
GEORGIA	40	26	66	7-15	0-0	0 0-0	1-0	12	3	0	2-2	0	0	1	34
at Alabama	34	34	68	6-28	3-22	2 1-0	3-31	2	9	0	4-4	0	0	0	41
GEORGIA	34	16	50	5-24	3-19	0 0-0	0-0	18	2	1	4-4	0	0	0	31
vs Auburn	51	8	59	3-17	2-16	0 0-0	0-0	3	0	0	1-1	0	0	0	13
GEORGIA	35	4	39	3-8	0-0	0 0-0	1-0	19	2	0	5-5	0	0	0	41
vs Mississippi State	49	12	61	5-11	0-0	1 0-0	2-0	2	2	0	4-4	0	0	0	31
GEORGIA	48	18	66	10-63	7-59	3 3-0	1-0	28	6	0	3-3	0	0	0	30
atTexas	36	26	62	4-13	1-2	0 0-0	3-36	5	4	0	1-1	0	0	0	15
GEORGIA	26	42	68	6-18	2-10	0 1-0	1-8	8	3	0	4-4	0	0	0	34
vs Florida	32	40	72	4-20	2-16	0 0-0	3-62	4	3	0	2-2	0	0	0	20
GEORGIA	38	26	64	6-21	1-6	0 0-0	1-13	4	1	0	1-1	0	0	0	10
at Ole Miss	42	22	64	9-49	5-40	4 2-0	1-10	5	5	0	1-1	0	0	0	28
GEORGIA															
vs. Tennessee															
GEORGIA															
vs. UMass															
GEORGIA															
vs. Georgia Tech															

2024 GEORGIA FOOTBALL STATS GAME-BY-GAME TEAM STATISTICS

		RUSH	INC	5		RECE	VING	PAS	5SING			KIC	K RE	TU	RNS	PUN	TR	ETU	JRNS	тот
OFFENSE	NO.	YDS '	TD	LG	NO.	YDS '	TD LG	CMP-ATT-INT	YDS	TD	LG	NO. Y	/DS `	TD	LG	NO. Y	DS	TD	LG	OFF
GEORGIA	27	169	2	40	23	278	2 40	23-33-0	278	2	40	0	0	0	0	3	23	0	14	447
vs. Clemson	23	46	0	9	18	142	0 36	18-29-1	142	0	36	1	19	0	19	0	0	0	0	188
GEORGIA	24	166	1	45	28	332	5 50	28-37-0	332	5	50	0	0	0	0	5	62	0	46	498
vs. Tennessee Tech	40	116	0	26	5	18	0 12	5-8-0	18	0	12	0	0	0	0	0	0	0	0	134
GEORGIA	30	102	1	17	24	160	0 33	15-24-0	160	0	33	0	0	0	0	0	0	0	0	262
at Kentucky	45	170	0	17	25	114	0 18	14-27-0	114	0	18	1	17	0	17	0	0	0	0	284
GEORGIA	26	80	2	12	27	439	3 67	27-50-3	439	3	67	3	69	0	28	2	1	0	1	519
at Alabama	32	183	3	36	27	374	2 75	27-33-1	374	2	75	4	54	0	25	1	-4	0	0	547
GEORGIA	37	141	2	23	23	240	2 33	23-29-0	240	2	33	2	25	0	17	1	5	0	5	381
vs Auburn	31	137	1	38	16	200	0 23	16-27-0	200	0	23	5	102	0	29	0	0	0	0	337
GEORGIA	29	146	2	52	36	459	3 55	36-48-2	459	3	55	0	0	0	0	1	6	0	6	605
vs Mississippi Sta	ate26	79	1	19	20	306	3 72	20-37-1	306	3	72	0	0	0	0	0	0	0	0	385
GEORGIA	30	108	3	18	23	175	0 43	23-41-3	175	0	43	1	11	0	11	2	21	0	19	283
atTexas	27	29	0	21	28	230	2 34	28-49-1	230	2	34	2	36	0	20	2	-5	0	0	259
GEORGIA	33	146	2	33	25	309	2 34	25-40-3	309	2	34	1	4	0	4	3	21	0	11	455
vs Florida	38	115	1	18	9	113	1 43	9-30-1	113	1	43	2	34	0	18	1	-1	0	0	228
GEORGIA	33	59	1	12	20	186	0 29	20-31-1	186	0	29	1	5	0	5	0	0	0	0	245
at Ole Miss	36	134	1	28	18	263	1 33	18-28-1	263	1	33	0	0	0	0	1	2	0	2	397
GEORGIA																				
vs. Tennessee																				
GEORGIA																				
vs. UMass																				
GEORGIA																				

vs. Georgia Tech

C Georgia Bulldogs

						FR	INT-			BLK/	F	PAT	5		
DEFENSE	SOLO	AST	TOTAL	TFL-YDS S	ACKS-YDS	FF YDS	YDS	QBH	PBU	KICK	ATT-MADE	RU	RC	SAF	PTS
GEORGIA	32	18	50	6-24	2-14	0 0-0	1-0	16	2	0	4-4	0	0	0	34
vs. Clemson	47	17	64	5-13	1-4	0 0-0	0-0	2	4	0	0-0	0	0	0	3
GEORGIA	31	18	49	10-36	3-23	0 1-0	0-0	8	0	0	6-6	0	0	0	48
vs. Tennessee Tech	39	14	53	3-11	1-7	0 0-0	0-0	2	1	0	0-0	0	0	0	3
GEORGIA	41	34	75	5-45	3-42	3 1-0	0-0	36	4	0	1-1	0	0	0	13
at Kentucky	28	22	50	3-14	0-0	1 0-0	0-0	3	3	0	0-0	0	0	0	12
GEORGIA	40	26	66	7-15	0-0	0 0-0	1-0	12	3	0	2-2	0	0	1	34
at Alabama	34	34	68	6-28	3-22	2 1-0	3-31	2	9	0	4-4	0	0	0	41
GEORGIA	34	16	50	5-24	3-19	0 0-0	0-0	18	2	1	4-4	0	0	0	31
vs Auburn	51	8	59	3-17	2-16	0 0-0	0-0	3	0	0	1-1	0	0	0	13
GEORGIA	35	4	39	3-8	0-0	0 0-0	1-0	19	2	0	5-5	0	0	0	41
vs Mississippi State	49	12	61	5-11	0-0	1 0-0	2-0	2	2	0	4-4	0	0	0	31
GEORGIA	48	18	66	10-63	7-59	3 3-0	1-0	28	6	0	3-3	0	0	0	30
atTexas	36	26	62	4-13	1-2	0 0-0	3-36	5	4	0	1-1	0	0	0	15
GEORGIA	26	42	68	6-18	2-10	0 1-0	1-8	8	3	0	4-4	0	0	0	34
vs Florida	32	40	72	4-20	2-16	0 0-0	3-62	4	3	0	2-2	0	0	0	20
GEORGIA	38	26	64	6-21	1-6	0 0-0	1-13	4	1	0	1-1	0	0	0	10
at Ole Miss	42	22	64	9-49	5-40	4 2-0	1-10	5	5	0	1-1	0	0	0	28
GEORGIA															
vs. Tennessee															
GEORGIA															
vs. UMass															
GEORGIA															
vs. Georgia Tech															



No. 3/2 No. 7/7 GEORGIA TENNESSEE 2024 SEASON - WEEK TWELVE SANFORD STADIUM



 (\mathbf{C})

Athens, Ga. // Nov. 16, 2024 // 7:30 p.m. ET

SCORE BY QUARTER	1ST	2ND	3RD	4TH	ОТ	TOTAL
GEORGIA	48	69	77	81	_	275
TENNESSEE	85	91	95	61	6	338

OFFENSE	GEORGIA BULLDOGS	TENNESSEE
Average Points Per Game	30.6	37.6
First Downs	188	213
RUSHING YARDS	1117	2116
Number of Rushing Plays	269	420
Average Yards Per Rush	4.2	5
Average Rushing Yards Per Game	124.1	235.1
PASSING YARDS	2578	2128
Number of Passing Plays	333	255
Average Yards Per Completion	11.7	12.8
Average Passing Yards Per Game	286.4	236.4
TOTAL OFFENSIVE YARDS	3695	4244
AVERAGE YARDS PER GAME	410.6	471.6
Average Kickoff Return	14.3	23.4
Average Punt Return	8.2	14.7
Third Down Conversions	44 of 114 (39%)	60 of 136 (44%)

DEFENSE	GEORGIA BULLDOGS	TENNESSEE
Average Points Per Game	18.4	12.6
First Downs Allowed	152	146
RUSHING YARDS ALLOWED	998	900
Number of Rushing Plays	298	322
Average Yards Per Rush	3.3	2.8
Average Rushing Yards Per Game	110.9	100
PASSING YARDS ALLOWED	1760	1544
Number of Passing Plays	269	256
Average Yards Per Completion	11.4	10.7
Average Passing Yards Per Game	195.6	171.6
OPPONENTTOTAL OFFENSIVE	2758	2444
OPPONENT AVERAGE YARDS PER GAME	306.4	271.6
Opponent Average Kickoff Return	17.5	12.3
Opponent Average Punt Return	-1.6	8.3
Opponent Third Down Conversions	34 of 119 (29%)	30 of 124 (24%)

MISCELLANEOUS	GEORGIA BULLDOGS	TENNESSEE
Time of Possession	30:53 (29:07 Opp.)	29:46 (30:13 Opp.)
Penalties	59 – 575 Yards	70 – 587 Yards
Fumbles – Lost	11 – 3	12 - 6
Opponent Fumbles — Lost	11 - 6	20 - 8
Interceptions Caught	6	8
Interceptions Thrown	12	6
TURNOVER MARGIN	-3	+4

No. 1 GEORGIA 34, No. 14 CLEMSON 3 Aug. 31, 2024 • Mercedes-Benz Stadium • Atlanta

ATLANTA, Ga. — Led by a stifling performance from its defense, the top-ranked Georgia football team opened its 2024 season Saturday with a dominant 34-3 win over No. 14 Clemson in the Aflac Kickoff Game in front of a sellout crowd of 78,827 inside Mercedes-Benz Stadium and a national audience on ABC.

The Bulldogs (1-0) were leading 20-3 in the fourth quarter when quarterback Carson Beck hit sophomore wide receiver London Humphreys for a 40-yard touchdown to lift much of the crowd of 78,827 to its feet and blow the game open with 9:57 remaining. Beck finished 23 of 33 passing for 278 yards and two touchdowns, the Georgia offense racked up 447 yards, and the Bulldog defense, which got an interception from safety Malaki Starks in the fourth quarter, held the Tigers (0-1) to just 188 yards.

The Bulldogs opened their season with a win for the 11th year in a row. In 2021, the Bulldogs pulled out a 10-3 win over the Tigers in Charlotte, N.C., to open the season. Not unlike that defense-dominated matchup, neither offense got much going early in this year's meeting, and the game was scoreless after the opening quarter. In the second, Georgia's offense continued what became a methodical, 12-play drive that ended with a 30-yard Peyton Woodring field goal and a 3-0 lead.

Later in the second, Woodring blasted a career-long 55-yard field goal to make it 6-0 Georgia with 4:16 to play in the quarter.

Georgia got the ball to start the second half and quickly went to work. Receiver Arian Smith ran the ball for seven yards on first down and then had a 32-yard reception on the next play. Wideout Dillon Bell ran for 27 yards up the left side, and soon after, Beck hit receiver Colbie Young for a seven-yard touchdown and a 13-0 lead with 12:01 to play in the third.

Clemson put together its best drive on the ensuing possession and had a first down at the Georgia 7. But the Bulldogs held the Tigers to a 26-yard Nolan Hauser field goal that cut the Georgia lead to 13-3 with 6:34 to go in the third quarter.

The Bulldogs responded with another touchdown drive. This one began with a short pass from Beck to tailback Nate Frazier that led to a 24yard gain — and ended with a 1-yard Frazier run for the score and a 20-3 lead with 3:15 remaining in the quarter. Georgia also got a 23-yard completion from Beck to wideout London Humphrey on third-and-10 to keep the drive going.

Early in the fourth, Beck found Humphrey for the 40-yard score that made it 27-3. Later in the period, after Starks' interception, Cash Jones ran the ball in from the 15 to push the lead to 34-3. Linebacker Jalon Walker led the defense with six tackles, including 1.5 sacks.

Coach Kirby Smart said...

"Anytime you play in Atlanta in this facility and it's part of a title-sponsor game where you're playing another top-15, top-20 (team), to me it feels like a playoff game. It's a great way to try to assess where you are as a team."



Freshman Nate Frazier ran for 83 yards and scored on a 1-yard run.

SCORING SUMMARY

Clemson (0-1)	0	0	3	0	=	3
Georgia (1-0)	0	6	14	14	=	34

UGA - Woodring 30 field goal, 8:49, 2Q

UGA - Woodring 55 field goal, 4:16, 2Q

UGA - Young 7 pass from Beck (Woodring kick), 12:01, 3Q

CLEM - Hauser 26 field goal, 6:34, 3Q

UGA - Frazier 1 run (Woodring kick), 3:15, 3Q

UGA - Humphreys 40 pass from Beck (Woodring kick), 9:57, 4Q

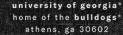
UGA - Jones 15 rush (Woodring kick), 6:09, 4Q

Weather: Indoors

GAME STATISTICS

			(CLEM	UGA
First Downs				13	19
Rushing: AttYards				23-46	27-169
Passing: CompAttYds-I	nt		18-29-	142-1	
23-33-278-0					
Total Plays-Total Net Yards	5		5	2-188	60-447
Fumbles: Number-Lost				0-0	0-0
Penalties: Number-Yards				3-15	7-70
Punts: Number-Yards (Avg			7-302	(43.1) 4-1	92 (48.0)
Kickoff Returns: Number-Y	ards (Avg	g.)		9 (19)	0-0 (0)
Time of Possession				27:18	32:42
Third Down Conversions			-	of 13	4 of 11
Fourth Down Conversions				0 of 1	0-0
Sacks By: Number-Yards				1-4	2-14
	VIDU/				
Rushing	Att.	Yds.	TD	Long	
CLEM - Phil Mafah	16	59	0	9	
UGA - Nate Frazier	11	82	1	40	
Passing	Cmp.	Att.	Yds.	TD	
CLEM - Cade Klubnik	18	29	142	0	
UGA - Carson Beck	23	33	278	2	
Receiving	Rec.	Yds.	TD	Long	
CLEM - Antonio Williams	6	76	0	36	
UGA - Arian Smith	5	56	0	32	
Punting	No.	Yds.	Avg.	Long	
CLEM - Aidan Swanson	7	302	43.1	54	
UGA - Brett Thorson	4	192	48.0	57	
Tackles	UT	AT	Tot.		
CLEM - Wade Woodaz	7	1	8		
UGA - Jalon Walker	3	3	6		

- With the win, Georgia has won 11 straight season-openers and 40 consecutive regular-season games, a run that began in 2020. The Bulldogs have won 47 of their last 49 games.
- Linebacker Jalon Walker's six tackles led a group of 13 Bulldogs with at least two stops. Walker also led the defense with 1.5 sacks, while linebacker Mykel Williams had a team-high 2.0 tackles for loss.
- Malaki Starks' leaping fourth-quarter interception was the sixth of his career and looked almost exactly like his interception against Oregon in the 2021 Aflac Kickoff Game at Mercedes-Benz Stadium.
- Arian Smith led a large group of pass-catchers with a career-high five receptions for 56 yards. Nine different Bulldogs had at least one catch and eight caught at least two.
- Running back Brandon Robinson, in his first game since the 2022 College Football Playoff National Championship Game on Jan. 9, 2023, got the start in the backfield for Georgia. Robinson suffered a season-ending ruptured patella tendon less than two weeks before the 2023 opener. In his return, Robinson had seven carries for 12 yards.
- The captains for the Clemson game were quarterback Carson Beck, offensive lineman Tate Ratledge, Starks and Williams. All four were among Georgia's conference-leading 15 preseason All-SEC selections.
- Former Georgia coach Mark Richt gave the invocation on the field prior to kickoff Saturday, while legendary kicker Kevin Butler was the Bulldogs' honorary captain.



No. 1 GEORGIA 48, TENNESSEE TECH 3

Sept. 7, 2024 • Dooley Field at Sanford Stadium • Athens

ATHENS, Ga. — Led by five touchdown passes from quarterback Carson Beck, the top-ranked Georgia football team earned its 26th consecutive win at Sanford Stadium on Saturday, routing Tennessee Tech 48-3 in the Bulldogs' home opener. The victory, in front of a crowd of 93,033 and a national audience on SEC Network+.

Beck completed his first 11 passes, for 111 yards, and threw three touchdown passes in the first half. Beck sat out much of the second half after the game was a runaway, ending up 18 of 25 passing for 242 yards and five touchdowns. Beck is the eighth Georgia passer to throw five TD passes in a game.

While the Georgia (2-0) offense piled up 498 yards, averaging 8.2 yards per play, the Bulldog defense held the Golden Eagles (0-2) to 134 yards of total offense and just 2.8 yards per play. Tech's only points came on a 32-yard field goal on the game's final play.

On Tech's first play from scrimmage, the Golden Eagles were stopped for a four-yard loss. The first time a Georgia player got his hands on the ball was when Anthony Evans III returned the Golden Eagles' first punt, going 46 yards down to the Tech 22-yard line. On the Bulldogs' first offensive play, Beck hit wide receiver Dillon Bell on the left edge of the end zone for a touchdown and a 7-0 lead less than three minutes into the game.

After the Bulldog defense forced another punt, the Georgia offense kept rolling. On third-and-11 at the UGA 41, Beck hit Oscar Delp for 13 yards. On the next play, Beck hit Dominic Lovett for 12, followed by a 14-yard completion to Arian Smith. A short pass to Brandon Robinson on the next play resulted in a 14-yard gain, and on first-and-goal at the 6, Beck connected with Colbie Young for a six-yard touchdown and a 14-0 lead.

The Bulldogs later got a 27-yard Peyton Woodring to push their lead to 17-0 with 11:45 to play in the half. And just before halftime, Georgia took a 24-0 lead after Beck hit Lovett for a 10-yard touchdown.

Georgia got the ball to open the second half, and soon another Beck pass was in the air for a touchdown. This time, on first down at the 50, Beck lofted one deep to Smith for the 50-yard score and a 31-0 lead.

Tech fumbled on its next drive, the game's first turnover, and safety Dan Jackson recovered the loose ball at the 27. Soon after, following a penalty, Beck lofted an easy pass to an open Lawson Luckie on the left side for a 37-yard touchdown and a 37-0 lead.

Gunner Stockton took over at quarterback midway through the third quarter and led the Bulldogs on another touchdown drive, with Branson Robinson scoring on a 13-yard rush. Stockton finished the game 10 of 12 passing for 90 yards. Woodring kicked a 32-yard field goal with 3:07 remaining in the game to make it 48-0 Bulldogs.

Coach Kirby Smart said...

"It's awesome being home. Every time you walk into Sanford Stadium and see it packed — I give our fans credit, they were in the heat, they fought the heat and came and were loud, especially early. I think it was good entertainment; we scored on that first play on offense and got things rolling in the first half. I was proud of our fans."



Carson Beck threw five touchdown passes against Tennessee Tech.

SCORING SUMMARY

Tennessee Tech (0-2)	0	0	0	3	=	3
Georgia (2-0)	14	10	21	3	=	48

- UGA Bell 22 pass from Beck (Woodring kick), 12:27, 1Q
- UGA Young 6 pass from Beck (Woodring kick),6:37,1Q
- UGA Woodring 27 field goal, 11:45, 2Q
- UGA Lovett 10 pass from Beck (Woodring kick), 1:11, 2Q
- UGA Smith 50 pass from Beck (Woodring kick), 12:54, 3Q
- UGA Robinson 13 rush (Woodring kick), 6:46, 3Q
- UGA Woodring 32 field goal, 3:09, 4Q

TECH - Olsen 32 field goal, 0:00, 4Q

Weather: Sunny, 86 degrees, wind 4 W

GAME STATISTICS

	TECH	UGA
First Downs	9	27
Rushing: AttYards	40-116	24-166
Passing: CompAttYds-Int	5-8-18-0	28-37-332-0
Total Plays-Total Net Yards	48-134	61-498
Fumbles: Number-Lost	2-1	0-0
Penalties: Number-Yards	5-51	8-85
Punts: Number-Yards (Avg.)	8-315 (39.4)	1-55 (55.0)
Kickoff Returns: Number-Yards (Ave	g.) 0-0 (0)	0-0 (0)
Time of Possession	28:35	31:25
Third Down Conversions	3 of 12	4 of 9
Fourth Down Conversions	1 of 1	1 of 2
Sacks By: Number-Yards	1-7	3-23

INDI	VIDU	AL LE	ADER	25
Rushing	Att.	Yds.	TD	Long
TECH - Aidan Littles	6	45	0	26
UGA - Trevor Etienne	5	78	0	45
Passing	Cmp.	Att.	Yds.	TD
TECH - Jordyn Potts	5	8	18	0
UGA - Carson Beck	18	25	242	5
Receiving	Rec.	Yds.	TD	Long
TECH - Tremel Jones	2	5	0	9
UGA - Arian Smith	4	73	1	50
Punting	No.	Yds.	Avg.	Long
TECH - Spencer Ashby	8	315	39.4	46
UGA - Brett Thorson	1	55	55.0	55
Tackles	UT	AT	Tot.	
TECH - Kalvyn Crummie	4	2	6	
UGA - CJ Allen	3	2	5	

- The win was Georgia's 26th in a row at Sanford Stadium and the Bulldogs' 41st straight regular-season victory — both are the most in program history and are the longest active streaks among all FBS teams. Georgia has now won 48 of its last 50 games.
- Georgia's 2024 senior class is now 44-2, including a 38-0 record in the regular season. This year's seniors are chasing the all-time mark set by the Class of 2023, which went 50-4 overall, won two national titles, an SEC crown, and went 6-0 in bowl/CFP games.
- In his first appearance as a Bulldog, running back Trevor Etienne rushed for 78 yards on five carries, including a 45-yarder, and caught two passes for 14 yards. As a group, Georgia's backs rushed for 166 yards on 24 attempts.
- This was Georgia's third win over Tennessee Tech in three meetings. The Bulldogs won 67-0 in 1943 and 38-0 in 2009.
- During a timeout in the opening quarter, longtime Georgia Director of Sports Communications Claude Felton, who retired in January after 45 years on the job, was recognized on the field. Saturday also marked the debut of the Dooley Field at Sanford Stadium Press Box, which has a floor honoring Felton and one honoring his predecessor, Dan Magill.
- The captains were offensive lineman Xavier Truss, running back Cash Jones, nose guard Nazir Stackhouse and linebacker Chaz Chambliss.
 The Bulldogs won the toss and elected to defer to the second half.

No. 1 GEORGIA 13, KENTUCKY 12 Sept. 14, 2024 • Kroger Field • Lexington, Ky.

LEXINGTON, Ky. — The top-ranked Georgia football team scratched and clawed its way to a 13-12 win over Kentucky in the Bulldogs' SEC opener Saturday night in front of a crowd of 61,663 at Kroger Field and a national television audience on ABC. Down 9-3 in the third quarter of a game dominated by the defenses, the Bulldogs got a 30-yard Peyton Woodring field goal and a three-yard Branson Robinson touchdown to take the lead for good.

The win is Georgia's 42nd in a row during the regular season, 28th straight in SEC regular-season games, and the program's 15th straight over Kentucky. Georgia had just 63 yards of offense in the first half before finding some rhythm and hitting some big plays in the second to finish with 262.

Georgia's defense held Kentucky to 284 yards, 3.9 yards per play, and forced a turnover that led to a Bulldog field goal. Cornerback Daylen Everette led the defense with eight tackles, including six solo. Eleven Bulldogs had at least four stops.

Kentucky took a 3-0 lead on a school-record 55-yard Alex Raynor field goal with 2:45 left in the opening quarter. The field goal marked the first firsthalf points that the Bulldogs had allowed this season.

In the second quarter, consecutive 15-yard penalties on Georgia's defense, plus a 15-yard Brock Vandagriff run on third-and-12, put the Wildcats in Georgia territory. A Tyrion Ingram-Dawkins sack led to a six-yard loss. On the next play, Raylen Wilson sacked and stripped Vandagriff, and Damon Wilson II recovered the ball for Georgia at the Kentucky 23.

The turnover led to a 34-yard Woodring field goal, tying the game 3-3 with 3:48 to play in the half. The Wildcats answered with a drive inside the Georgia 20 and another Raynor field goal, this one a 32-yarder that put Kentucky ahead 6-3 at the half.

The Wildcats got the ball to start the second half and drove down to the Bulldog 22 before having to settle for a 40-yard Raynor field goal that pushed the Kentucky lead to 9-3.


Georgia's offense had its best drive of the game on the ensuing possession, with Beck completing a 33-yard pass to Lovett, followed soon after by a 20-yard completion to Dillon Bell. However, the Bulldogs eventually had to settle for a 30-yard Woodring field goal.

The Bulldog defense forced a three-and-out on Kentucky's next drive, and the offense took over at the Georgia 32. Trevor Etienne touched the ball on five straight plays on the drive, resulting in 49 yards, and Robinson ran the ball in from the 3 for a touchdown and the Bulldogs' first lead of the game, 13-9, with 12:20 to play.

Kentucky answered with an 11-play drive that resulted in a 51-yard Raynor field goal, cutting the Bulldog lead to 13-12 with 8:01 remaining. Neither team was able to produce any points after that.

Coach Kirby Smart said...

"I don't know that we can rest and recover (next week). I mean, that's what people think bye weeks mean. We've got to find a way to improve and get better. You know, we were really beat up coming into this game, specifically at one position (defensive line), and it was a really tough week for us.'



Damon Wilson II recovered a fumble in the second guarter of the Bulldogs' 15th straight win over Kentucky. (Conor Dillon/UGAAA)

SCORING SUMMARY

Georgia (3-0, 1-0)	0	3	3	7	=	13
Kentucky (1-2, 0-2)	3	3	3	3	=	12

UK - Raynor 55 field goal, 2:45, 1Q UGA - Woodring 34 field goal, 3:48, 2Q UK - Raynor 32 field goal, :05, 2Q UK - Raynor 40 field goal, 9:03, 3Q UGA - Woodring 30 field goal, 3:52, 3Q UGA - Robinson 3 rush (Woodring kick), 12:20, 4Q UK - Raynor 51 field goall, 8:01, 4Q

Weather: 79 degrees, clear, wind East 6 mph

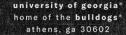
GAME STATISTICS

	UGA	UK
First Downs	12	23
Rushing: AttYards	30-102	45-170
Passing: CompAttYds-Int	15-24-160-0	14-27-114-0
Total Plays-Total Net Yards	54-262	73-284
Fumbles: Number-Lost	3-0	3-1
Penalties: Number-Yards	9-85	4-23
Punts: Number-Yards (Avg.)	6-297 (49.5)	4-154 (38.5)
Kickoff Returns: Number-Yards (A	Avg.) 0-0 (0)	1-17 (17.0)
Time of Possession	24:58	35:02
Third Down Conversions	5-13	9-16
Fourth Down Conversions	0-0	0-0
Sacks By: Number-Yards	3-42	0-0

INDI\	/IDU	AL LE	ADER	25
Rushing	Att.	Yds.	TD	Long
UGA - Trevor Etienne	19	79	0	17
UK - D. Sumo-Karngbaye	22	98	0	12
Passing	Cmp.	Att.	Yds.	TD
UGA - Carson Beck	15	24	160	0
UK - Brock Vandagriff	14	27	114	0
Receiving	Rec.	Yds.	TD	Long
UGA - Dominic Lovett	6	89	0	33
UK - Barion Brown	3	34	0	18
Punting	No.	Yds.	Avg.	Long
UGA - Brett Thorson	6	297	49.5	58
UK - Wilson Berry	4	154	38.5	41
Tackles	UT	AT	Tot.	
UGA - Daylen Everette	6	2	8	
UK - Zion Childress	5	1	6	

Worth Noting...

- · The Bulldogs were held to three first downs and 63 total yards in the first half, their lowest yardage output in an opening half since 2009. The offense produced some big plays (and 199 yards) in the second half, including a pair of 33-yard completions to Dominic Lovett. Lovett led all receivers with six catches for 89 yards.
- · Facing off against his former (and hometown) team, Kentucky quarterback Brock Vandagriff threw for 114 yards and ran for 26. Georgia sacked Vandagriff three times and forced a fumble on two of them, one of which the Bulldogs recovered and led to a field goal in the second quarter.
- Eight Bulldogs had at least five tackles, led by cornerback Daylen Everett and safety Malaki Starks with eight each. Georgia's defense has yet to allow a touchdown through three games.
- After punting a total of five times in Georgia's first two games, Brett Thorson punted six times against Kentucky. He averaged 49.5 yards per boot, with a long a 58. Seven of Thorson's 11 punts this season have been downed inside the opponent's 20-yard line.
- Not only has Georgia won 15 straight games against Kentucky, the Bulldogs have also won eight in a row in the Wildcats' stadium. Georgia is 22-4 all-time at Kroger Field.
- The captains against Kentucky were linebacker Smael Mondon Jr., safety Malaki Starks, running back Trevor Etienne and offensive lineman Tate Ratledge. Kentucky won the toss and deferred to the second half.



No. 4 ALABAMA 41, No. 2 GEORGIA 34 Sept. 28, 2024 • Bryant-Denny Stadium • Tuscaloosa, Ala.

TUSCALOOSA, Ala. — The No. 2-ranked Georgia football team suffered its first regular-season defeat since 2020 on Saturday night, falling 41-34 to No. 4 Alabama in a wild game in front of a crowd of 100,077 at Bryant-Denny Stadium and a national audience on ABC.

The Crimson Tide jumped out in front early with three first-quarter touchdowns, forcing the Bulldogs to play catch-up. Despite outscoring the Tide 27-11 in the second half, and briefly taking the lead late in the fourth quarter, the Bulldogs came up short in the end.

In a game with more than 1,000 yards of offense, Alabama finished with 547, while Georgia gained 519. Georgia's defense had allowed just 18 points on six field goals coming into the game, and the offense had zero turnovers through three games before committing four Saturday.

Quarterback Jalen Milroe scored on a seven-yard run for a Tide 7-0 lead with 10:11 left in the first quarter. Alabama went ahead 14-0 on a Milroe 16-yard touchdown pass to Jamarion Miller.

The Bulldogs' next drive ended when Domani Jackson intercepted a Carson Beck pass in Georgia territory and returned it to the UGA 22. Three plays later, Germie Bernard ran for a seven-yard touchdown and a 21-0 lead. Alabama scored again on its next drive when Milroe got free on fourth-and-1 and ran 36 yards for the touchdown and a 28-0 lead.

The Bulldog offense got going on its next possession, scoring on Trevor Etienne's seven-yard run to cut the lead to 28-7 with 6:43 left in the half. Alabama's final points of the half came on a safety, pushing the lead to 30-7 at halftime.

The Bulldogs cut Alabama's lead to 30-15 with 5:06 left in the third on a 12-yard touchdown catch by Arian Smith. Georgia converted two fourthdown plays on the drive and drew a penalty on Alabama on a third attempt. Beck hit Lawson Luckie in the end zone to convert the two-point attempt.

Alabama's Graham Nicholson kicked a 28-yard field goal with 1:23 to play in the third to push the Tide's lead to 33-15. Georgia cut the lead to 33-21 with 9:46 left in the game when Beck hit Luckie for an eight-yard touchdown.

Two big completions got the Bulldogs to the Tide 1 on their next drive. Beck connected with Cash Jones for a 30-yard gain, followed immediately by a 47-yard strike to Smith. Two plays later, Dillon Bell ran the ball in for a three-yard touchdown, trimming Alabama's lead to 33-27 with 5:39 to go.

Georgia's defense forced Alabama to punt on its next drive and the Bulldogs got the ball back at their 33 with a chance for the lead with 2:42 remaining. And on the first play, Beck hit Bell down the middle for a 67-yard touchdown to take a 34-33 lead with 2:31 remaining.

But the lead was short-lived. On the first play of Alabama's ensuing drive, Milroe connected with Ryan Williams for a 75-yard touchdown, and a successful two-point conversion made it 41-34 Tide with 2:18 to play.

Georgia had one last possession and drove into Alabama territory. On fourth-and-8 at the Tide 34, Beck hit Luckie for 14 yards to the 22. Beck's next pass was intercepted in the end zone with 43 seconds left.

Coach Kirby Smart said...

"In the second half, we played some tighter coverage. We made some stops. We possessed the ball on offense. When you make stops, you give yourself a chance."



Dan Jackson had a career-high 10 tackles and an interception.

SCORING SUMMARY

Georgia (3-1, 1-1)	0	7	8	19	=	34
Alabama (4-0, 1-0)	21	9	3	8	=	41

BAMA - Milroe 7 rush (Nicholson kick), 10:11, 1Q

BAMA - Miller 16 pass from Milroe (Nicholson kick), 4:39, 1Q

BAMA - Bernard 7 rush (Nicholson kick), 2:21, 1Q

BAMA - Milroe 36 rush (Nicholson kick), 12:24, 2Q

UGA - Etienne 7 rush (Woodring kick), 6:43, 2Q

BAMA - Safety, 1:39, 2Q

UGA - Smith 12 pass from Beck (Luckie pass from Beck), 5:06, 3Q

BAMA - Nicholson 28 field goal, 1:23, 3Q

UGA - Luckie 8 pass from Beck (pass failed), 9:46, 4Q

UGA - Bell 3 rush (Woodring kick), 5:39, 4Q

UGA - Bell 67 pass from Beck (run failed), 2:31, 4Q

BAMA - Williams 75 pass from Milroe (Bernard pass from Milroe), 2:18, 4Q

Weather: 71 degrees, clear and calm

GAME STATISTICS

	UGA	BAMA
First Downs	25	21
Rushing: AttYards	26-80	32-173
Passing: CompAttYds-Int	27-50-439-3	27-33-374-1
Total Plays-Total Net Yards	76-519	65-547
Fumbles: Number-Lost	3-1	1-0
Penalties: Number-Yards	6-50	10-90
Punts: Number-Yards (Avg.)	3-140 (46.7)	5-217 (43.4)
Kickoff Returns: Number-Yards (Av	/g.) 3-69 (23.0)	4-54 (13.5)
Time of Possession	27:26	32:34
Third Down Conversions	3 of 15	3 of 11
Fourth Down Conversions	5 of 5	1 of 2
Sacks By: Number-Yards	0-0	3-22

INDIVIDUAL LEADERS

Rushing	Att.	Yds.	TD	Long			
UGA - Trevor Etienne	12	55	1	12			
BAMA - Jalen Milroe	16	117	2	36			
Passing	Cmp.	Att.	Yds.	TD			
UGA - Carson Beck	27	50	439	3			
BAMA - Jalen Milroe	27	33	374	2			
Receiving	Rec.	Yds.	TD	Long			
UGA - Arian Smith	6	132	1	47			
BAMA - Ryan Williams	6	177	1	75			
Punting	No.	Yds.	Avg.	Long			
UGA - Brett Thorson	3	140	46.7	56			
BAMA - James Burnip	5	217	43.4	48			
Tackles	UT	AT	Tot.				
UGA - Dan Jackson	6	4	10				
BAMA - Deontae Lawson	7	3	10				

- The loss snapped a run of 42 consecutive regular-season wins, as well as 28 straight in SEC regular-season games, for the Bulldogs. Georgia's last regular-season loss came against Florida on Nov. 7, 2020. The game was the first regular-season loss for Georgia's 2024 senior class, which is now 45-3 overall and 39-1 in the regular season.
- After getting behind 28-0 and trailing 30-7 at halftime, the Bulldogs outscored Alabama 27-11 in the second half.
- Georgia and Alabama combined for more than 1,000 yards of offense, with the Tide gaining 547 and Georgia getting 519 after being held to just 153 in the first half.
- The Bulldogs had two receivers finish with at least 100 yards: Arian Smith caught six passes for a career-high 132 and Dillon Bell had five receptions for a career-high 100.
- Six Georgia defenders had at least five tackles, led by Dan Jackson's career-high 10 and Malaki Starks' eight. Jackson also intercepted the third pass of his career.
- The captains for the game were quarterback Carson Beck, running back Trevor Etienne, linebacker Jalon Walker and safety Malaki Starks. Georgia won the toss and deferred to the second half.

No. 5 GEORGIA 31, AUBURN 13 Oct. 5, 2024 • Dooley Field at Sanford Stadium • Athens

ATHENS, Ga. — Trevor Etienne rushed for two touchdowns, Carson Beck threw for two more, and the No. 5-ranked Georgia football team earned its eighth straight win over Auburn, 31-13, in front of a sellout, homecoming crowd of 93,033 at Sanford Stadium and a national audience on ABC.

Georgia finished with 381 yards, while the Tigers gained 337. Georgia now leads the all-time series with Auburn 65-56-8. Beck completed 23 of 29 passes for 240 yards and the two touchdowns, while Etienne did it all, rushing 16 times for 88 yards and the two TDs and catching six passes for 36. Defensive end Tyrion Ingram-Dawkins had a pair of sacks to help pace the strong showing from the defense.

The Bulldog offense got the scoring started with an 11-play, 75-yard drive that ended with an Etienne two-yard rush up the middle for a touchdown and a 7-0 lead with 6:24 remaining in the first quarter. Etienne had three rushes and two receptions on the drive, including a nine-yarder on a screen pass down to the 1-yard line.

The Tigers drove deep into Georgia territory on their next possession and had a first down at the 12. On third-and-6 at the 8, defensive end Mykel Williams tackled Thorne for a 1-yard loss. Auburn's Towns McGough kicked a 27-yard field goal to cut the Georgia lead to 7-3.

The second quarter was scoreless until the Bulldogs got the ball back with 1:02 on the clock. On first down at the Auburn 49, Beck hit Dominic Lovett for eight yards, followed by a one-yard completion to Etienne. On the next play, Etienne got loose on the right side for a 23-yard gain to the Tiger 17. Two plays later, Beck found Lovett on the left hash for an 11-yard touchdown, and a 14-3 lead.

Auburn managed to complete a couple of passes to get into field-goal range before halftime, and McGough's 54-yard attempt as time expired was blocked by safety Dan Jackson.

With 9:45 left in the third, Tigers running back Jarquez Hunter got free around the right side and went 38 yards for a touchdown, cutting the UGA lead to 14-10. But the game got no closer.

Georgia ran the ball on nine of 12 plays on the ensuing drive and scored a touchdown on Etienne's one-yard plunge. The back's second TD of the game pushed the Bulldogs' lead to 21-10 with 3:50 to play in the third.

Auburn got aggressive on its next possession and went for it on fourth and-1 at its 44-yard line. A Thorne run play was blown up from the start and linebacker Raylen Wilson got the tackle for a loss of four at the 40. Georgia took advantage of the great field position and later scored on a three-yard pass from Beck to Bell, making it a 28-10 game with 12:34 remaining.

The Tigers cut the lead to 28-13 with 7:38 left on McGough's 26-yard field goal. Auburn had a first-and-goal at the 10 but the Bulldog defense kept them out of the end zone. Kicker Peyton Woodring added a bit of insurance with a 47-yard field goal with 1:50 to make it 31-13.

Coach Kirby Smart said...

"I thought the run game was good for us. I thought we were really close to hitting those explosives, and I feel like we left more out there. We have good backs. ... A couple of those times I thought we could cash them in, but we did make a lot of plays in the run game."



Dillon Bell (86) caught a 3-yard touchdown in the fourth quarter.

SCORING SUMMARY

Auburn (2-4, 0-3)	3	0	7	3	=	13
Georgia (4-1, 2-1)	7	7	7	10	=	31

UGA - Etienne 2 rush (Woodring kick), 6:24, 1Q

AUB - McGough 27 field goal, :56, 1Q

UGA - Lovett 11 pass from Beck (Woodring kick), :17, 2Q

AUB - Hunter 38 rush (McGough kick), 9:45, 3Q

UGA - Etienne 1 rush (Woodring kick),3:50, 3Q

UGA - Bell 3 pass from Beck (Woodring kick), 12:34, 4Q

AUB - McGough 26 field goal, 7:38, 4Q

UGA - Woodring 47 field goal, 1:50, 4Q

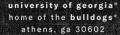
Weather: 82 degrees, sunny, wind 7 mph NE

GAME STATISTICS

	AUB	UGA
First Downs	18	21
Rushing: AttYards	31-137	37-141
Passing: CompAttYds-Int	16-27-200-0	23-29-240-0
Total Plays-Total Net Yards	58-337	66-381
Fumbles: Number-Lost	0-0	0-0
Penalties: Number-Yards	5-25	7-85
Punts: Number-Yards (Avg.)	3-119 (39.7)	3-127 (42.3)
Kickoff Returns: Number-Yards (A	vg.)5-102 (20.4)	2-25 (12.5)
Time of Possession	28:32	31:28
Third Down Conversions	4 of 13	7 of 13
Fourth Down Conversions	1 of 3	2 of 2
Sacks By: Number-Yards	2-16	3-19

INDI	VIDU	AL LE	ADER	15
Rushing	Att.	Yds.	TD	Long
AUB - Jarquez Hunter	13	91	1	38
UGA - Trevor Etienne	16	88	2	23
Passing	Cmp.	Att.	Yds.	TD
AUB - Payton Thorne	16	27	200	0
UGA - Carson Beck	23	29	240	2
Receiving	Rec.	Yds.	TD	Long
AUB - K. Lambert-Smith	7	95	0	23
UGA - Trevor Etienne	6	36	0	9
Punting	No.	Yds.	Avg.	Long
AUB - Oscar Chapman	3	119	39.7	46
UGA - Brett Thorson	3	127	42.3	44
Tackles	UT	AT	Tot.	
AUB - Dorian Mausi	6	2	8	
UGA - Dan Jackson	7	0	7	

- Trevor Etienne led the Bulldogs in rushing and receptions. On the ground, the running back had 16 carries for 88 yards and two touchdowns. Through the air, he caught six passes for 36 yards.
- Twenty Bulldogs had at least one tackle, including seven with three or more stops each. Safeties Dan Jackson and Malaki Starks led the way with seven and six, respectively. Jackson also blocked a 54-yard fieldgoal attempt on the final play of the first half. Georgia's defense held Auburn to a season-low 13 points.
- Saturday's win extended the Bulldogs run of consective wins between the hedges to 27 games, the longest streak in the FBS. It was also Georgia's eighth win in a row over the Tigers.
- With 1:50 to play in the game, kicker Peyton Woodring connected on a 47-yard field goal. The sophomore is 7-for-7 on field-goal attempts this season.
- The Bulldogs had one first-time starter against Auburn, redshirt sophomore center Drew Bobo, the son of John and Alice Sands Offensive Coordinator Mike Bobo.
- Defensive end Tyrion Ingam-Dawkins got the defense off to a good start with a five-yard sack on Auburn's first offensive play. He added another sack later in the first guarter.
- Georgia's captains against Auburn were linebacker CJ Allen, Jackson, offensive lineman Earnest Greene III and wide receiver Dillon Bell. Georgia won the toss and elected to defer to the second half.



No. 5 GEORGIA 41, MISS STATE 31

Oct. 12, 2024 • Dooley Field at Sanford Stadium • Athens

ATHENS, Ga. — Fifth-ranked Georgia amassed 605 yards of offense in a 41-31 win over Mississippi State in front of a sellout crowd of 93,033 at Sanford Stadium and a national audience on SEC Network.

Quarterback Carson Beck threw for a career-high 459 yards and three touchdowns, completing passes to 11 different receivers. Five different Bulldogs caught four or more passes; wideout Arian Smith had five for a career-high 134 yards and a touchdown.

On Georgia's second offensive play, a Beck pass was tipped and intercepted by cornerback Brice Pollock at the UGA 26-yard line. State's Kyle Ferrie later kicked a 47-yard field goal to put MSU ahead 3-0.

Georgia answered with a 10-play drive that ended with a 45-yard Peyton Woodring field goal to tie the game. Woodring later added a 32-yarder in the second quarter.

After the defense got another quick stop — State had a total of seven yards after three possessions — Georgia's offense drove 81 yards for the game's first touchdown. Branson Robinson put Georgia up 10-3 with a 5-yard run with 2:13 left in the quarter.

State cut the lead to 13-10 on a 24-yard touchdown pass from Michael Van Buren Jr. to Kelly Akharaiyi. Georgia produced some big plays of its own on the ensuing possession, and Beck hit Dillon Bell in the back of the end zone for a 31-yard score and a 20-10 lead.

Later in the second, Beck found Smith down the left hash for a 55-yard gain to the MSU 25. A few plays later, running back Cash Jones caught a direct snap in the backfield, handed the ball off to Beck, and the quarterback then lofted a pass to tight end Oscar Delp for a 17-yard gain to the 1. Tight end Lawson Luckie caught a 1-yard TD pass for a 27-10 lead.

Safety KJ Bolden picked off the first pass of his career on State's final drive of the half, giving UGA the ball at its 19 with 27 seconds left. Woodring attempted a 55-yard field goal as time expired but was wide left.

During the Bulldogs' first drive of the third, Beck hit tight end Ben Yurosek up the left side for a 29-yard gain, and on the next play, Beck found Smith for a 42-yard touchdown and a 34-10 lead.

State answered with a 19-yard rushing touchdown by Johnnie Daniels, cutting Georgia's lead to 34-17 with 8:27 left in the third. After another Beck interception, Van Buren hit running back Davon Booth for a touchdown on fourth-and-goal from the 2.

At the end of the 16-play, 81-yard drive that took 7:26 off the clock, running back Trevor Etienne plowed into the end zone from the 1 to give Georgia a 41-24 lead with 3:33 to play. Beck's 36th completion of the game, a 21-yarder to Bell on the left side to the MSU 4, gave the quarterback a new career-high in passing yardage and tied the school single-game record for completions.

State's final touchdown was a 35-yard completion to Akharaiyi with 1:47 remaining that made it a 41-31 game.

Coach Kirby Smart said...

"We started fast and did some good things. ... I thought we gave them 14 points on defense, and if you take those 14 points away, I feel pretty good about the game. But we absolutely just handed them 14."



Branson Robinson scored on a 5-yard run in the second quarter.

SCORING SUMMARY

Mississippi St. (1-5, 0-3	3) 3	7	14	7	=	31
Georgia (5-1, 3-1)	10	17	7	7	=	41

- MSU Ferrie 47 field goal, 12:05, 1Q
- UGA Woodring 45 field goal,7:09, 1Q
- UGA Robinson 5 rush (Woodring kick), 2:13, 1Q
- UGA Woodring 32 field goal, 10:51, 2Q

MSU - Akharaiyi 24 pass from Van Buren (Ferrie kick), 8:46, 2Q

- UGA Bell 31 pass from Beck (Woodring kick), 6:32, 2Q
- UGA Luckie 1 pass from Beck (Woodring kick), 1:56, 2Q
- MSU Daniels 19 rush (Ferrie kick), 8:27, 3Q

MSU - Booth 2 pass from Van Buren (Ferrie kick), 2:40, 3Q

UGA - Etienne 1 rush (Woodring kick), 3:33, 4Q

MSU - Akharaiyi 35 pass from Van Buren (Ferrie kick), xx, 4Q

Weather: Sunny, 77 degrees, wind 3 west

GAME STATISTICS

<u> </u>		
	MSU	UGA
First Downs	17	28
Rushing: AttYards	26-79	29-146
Passing: CompAttYds-Int	20-37-306-1	36-48-459-2
Total Plays-Total Net Yards	63-385	77-605
Fumbles: Number-Lost	0-0	1-0
Penalties: Number-Yards	8-65	5-54
Punts: Number-Yards (Avg.)	5-223 (44.6)	1-36 (36.0)
Kickoff Returns: Number-Yards (Avg	.) 0-0	0-0
Time of Possession	26:22	33:38
Third Down Conversions	2-12	5-11
Fourth Down Conversions	3-3	2-2
Sacks By: Number-Yards	0-0	0-0

INDIVIDUAL LEADERS

Rushing	Att.	Yds.	TD	Long			
MSU - Davon Booth	10	32	0	18			
UGA - Anthony Evans	1	52	0	52			
Passing	Cmp.	Att.	Yds.	TD			
MSU - Michael Van Buren	20	37	306	3			
UGA - Carson Beck	36	48	459	3			
Receiving	Rec.	Yds.	TD	Long			
MSU - Kevin Coleman Jr.	8	103	0	42			
UGA - Arian Smith	5	134	1	55			
Punting	No.	Yds.	Avg.	Long			
MSU - Nick Barr-Mira	5	223	44.6	56			
UGA - Brett Thorson	1	36	36.0	36			
Tackles	UT	AT	Tot.				
MSU - Stone Blanton	8	1	9				
UGA - Malaki Starks	7	0	7				

- With the win, Georgia extended its school-record win streak on Dooley Field to 28 games. The Bulldogs haven't lost between the hedges since 2019.
- Not only did Carson Beck throw for a career-high 459 yards, topping the 439 he threw for at Alabama this season, he also tied the Georgia single-game record for completions with 36.
- Kicker Peyton Woodring connected on attempts of 45 and 32 yards, making him 9-for-9 this season, before missing wide left on a 55-yard attempt at the end of the first half.
- This was the 27th meeting between Georgia and Mississippi State, and Georgia's 21st win. Georgia is now 13-2 in the battle of the Bulldogs in Athens, and has won five straight overall in the series.
- The Bulldogs wore green ribbon decals on their helmets to raise awareness that Mental Health Matters in conjunction with Hilinski's Hope, a national organization whose mission is to promote mental health support and suicide prevention for student-athletes.
- Georgia's captains were defensive lineman Nazir Stackhouse, linebacker Chaz Chambliss, running back Cash Jones and wide receiver Arian Smith. Georgia won the toss and deferred to the second half.

No. 5 GEORGIA 30, No. 1 TEXAS 15 Oct. 19, 2024 • DKR-Texas Memorial Stadium • Austin, Texas

AUSTIN, Texas — The fifth-ranked Georgia football team went on the road and knocked off top-ranked Texas, 30-15, in front of a sellout crowd of 105,215 at Darrell K Royal-Texas Memorial Stadium and a national audience on ABC.

The Bulldogs overcame three interceptions by Carson Beck thanks in large part to a defensive effort that largely held one of college football's top offenses — 43.2 points per game coming into the game — in check. Georgia finished with 10 tackles for loss and seven sacks, with linebacker Jalon Walker getting three sacks and a fumble recovery.

Georgia was held to 283 yards of offense and converted just 6 of 17 third-down attempts, but it made enough plays when it had to, including running back Trevor Etienne's three touchdown runs. And kicker Peyton Woodring connected on field goals from 33, 48 and 44 yards. Texas, which was held to 38 yards in the first half, finished with 259.

The win was No. 100 for Kirby Smart, who improved to 100-17 in his ninth season as Georgia's head coach.

Two of Beck's interceptions came in the first quarter, but the UGA defense didn't allow Texas to capitalize. Meanwhile, the Bulldogs forced their own turnover when cornerback Daylen Everette blitzed, sacked quarterback Quinn Ewers, forced a fumble, and recovered it at the Texas 13.

Georgia made the most of the turnover, scoring on a two-yard run by Etienne to take a 7-0 lead with six seconds left in the quarter. Etienne had 33 yards rushing and 23 receiving on seven touches in the opening quarter. Woodring's 33-yard field goal pushed the Bulldogs' lead to 10-0 with 10:46 left in the half.

Everette produced another turnover on Texas' next drive, intercepting Ewers at the Longhorn 34. Three plays later, after a 17-yard completion to Dominic Lovett, Etienne ran the ball in for a 15-yard touchdown. After another defensive stop, Woodring booted a 48-yard field goal to push the lead to 20-0.

Later in the half, Damon Wilson II sacked Arch Manning and forced a fumble that Walker recovered at the Texas 30 with 25 seconds left. Georgia then closed out the half with a 44-yard Woodring field goal to go up 23-0.

The Longhorns' first drive of the second half ended with a two-yard touchdown pass to Isaiah Bond, followed by a successful two-point attempt, cutting the Georgia lead to 23-8. Late in the third, after a controversial UT interception, Ewers hit Jaydon Blue for a 17-yard touchdown, cutting the lead to 23-15.

Georgia's final touchdown came on fourth down at the 1, when Etienne scored to make it 30-15 with 12:04 remaining. The Bulldog defense held off the Longhorns the rest of the way.

Coach Kirby Smart said...

"It's pretty cool to hit that number (100 wins) because when I started I thought that was unreachable, unattainable. Now in 10 years, 9 years, I don't know how many years it is, we get there. It's a credit to this university and the support we have that we've been able to do that."



Jalon Walker led the defense with three sacks and a fumble recovery.

SCORING SUMMARY

Georgia (6-1, 4-1)	7	16	0	7	=	30
Texas (6-1, 2-1)	0	0	15	0	=	15

UGA - Etienne 2 rush (Woodring kick), :06, 1Q

UGA - Woodring 33 field goal, 20:46, 2Q

UGA - Etienne 15 rush (Woodring kick), 8:30, 2Q

UGA - Woodring 48 field goal, 4:43, 2Q

UGA - Woodring 44 field goal, :00, 2Q

UT - Bond 2 pass from Ewers (Bond pass from Ewers), 10:57, 3Q

UT - Blue 17 pass from Ewers (Auburn kick), 2:12, 3Q

UGA - Etienne 1 rush (Woodring kick), 12:04, 4Q

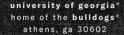
Weather: Clear, 81 degrees

GAME STATISTICS

	UGA	UT
First Downs	14	19
Rushing: AttYards	30-108	27-29
Passing: CompAttYds-Int	23-41-175-3	28-49-230-1
Total Plays-Total Net Yards	71-283	76-259
Fumbles: Number-Lost	0-0	3-3
Penalties: Number-Yards	7-78	8-40
Punts: Number-Yards (Avg.)	4-216 (54.0)	5-219 (43.8)
Kickoff Returns: Number-Yards (A	Avg.) 1-11 (11.0)	2-36 (18.0)
Time of Possession	30:26	29:34
Third Down Conversions	6-17	2-15
Fourth Down Conversions	1-2	1-5
Sacks By: Number-Yards	7-59	1-2

INDI	VIDU	AL LE	ADER	25
Rushing	Att.	Yds.	TD	Long
UGA - Trevor Etienne	19	87	3	18
UT - Quintrevion Wisner	15	52	0	10
Passing	Cmp.	Att.	Yds.	TD
UGA - Carson Beck	23	41	175	0
UT - Quinn Ewers	25	43	211	2
Receiving	Rec.	Yds.	TD	Long
UGA - Arian Smith	6	32	0	21
UT - Jaydon Blue	7	48	1	17
Punting	No.	Yds.	Avg.	Long
UGA - Brett Thorson	4	216	54.0	58
UT - Ian Ratliff	5	219	43.8	52
Tackles	UT	AT	Tot.	
UGA - Jalon Walker	7	0	7	
UT - Michael Taafe	7	2	9	

- Georgia's defense spent a lot of time in Texas' backfield, sacking the quarterback seven times and finishing with 10 tackles for loss. Linebacker Jalon Walker led the way with three sacks, four QB hurries and seven tackles. Defensive lineman Mykel Williams added two sacks and a forced fumble. Cornerback Daylen Everette added a sack, a forced fumble, a fumble recovery, seven tackles and an interception.
- Running back Trevor Etienne paced the Bulldog offense with 110 yards of total offense and three touchdowns. He left his mark on the game early with 33 yards rushing and 23 receiving on seven touches in the opening quarter.
- At halftime, Georgia had 170 yards of offense to just 38 for Texas. The Bulldogs held UT to just 1.1 yards per play in the half and got stops for loss on seven of the Longhorns' 34 offensive plays, with five sacks.
- Georgia has now won 45 of its past 46 games including 31 of its past 32 SEC regular season games. The Bulldogs are 52-3 in their last 55 games. With the latest victory, Georgia's 2024 senior class improves to 48-3 overall and 42-1 in the regular season.
- Punter Brett Thorson averaged 54 yards on four punts, with two returned for minus-9 yards. Georgia has not allowed a positive yard on a return this season.
- Georgia's captains were quarterback Carson Beck, safety Malaki Starks, Walker and Etienne. The Longhorns won the toss and elected to defer to the second half.



No. 2 GEORGIA 34, FLORIDA 20

Nov. 2, 2024 • EverBank Stadium • Jacksonville, Fla.

JACKSONVILLE, Fla. — The No. 2-ranked Georgia football came up with several big plays late in the game to knock off Florida, 34-20, on Saturday afternoon in front of a crowd of 73,607 at EverBank Stadium and a national audience on ABC.

With the game tied 20-20, Georgia quarterback Carson Beck connected with wide receiver Dominic Lovett for a 10-yard touchdown with 4:01 to go. That was followed soon after by an interception by linebacker CJ Allen, and Dwight Phillips, Jr. later scored on a 4-yard run to seal the victory.

The Bulldogs moved the ball all the way down to the Florida 5-yard line on their second drive of the game before having to settle for a 23-yard Peyton Woodring field goal and a 3-0 lead with 2:10 left in the first guarter.

Florida produced the first turnover of the game early in the second quarter, intercepting a Beck pass at the Georgia 43. On the next play, Gator quarterback DJ Lagway hit wideout Aidan Mizell for a 43-yard touchdown and a 7-3 Florida lead with 13:42 left in the half.

The Gators picked off another Beck pass on Georgia's next drive, taking over at the Florida 49. The Gators drove inside the 15 before the Bulldog defense forced them to settle for a 32-yard Trey Smack field goal.

With 43 seconds left in the half, Woodring kicked a 53-yard field goal to cut the Florida lead to 10-6. The Gators, playing with backup quarterback Aidan Warner after Lagway left the game earlier in the quarter with an injury, answered with a 53-yarder from Smack to make it 13-6 Florida at halftime.

The Gators forced another turnover over on Georgia's first drive of the third, intercepting Beck, who was hit as he threw, for the third time. The Bulldog defense forced a quick three-and-out, with cornerback Daylen Everette tackling Warner for a 3-yard loss on third down, to get the ball back.

Georgia then tied things up 13-13 with 7:01 left in the third. Beck completed passes of 9 and 17 yards to Lovett, Dillon Bell ran 33 yards to the Florida 15 and later caught an 11-yard pass to the 2, and Frazier capped the drive with a 2-yard touchdown run.

Florida's next drive ended with a bad snap on a long field-goal attempt, with the Gators losing 31 yards on the play and Georgia taking over at the Florida 36. The Bulldogs then went ahead 20-13 on a 22-yard touchdown catch by Cash Jones out of the backfield.

The Gators tied the game on a 15-yard Ja'Kobi Jackson touchdown run, making it 20-20 with 7:29 remaining. Georgia then drove 75 yards in seven plays and scored on the 10-yard touchdown pass from Beck to Lovett. Earlier in the drive, facing a third-and-7 at the Bulldog 28, Beck connected with Arian Smith for a 34-yard gain to the Gator 38. That was followed by a 21-yard completion to Lawson Luckie down to the 17.

Allen picked off Warner on Florida's next drive, and Phillips ran the ball in soon after to put the game away with 3:03 remaining.

Coach Kirby Smart said...

"The difference in the game was our fans gave us some momentum, gave us some energy there, (and we) had some big defensive stops. Obviously you cannot turn the ball over and beat good teams. And make no mistake about it, Florida's a much improved team."



Dominic Lovett had seven catches for 52 yards and a touchdown.

SCORING SUMMARY

Florida (4-4, 2-3)	0	13	0	7	=	20
Georgia (7-1, 5-1)	3	3	14	14	=	34

UGA - Woodring 23 field goal, 2:10, 1Q

UF - Mizell 43 pass from Lagway (Smack kick), 13:42, 2Q UF - Smack 32 field goal, 7:22, 2Q

UGA - Woodring 53 field goal, :43, 2Q

UF - Smack 53 field goal, :03, 2Q

UGA - Frazier 2 rush (Woodring kick), 7:01, 3Q

UGA - Jones 22 pass from Beck (Woodring kick), 1:20, 3Q

UF - Jackson 15 rush (Smack kick), 7:29, 4Q

UGA - Lovett 10 pass from Beck (Woodring kick), 4:01, 4Q

UGA - Phillips 4 rush (Woodring kick), 3:03, 4Q

Weather: 82 degrees, sunny, wind SW 11 mph

GAME STATISTICS

	UF	UGA
First Downs	13	26
Rushing: AttYards	38-115	33-146
Passing: CompAttYds-Int	9-30-113-1	25-40-309-3
Total Plays-Total Net Yards	68-228	73-455
Fumbles: Number-Lost	2-1	0-0
Penalties: Number-Yards	5-42	5-48
Punts: Number-Yards (Avg.)	8-393 (49.1)	5-210 (42.0)
Kickoff Returns: Number-Yards (A	vg.)2-34 (17.0)	1-4 (4.0)
Time of Possession	26:25	33:30
Third Down Conversions	3-16	4-11
Fourth Down Conversions	2-4	0-0
Sacks By: Number-Yards	2-16	2-10

INDIVIDUAL LEADERS

Rushing	Att.	Yds.	TD	Long
UF - Ja'Kobi Jackson	12	74	1	18
UGA - Nate Frazier	19	82	1	11
Passing	Cmp.	Att.	Yds.	TD
UF - Aidan Warner	7	22	66	0
UGA - Carson Beck	25	40	309	2
Receiving	Rec.	Yds.	TD	Long
UF - Aidan Mizell	4	66	1	43
UGA - Dominic Lovett	7	52	1	17
Punting	No.	Yds.	Avg.	Long
UF - Jeremy Crawshaw	8	393	49.1	59
UGA - Brett Thorson	5	210	42.0	51
Tackles	UT	AT	Tot.	
UF - Trikweze Bridges	4	4	8	
UGA - CJ Allen	3	5	8	

- Georgia has now won 46 of its past 47 games, including 32 of its past 33 SEC regular-season games. The Bulldogs are 53-3 in their last 56 games. With the latest victory, Georgia's 2024 senior class improves to 49-3 overall and 43-1 in the regular season.
- Linebacker CJ Allen led the Bulldogs with eight tackles and picked off the first pass of the sophomore's career. Allen's late INT set up two firsts for freshman running back Dwight Phillips, Jr., who soon after scored his first touchdown, a 4-yarder, on the first carry of his career.
- Another freshman, Nate Frazier, carried the bulk of the load in the rushing attack, gaining 82 yards on 19 carries and scoring on a 2-yard rush to tie the game at 13 in the third quarter.
- This game was the third time this season at the Bulldogs were held to just two field goals in the first half. It also happened in the opener against Clemson and against Kentucky. Georgia won all three games.
- Peyton Woodring is now 14 of 15 on field-goal attempts this season.
- Georgia now leads the all-time series with Florida 57-44-2, including 50-41-2 in Jacksonville. Along with winning four straight in the series, the Bulldogs have won seven of the last eight.
- Georgia's captains against the Gators were quarterback Carson Beck, offensive lineman Tate Ratledge, Allen and outside linebacker Chaz Chambliss. Florida won the coin toss and deferred to the second half.

No. 16 OLE MISS 28, No. 3 GEORGIA 10 Nov. 9, 2024 • Vaught-Hemingway Stadium • Oxford, Miss.

NUMBER OF THE STORE

OXFORD, Miss. — The No. 3-ranked Georgia football team fell to No. 16 Ole Miss, 28-10, on a rainy Saturday afternoon in front of a crowd of 68,126 at Vaught-Hemingway Stadium and a national audience on ABC.

The Bulldogs went ahead 7-0 early but struggled to get much going after that, suffering a second regular-season loss for the first time since 2020. Quarterback Carson Beck completed 20 of 31 passes for 185 yards, while the Georgia rushing attack was held to 76 yards on 31 attempts.

The Georgia defense got off to a great start, stopping Rebel quarterback Jaxson Dart for a 1-yard run on the first play, sacking him for a loss of 6 on the second, and then safety Dan Jackson intercepted a Dart pass at the Rebel 34 and returned it 13 yards to the 21 on the third play.

Georgia's offense took full advantage of the turnover. Trevor Etienne ran the ball four times in a row to get to the Rebel 4. Later, on fourth-and-goal at the 2, Nate Frazier ran the ball in on the right side for a touchdown and a 7-0 lead with 10:32 left in the opening quarter.

Austin Simmons took over at quarterback for Ole Miss on its second drive and led the Rebels 75 yards for a touchdown. The Rebels converted a fourth-and-1 at the Georgia 44 and later scored on a 9-yard run by Ulysses Bentley, tying the game with 6:53 to play in the first.

Dart returned for the Rebels' third drive and led them down to the UGA 6-yard line, where the Bulldogs forced Ole Miss to settle for a 33-yard Caden Davis field goal and a 10-7 Rebel lead with 3:01 on the clock.

The Rebels added a 43-yard Davis field goal with 12:12 left in the half to push their lead to 13-7. Ole Miss later got a 53-yard Davis field goal to make it 16-7 with 2:55 to play until halftime.

Georgia opened the second half with a 70-yard drive that included four plays of at least 12 yards, but the Bulldogs ultimately had to settle for a 23-yard Peyton Woodring field goal that cut the Rebels' lead to 16-10.

Ole Miss answered with a 75-yard touchdown drive that ended with a 10-yard pass to Antwane Wells in the back of the end zone. Georgia stopped the two-point attempt, holding the Rebels' lead to 22-10.

After being held to 69 yards in the first half, Georgia gained 138 in the third quarter, but only managed a field goal. The Bulldogs had the ball as the fourth began and moved the ball down to the Rebel 27, but a fourth-and-10 Beck pass was tipped and intercepted with 7:22 left in the game.

Ole Miss added a 25-yard Davis field goal with 3:22 remaining to extend the Rebels' lead to 25-10. Ole Miss sacked and stripped Beck on Georgia's next drive, recovering the fumble at the Georgia 19. The Rebels tacked on a 32-yard Davis field goal with 1:11 remaining to make it 28-10.

Linebacker CJ Allen led the Georgia defense with eight tackles and two QB hurries. Linebacker Jalon Walker and defensive back Malaki Starks had six tackled each.

Coach Kirby Smart said...

"We obviously struggled in a lot of areas. We had miscues, mistakes, penalties, things that are really hard to overcome, especially when you play a really good football team — and they are."



Trevor Etienne and the Georgia ground attack were held to 59 yards.

SCORING SUMMARY

Georgia (7-2, 5-2)	7	0	3	0	=	10
Ole Miss (8-2, 4-2)	10	6	6	6	=	28

UGA - Frazier 2 rush (Woodring kick), 10:32, 1Q OM - Bentley 9 rush (Davis kick), 6:53, 1Q

OM - Davis 33 field goal, 3:01, 1Q OM - Davis 43 field goal, 12:12, 2Q

OM - Davis 53 field goal, 12:12, 20 OM - Davis 53 field goal, 2:55, 2Q

UGA - Woodring 23 field goal, 9:44, 3Q

OM - Wells 10 pass from Dart (pass failed), 6:10, 3Q

OM - Davis 24 field goal, 3:22, 4Q

OM- Davis 32 field goal, 1:11, 4Q

Weather: Rain, 67 degrees, wind SE 6 mph

GAME STATISTICS

	UGA	OM
First Downs	16	19
Rushing: AttYards	33-59	36-134
Passing: CompAttYds-Int	20-31-186-1	18-28-263-1
Total Plays-Total Net Yards	64-245	64-397
Fumbles: Number-Lost	4-2	0-0
Penalties: Number-Yards	4-20	3-30
Punts: Number-Yards (Avg.)	4-172 (43.0)	2-108 (54.0)
Kickoff Returns: Number-Yards (Av	/g.) 1-5 (5.0)	0-0
Time of Possession	32:15	27:45
Third Down Conversions	6-14	4-13
Fourth Down Conversions	1-3	1-1
Sacks By: Number-Yards	1-6	5-40

INDI	VIDU/	AL LE	ADER	25
Rushing	Att.	Yds.	TD	Long
UGA - Nate Frazier	12	47	1	8
OM - Jaxson Dart	8	50	0	28
Passing	Cmp.	Att.	Yds.	TD
UGA - Carson Beck	20	31	186	0
OM — Jaxson Dart	13	22	199	1
Receiving	Rec.	Yds.	TD	Long
UGA - Dominic Lovett	4	41	0	20
OM - Cayden Lee	4	81	0	26
Punting	No.	Yds.	Avg.	Long
UGA - Brett Thorson	4	172	43.0	48
OM - Fraser Masin	2	108	54.0	65
Tackles	UT	AT	Tot.	
UGA - CJ Allen	7	1	8	
OM - TJ Dottery	5	5	10	

- Senior Tate Ratledge returned to start at right guard, his first start since the Kentucky game on Sept. 14. He missed the next four games with an ankle injury and then saw action last week versus Florida. Also of note, senior linebacker Smael Mondon Jr., saw his first action after missing the past four games due to injury.
- The Bulldog offense turned the ball over three times, but the defense limited Ole Miss to just three points off those takeaways. Georgia has scored 55 points off 12 turnovers this season, while its opponents have scored 37 points off 15 turnovers
- Kicker Peyton Woodring's 23-yard field goal in third quarter was his 15th make in 16 attempts this season. The sophomore is 36-for-41 in his career.
- Dominic Lovett led the receivers with four catches for 41 yards, while four other Bulldogs had three receptions. Nine players had at least one catch.
- Ole Miss' Micah Davis had a 2-yard return after a 48-yard Brett Thorson punt in the first quarter. It was the first punt return for positive yards that Georgia has allowed all season.
- The captains for the game were wide receiver Dillon Bell, linebacker Jalon Walker, defensive lineman Mykel Williams and tight end Ben Yurosek. The Bulldogs won the toss and deferred to the second half.