

2024 GEORGIA SCHEDULE/RESULTS

Date	Rank	Opp. (~AP/CFP Rank)	Time (ET)
Aug. 31	#1	#14 ^Clemson (ABC)	W, 34-3
Sept. 7	#1	Tennessee Tech (ESPN+)	W, 48-3
Sept. 14	#1	@ *Kentucky (ABC)	W, 13-12
Sept. 28	#2	@ #4 *Alabama (ABC)	L, 41-34
Oct. 5	#5	*Auburn (ABC)	W, 31-13
Oct. 12	#5	*Miss. State (SECN)	W, 41-31
Oct. 19	#5	@ #1 *Texas (ABC)	W, 30-15
Nov. 2	#2	vs. !*Florida (ABC)	W, 34-20
Nov. 9	#2	@ #16 *Ole Miss (ABC)	3:30 pm
Nov. 16		#7 *Tennessee	FLEX
Nov. 23		UMass (SECN)	12:45 pm
Nov. 29		Ga. Tech (ABC)	7:30 pm

Home games in **BOLD**; *SEC games; All times ET; ^Aflac Kickoff Game -Mercedes-Benz Stadium (Atlanta); !EverBank Stadium (Jacksonville, Fla.); FLEX = kick off at either 3:30-4:30 p.m. or 6-8 p.m.; ~CFP starting Nov. 5

The Georgia-Ole Miss Series

This Saturday's road game with the Rebels marks just the 17th trip to Oxford and the first since 2016. Overall, Georgia leads the series 33-13-1 including 10-6 in Oxford. The teams first met in 1940 in Athens, a 28-14 Rebel victory. Over the years, the teams have squared off in Memphis, Jackson and Atlanta along with the on campus contests.

Lately, it's the Bulldogs with the upperhand as they have won 12 of the past 13 meetings. Georgia is 1-1 against Ole Miss under **Kirby Smart**. After a 3-0 start in 2016, the Rebels handed Smart and the Bulldogs their first loss, 45-14. It would be seven years before they met again. Last year, second-ranked Georgia whipped then ninth-ranked Ole Miss 52-17 on Senior Night Between the Hedges.

Georgia Versus Ole Miss Since 2016 2016 in Oxford: #23 Ole Miss d. #12 Georgia 45-14 **2023 in Athens:** #2 Georgia d. #9 Ole Miss 52-17

2023 Georgia-Ole Miss Flashback

The Bulldog offense produced a season-high 611 yards on just 61 plays, extending a 28-14 halftime advantage into a 52-17 victory. Ole Miss struck first on its opening drive with a TD. The Bulldogs answered with a pair of first quarter scores for a 14-7 edge. The Rebels reached the end zone just once more in the second quarter before being held to a field goal in the second half.

Georgia's **Carson Beck** finished 18-for-25 for 306 yards and two TDs while Ole Miss' Jaxson Dart went 10-for-17 for 112 yards and no TDs. The Bulldogs piled up 300 rushing yards on 35 attempts and were led by Kendall Milton (9-for-127, 2 TDs). Bulldog freshman **CJ Allen** led all tacklers with nine stops. Georgia's senior class finished with a perfect 22-0 career record on Dooley Field at Sanford Stadium.

GEORGIA FB CONTACTS (706) 542-1621

Steven Drummond, Exec. Assoc. AD, Strategic Comm. Leland Barrow, Asst. AD (FB Contact) *leland@sports.uga.edu* Christopher Lakos, Asst. AD (Secondary FB Contact) Jake Stanley, Asst. Dir. (Tertiary FB Contact) Tray Littlefield, Asst. AD; Karra Gentry, Assoc. Dir. (Credentials)

OLE MISS FB CONTACTS (662) 915-7522

Kyle Campbell (FB Contact): kyle@olemiss.edu Secondary Contacts: Brad Sheffield (brads@olemiss.edu), Tyler Wooten (tjwooten@olemiss.edu)

#2/2 Georgia (7-1, 5-1 SEC) vs. #16/12 Ole Miss (7-2, 3-2 SEC)

Oxford, Miss., Vaught-Hemingway Stadium (64,038)

Nov. 9, 2024, 3:30 PM ET - **ABC-TV** (Sean McDonough, Greg McElroy, Molly McGrath) **UGA Coach:** Kirby Smart (101-17, 9th year); **OM:** Lane Kiffin (102-51, 13th year; 41-17/5th@OM) **National Radio:** ESPN Sirius XM: 80 (Marc Kestecher, Kelly Stouffer, Ian Fitzsimmons) **Local Radio:** Georgia Bulldog Sports Network (Learfield): Scott Howard (PxP), Eric Zeier (Analyst), D.J. Shockley (Sideline); **Satellite Radio:** SiriusXM (81) & on the SiriusXM App **SEC Network Re-Air:** TBA; **Series History:** UGA leads 33-13-1

SEC Nation: (Laura Rutledge, Paul Finebaum, Roman Harper, Jordan Rogers & Tim Tebow); Also, Marty Smith & Ryan McGee will be live on the road with SEC Nation

On The Road Again

football

Second-ranked Georgia (7-1, 5-1 SEC) has its final road game of the regular season this Saturday at No. 16/12 Ole Miss before finishing with three games Between The Hedges. The Bulldogs have played an SEC-low three home games at this point of the season where they are 3-0. Georgia is 2-1 on the road and 2-0 at neutral sites (Atlanta & Jacksonville) this year. Also of note, the traveling SEC road show "SEC Nation" will be in Oxford for this Saturday's matchup.

In their last true road game coming on Oct. 19, the Bulldogs knocked off top-ranked Texas 30-15 in front of a record crowd of 105,215 in Austin. Georgia entered the Texas game with 11 sacks on the season and tallied seven against the Longhorns plus had three fumble recoveries to give them five on the year. After an open date, Georgia outlasted Florida 34-20 in Jacksonville this past Saturday. The Bulldogs trailed 13-6 at the half, and it was 20-all with 7:29 left in the contest when Georgia pulled away. The go-ahead scoring drive covered 75 yards in seven plays including two third down conversions, the last a 10-yard TD strike from **Carson Beck** to **Dominic Lovett**. The final score came after an impressive **CJ Allen** interception, the first of his career, set the Bulldogs up at the Gator 7.

Meanwhile, Ole Miss blasted Arkansas 63-31 in Fayetteville last Saturday to tie a school mark for most points ever against an SEC opponent, matching a 63-28 triumph over Vanderbilt in 1979. The Rebels tallied 694 yards of offense against Arkansas including a school record 562 passing yards by Jaxson Dart. His top target, Jordan Watkins, set school marks with 254 yards and five TDs on just eight catches. He scored twice from 62 yards and once from 66.

Aiming To Be Elite Against One Tough Slate

On Tuesday, the first set of College Football Playoff rankings will be announced. Georgia's best debut has been No. 1 in 2017 and 2021 when it had an 8-0 mark at that point. Last year, the Bulldogs began at No. 2 with an 8-0 record and made it to No. 1 for three weeks before finishing at No. 6 after the SEC Championship Game loss dropped them to 12-1 on the year.

The Bulldogs opened the 2024 season ranked No. 1 in the AP and US LBM Coaches poll for the third time in school history (2008, 2023). Georgia dropped to No. 2 in the AP poll after its 13-12 road win over Kentucky on Sept. 14 and remained there for another week before falling to No. 4 Alabama on Sept 28. Georgia checked in at No. 5 in the AP poll for the next three weeks until climbing to No. 2 on Oct. 21 after its road win over top-ranked Texas. Georgia was No. 1 in the US LBM Coaches poll until its first loss when it dropped to No. 5 and then moved up a spot to No. 4 for a couple of weeks before going up to No. 2.

Currently, the Bulldogs are at No. 2 in both polls for the third straight week. The Bulldogs have the longest active streak of being ranked in the AP top 10 (60 straight polls).

SMART Football: Streaks 'n Stuff

*Georgia is 53-3 in its last 56 games. A school record streak of 42 consecutive regular season victories ended Sept. 28 this year with a 41-34 defeat at No. 4 Alabama. Also, Georgia had an SEC and school record streak of 28 consecutive SEC regular season wins snap that night.

*Georgia's 2024 Senior Class is an FBS-leading 49-3 (43-1 in the regular season) since 2021. The next best in this span belongs to Michigan (45-7) and Alabama (42-8). Georgia's only three losses since 2021 have come to Alabama. Georgia's 2023 Senior Class set the school record at 50-4 with two national titles, an SEC crown plus went 6-0 in bowl/CFP games.

*Georgia is the only team to have finished in the top 7 of the final AP poll in each of the past 7 seasons. *Head coach **Kirby Smart** is unbeaten against all active head coaches over the past five years except Kalen DeBoer (Alabama). Georgia is 69-7 in that span. The coaches no longer active who have wins over Georgia during this stretch: Nick Saban (3) along with **Will Muschamp**, Ed Orgeron and Dan Mullen. *Georgia is riding a school record 28-game home winning streak dating to 2019, which leads in FBS. *Georgia owns the nation's longest active bowl streak at 27 seasons and has won its last seven matchups. *In the Smart era, the Georgia defense has ended the year ranked in the top five nationally in Scoring Defense five times including leading the nation twice (2019 at 12.6 ppg & 2021 at 10.2 ppg). Also, Georgia has been ranked in the final top 10 in Scoring Offense from 2021-23.

2024 Offensive Numbers At A Glance

* Averaging 33.1 points/game (35th nationally)

* 32-for-35 (91 percent) in the Red Zone with 24 TDs, 8 FGs, 3 TOs

*Averaging 6.4 yards per play and 431.3 yards per game

Beck By Popular Demand

Fifth-year senior **Carson Beck**, a 6-4, 220-pound native of Jacksonville, Fla., owns a 20-2 record as a starter. Led Georgia to 13-1 mark in '23. *Among the 10 candidates for the Johnny Unitas Golden Arm Award

STOLEN BURNER BURNER

* 7-2 versus top-20 opponents with a 67.6 Completion Percentage (198-293) for 2,585 yards, 18 TDs, 8 INTs in those contests.

* Tied school record with 36 comp. in win over MSU, career-high 459 yards ranks 3rd in school history, most since Eric Zeier had 485 vs. USC in '94

* Set then Career Highs in 41-34 road loss at #4 Alabama, 50 att., 439 yards, 3 INTs; Was 8-of-17 for 100 yards, 2 INTs in 1st Half and trailed 30-7; then went 19-33 for 339 yards, 3 TDs, 1 INT in the 2nd Half and led briefly 34-33 * 439 passing yards @ #4 UA ranked 4th most in school history

* SEC Offensive Player of the Week after 34-3 win over #14 Clemson

* Georgia's quarterback room also has **Gunner Stockton**, **Ryan Puglisi** and transfer **Jaden Rashada** (Ariz. State). Stockton saw action in four games last year and completed 63% of his passes (12-for-19) for 148 yards and two TDs. This year, Stockton is 10-for-12 for 90 yards with all that coming against TTU.

Beck's Career Highs

*Completions: 36 vs. MSU, '24	*Attempts: 50 @ #4 UA, '24
*TD Passes: 5 vs. TT, '24	*Passing Yards: 459 vs. MSU, '24
*Longest Pass & TD Pass: 67 yds @	@ #4 UA, '24
*Longest Rush: 20 vs. USC, '22	*INTs: 3 (3x, last vs. UF '24)
Deals's Come	n Dansing Statistics

			Beck's	Caree	r Passir	ig Stat	istics		
Year	G/GS	Cmp.	Att.	Pct.	Yds.	INT	TD	Eff.	LG
2020	1/0	0	0		0	0	0		
2021	4/0	10	23	43.5	176	2	2	119.1	32 UAB
2022	7/0	26	35	74.3	310	0	4	186.4	28TD SC
2023	14/14	302	417	72.4	3,941	6	24	167.9	55 UF
2024	8/8	190	290	65.5	2,302	11	17	144.0	67TD UA
Total	34/22	528	765	69.0	6,729	19	47	158.2	67TD UA

Beck's Career Game-By-Game

			s Care	er Gal						
Year	Game	Cmp.	Att.	Pct.	Yds.	INT		SK	EFF	LG
2020	MZ	0	0		0	0	0	0		
2021	UAB	4	10	40.0	88	1	1	0	126.9	32
	@VU	1	3	33.3	11	0	0	0	64.1	11
	CS	5	10	50.0	77	1	1	0	127.7	30
	@GT	0	0		0	0	0	0		
2022	vs#11OR	5	6	83.3	71	0	1	0	237.7	23
	SAM	5	7	71.4	52	0	0	0	133.8	16
	@SC	5	6	83.3	55	0	1	0	215.3	28TD
	AU	0	0		0	0	0	0		
	VU	8	11	72.7	98	0	2	0	207.6	24TD
	GT	1	2	50.0	3	0	0	0	62.6	3
	vs#3TCU	2	3	66.7	31	0	0	0	153.5	20
2023	UTM(W)	21	31	67.7	294	0	1	0	158.1	54TD
	BSU (W)	23	30	76.7	283	1	2	0	171.2	41
	USC (W)	27	35	77.1	269	0	0	2	141.7	36
	UAB (W)	22	32	68.8	338	0	3	1	188.4	50
	@ AU (W)	23	33	69.7	313	1	1	0	153.3	40TD
	#20 UK (W)	28	35	80.0	389	1	4	0	205.4	49
	@ VU (W)	29	39	73.4	261	1	1	2	133.9	31
	*vs. UF (W)	19	28	67.9	315	0	2	0	185.9	55
	#12 MIZ (W)	21	32	65.6 72.0	254	0 1	2	3	152.9	34 44
	#9 OM (W)	18	25		306	1	2 3	0 0	193.2	44 34
	@ #18 UT (W)	24 13	30 20	80.0 65.0	298	1	5 1	0	196.4 145.0	54 29TD
araa	@ GT (W)				175					
	G: #8 UA (L)	21	29	72.4	243	0	0	2	142.8	51
	SU (W)	13	18	72.2	203	0	2	1	203.6	35
2024	vs#14CU (W)	23	33	66.7	278	0	2	1	160.5	40TD
	TT (W)	18	25	72.0	242	0	5	0	219.3	50TD
	@UK (W)	15	24	62.5	160	0	0	0	118.5	33
	@ #4 UA(L)	27	50	54.0	439	3	3	3	135.6	67TD
	AU (W)	23	29	79.3	240	0	2	2	171.6	33
	MSU (W)	36	48	75.0	459	2	3	0	167.6	55
	@ #1 Texas (W)	23	41	56.1	175	3	0	1	77.3	43
	*vs. UF (W)	25	40	62.5	309	3	2	2	128.9	34
Career		528	765	69.0	6,729	19	47	20	158.2	67TD
(Starte	www.W_win.I_L	ach *L	akcom	illa Ela	. 01.C	mital	One	Oran	as Rowl	Miami

(Starter: W=win; L=Loss); *Jacksonville, Fla.; %Capital One Orange Bowl, Miami

Explosive Play Review (12-yd Rush, 16-yd Comp.)

CFP)

Longest Rush by Georgia: 52-yd by Anthony Evans III (MSU)

Longest Rush by Opp.: 38-yd TD by Jarquez Hunter (AU)

Longest Completion by Georgia: 67-yd TD (Beck to Bell @ #4 UA)

Longest Completion by Opp.: 75-yd TD (Milroe to Williams, @ #4 UA)

Etienne Leads Backfield With The "Hard Yards"

Georgia's top running backs are **Trevor Etienne**, **Branson Robinson**, who was sidelined in 2023 due to a knee injury, **Cash Jones** and freshman **Nate Frazier**. Etienne has a team-high 453 yards (5.1 avg.) and 7 TDs. The longest Bulldog rush belongs to wideout **Anthony Evans III** (52 vs. MSU). *After the AU game, Georgia coach **Kirby Smart** complimented Etienne, saying "the touchdowns are great, but that's not what it's about. It's about the hard yards. It's about the 3rd-and-10 catch that he gets and makes it 4th-and-1. It's about the 4th-and-1 play that he gets it and makes one."

*At #1 Texas, Etienne had a team-best 87 yards and 3 TDs including one on 4th-and-goal from the 1. He tallied 55 rushing yards and one TD on 12 carries plus two catches for 11 yards at #4 UA. He had 124 all-purpose yards in the win over AU (88-rushing and 2 TDs, 36-rec. on six catches).

*Frazier had a a career-high 19 carries for 82 yards and a TD in the win over UF. In the season-opening win over #14 CU, Frazier registered 83 yards on 11 carries including a 40-yard scamper and his first TD. For the year, he has 286 yards on 60 carries (4.8 avg.) with a pair of TDs.

*Then there's freshman **Dwight Phillips Jr.**, who had a memorable first carry. It resulted in a four-yard TD versus UF to make it 34-20.

Cash Is King

Redshirt junior running back **Cash Jones** has served as a game captain twice this year and his contributions have been aplenty. His lone carry against #14 Clemson was a 15-yard TD that featured an impressive stiff arm. A key member on special teams, Jones also has 10 catches for 121 yards including a 22-yard TD against UF. He had a career-high three catches for 37 yards in the win over the Gators. With sophomore WR/KOR **Anthony Evans** out against UF, he served as the KOR but did not have a return.

O-Line Getting Healthy And Faces Big Test

Georgia is starting to return to full strength on the offensive line. Against UF, senior **Tate Ratledge** saw his first action after missing four games due to ankle/knee injuries. Earlier this year, the line was down two starters when Ratledge and junior center **Jared Wilson** were out. RS-junior **Micah Morris** filled in for Ratledge during that time. At #1 Texas, Wilson returned and the line surrendered just one sack. Georgia has allowed 10 sacks, which ranks second in the SEC. The Rebel defense has an SEC-best 41 sacks. The rest of the starters features RS-sophomore **Earnest Greene III** (LT), RS-junior **Dylan Fairchild** (LG) and RS-senior **Xavier Truss** (RT). RS-sophomore **Drew Bobo** (C) and sophomore **Monroe Freeling** (T/G) are in the rotation.

I Like It, I Lovett

Senior QB **Carson Beck's** top targets have been senior **Dominic Lovett** (38-for-389 yards, 3 TDs), senior **Arian Smith** (31-for-503 yards, 3 TDs) and junior **Dillon Bell** (30-for-360 yards, 4 TDs). Also, Bell has 92 yards rushing on six attempts including a 3-yarder for a score at #4 UA.

*Lovett snagged a 10-yard TD for the go-ahead score in the win over UF. *Smith came through with a 21-yard catch on 3rd-and-10 from the UGA 11 early in the 4th quarter at #1 Texas. It was part of an 11 play, 89-yard TD drive to make it 30-15. He had a career-high 134 yards on five catches versus MSU. *In the thriller at #4 UA, Georgia had a pair of receivers with 100 yards for the first time since 2013 when Chris Conley and Tavarres King did it against Nebraska in the Gator Bowl. Smith had a career-high 132 yards on six catches and a score while Bell had five for 100 yards including a 67-yard TD. Bell's

university of georgia® home of the bulldogs® athens, ga 30<u>602</u>



bomb put the Bulldogs ahead 34-33 with 2:31 left before the Tide answered. Earlier against the Crimson Tide, he had his third career rushing TD to become the first Bulldog to score rushing and receiving in the same game since 2022 (Ladd McConkey at Miss. State).

*Nine Bulldogs registered a reception in the win over #14 Clemson including a career-high five by Smith for 56 yards.

Luckie To Have You

*Sophomore **Lawson Luckie** and junior **Oscar Delp** headline the tight ends. Luckie leads the room with 183 yards receiving on 13 catches (14.1 avg.) and three TDs. After #1 Texas had trimmed Georgia's lead to 23-15 in the 4th quarter, Delp hauled in a 43-yard reception as part of a TD-answering drive that covered 89 yards on 11 plays in 5:03 to make it 30-15. Luckie is a second generation Bulldog as his father Mike (LB) was part of Bulldog triplets from 1996-98 with uncles Dustin (LB) and Miles (OL).

32-1 In Last 33 SEC Regular Season Games

*Georgia saw its school and SEC record streak of 28 consecutive regular season wins in league play end this year at #4 UA. In the all-SEC 2020 schedule due to the COVID-19 pandemic, the Bulldogs won their final three SEC regular season games and then went on a run that ended Sept. 28, 2024 in Tuscaloosa. * In 2021, Georgia posted its first perfect 8-0 mark in league play in school history. (The SEC went to eight games when it split into divisions in 1992). UA upset Georgia in the SECCG and then Georgia knocked off UA for the CFP title. * The 2022 Bulldogs followed it up with another 8-0 SEC mark, and the average margin of victory in those games was 25.5. They claimed the SEC title. * The 2023 Bulldogs made it three straight 8-0 league seasons (the only SEC school ever to accomplish that feat). It was the 10th undefeated league season in school history. UA defeated Georgia in the SEC Championship Game.

* The 2024 Bulldogs are co-leaders in the SEC at 5-1. They won their first league game by edging UK in Lexington, fell at #4 UA, bounced back with home wins over AU and MSU, then beat #1 Texas 30-15 in Austin in front of the largest crowd ever at DKR-Memorial Stadium (105, 215). Recently, Georgia outlasted Florida in Jacksonville. Up next, Georgia faces #16 Ole Miss in Oxford and closes out conference play with #7 Tennessee Nov. 16 in Athens.

Are We Punting? Nope.

In the **Kirby Smart** era, the Bulldogs have a 64% success rate on 4th Down (74-for-115) with 12 TDs. This year, the Bulldogs rank tied for 2nd nationally in 4th Down Conversions with an SEC best 85% (11-for-13 with 2 TDs). *Faced with a 30-7 halftime deficit at No. 4 Alabama, Georgia attacked every drive in the second half with a four-down mentality. After going 1-for-1 on 4th down in the first half, Georgia went 4-for-4 in the second half to finish 5-for-5, the best ever under Smart. The Bulldogs came into the game 1-for-2. *Georgia was 2-for-2 on 4th Downs against AU and MSU.

*Georgia was 1-2 with a TD at #1 Texas, and the score by **Trevor Etienne** capped an 11 play, 89-yard drive in the 4th quarter to make it 30-15.

Defensive Playmakers At Each Level

Georgia has had 42 players drafted over the past four seasons, including 23 on defense and eight of those defenders have gone in the first round.

- * The 2024 unit ranks T13th nationally in Scoring Defense (17.3 ppg).
- * Did not allow a TD until the fourth game of the year.
- * Posted first half shutouts versus #14 Clemson, TTU and at #1 Texas
- * The 2023 unit ranked fifth nationally in Scoring Defense (15.6 ppg).

Action Jackson Continues To Impress

With an Agribusiness degree in hand, graduate **Dan Jackson**, a native of nearby Gainesville, Ga., is enjoying his most productive year. A walk-on, he redshirted in 2019, "made the bus" and played on the scout team in 2020, started four games in 2021, is now third in tackles (39). He had an interception at #4 Alabama, a fumble return versus Tenn. Tech and blocked a field goal against Auburn this year. Jackson led the team with a career-high 10 stops at #4 UA. He logged six solo stops at #1 Texas.

Stark(s) Reality Of Throwing It Near #24

The defensive backfield is led by All-America safety **Malaki Starks** and the emergence of junior **Daylen Everette**, who each started all 14 games last

Starks, who is a semifinalist for the 2024 Jim Thorpe Award, leads the team with 43 stops while Everette is fifth with 33 tackles including a career-high eight versus UK. Starks served as the punt returner versus UF (3-for-21 yds.) *Everette posted an impressive performance in the road win over #1 Texas, tallying a team-best seven stops, an interception and sack/strip fumble with a fumble recovery. His two turnovers led to 14 points in the 30-15 victory.

* Starks has six career interceptions. He is on the watch list for several national awards and following the win over #14 Clemson, he was named the Jim Thorpe Award National DB of the Week. In 2023, he was a *Bronko Nagurski Trophy* and *Jim Thorpe Award* finalist and *Chuck Bednarik Award* semifinalist. * Freshmen **KJ Bolden** and **Ellis Robinson IV** are seeing more playing time of late. Bolden made four tackles in his debut versus #14 Clemson and collected his first career INT in the win over MSU. Bolden and junior **JaCorey Thomas** started against UF with senior DB **Dan Jackson** and sophomore **Joenel Aguero** sidelined for the first half due to targeting penalties called on them at #1 Texas. Bolden and Thomas have played in all eight games with Thomas starting in the season-opening win over #14 Clemson. In his starting debut versus UF, Bolden matched his career high with five tackles.

Meet Me At The Ball

Due to injuries, Georgia has yet to have a full compliment of defensive lineman for a game this season. The group flashed its potential in the road win over #1 Texas as junior **Mykel Williams** made his presence known with his most action since the season opener when he went down with an ankle injury. Against Texas, Williams had three tackles, two sacks and a forced fumble. For the year, Williams is tied for second on the team in TFL with 5.5.

*Senior Nazir Stackhouse has been the ironman with a starting streak of 36 games going back to 2022 that ended versus UF this year. The rest of the crew includes Warren Brinson, Christen Miller, and Tyrion Ingram-Dawkins. Williams and Brinson missed two games due to ankle injuries and returned against #4 UA. Stackhouse did see action versus UF with three tackles.

*Ingram-Dawkins made his first career start against TTU and responded with a career-high four tackles including 3 TFL. Against UK, he had three tackles, a sack and seven QB pressures to earn SEC DL of the Week. He had two sacks in the win over Auburn.

Who Is #11 On Defense? That's Jalon Walker

If you follow college football and didn't know #11 **Jalon Walker**, just about everybody does now. The junior from Salisbury, N.C., became the first player in the last 20 years with three sacks and seven tackles against the No. 1 ranked AP team (*according to ESPN Stats and Information*), and that was just in the first half in the 30-15 road win over Texas!

*For the year, Walker has 34 tackles, a team-leading 4.5 sacks and is tied for second with 5.5 TFL. The three sacks in a game were the most by a Bulldog since Channing Tindall in 2021 against Tennessee. Walker swept defensive player of the week honors from the SEC to the Bednarik Award.

* A self-described "hybrid linebacker" for his ability to play on the edge and in the box, Walker led the Bulldogs with six tackles and 1.5 sacks in a 34-3 win over #14 Clemson to earn Reese's Senior Bowl Defensive Player of the Week honors. He was credited with 10 QB pressures at UK. Additionally, he is among the semifinalists for the Jason Witten Collegiate Man of the Year Award

CJ Makes Tackles Along With His Fellow 'Backers

When All-America LB Jamon Dumas-Johnson got hurt last year, it provided more playing time for then freshmen **CJ Allen** and **Raylen Wilson**. This year with the Bulldogs missing senior **Smael Mondon Jr.**, the past four games due to injury, the beneficiary is freshman **Chris Cole**.

*Allen ranks second on the team with 41 tackles and had a team-high eight stops and his first career interception against UF. He made six stops in the road win over #1 Texas. Wilson posted a career-high seven tackles against the Gators. Wilson had five tackles, a forced fumble and sack for a loss of 28 yards that led to a change of possession and Georgia's first score in the road win over UK. He was named SEC Defensive Player of the Week.

* Cole and **Justin Williams** are starting to make an impact. Smart has praised both as high character individuals with toughness and intagibles. Cole has elite speed and flexibility to help him cover along with great length.

*The linebacking crew also includes senior **Chaz Chambliss** who made six stops and two sacks in the win over UF, along with sophomores **Damon Wilson II** and **Gabe Harris**, **Jr**.

With elite distance, hang time, placement and a strong coverage unit, junior punter **Brett Thorson** and the Bulldogs rank 6th nationally in Net Punting (44.56). Georgia is the only FBS teams whose opponents have negative PR yards this season at minus 10 on four returns.

* Thorson, a native of Melbourne, Australia is averaging 47.1 yards on 27 punts, placing 15 inside the 20 with nine fair catches and four returns for minus 10 yards. *His 47.1 average would rank 3rd nationally, but the NCAA's minimum for stat leaders is 3.6 punts a game (Min.29 punts in 8 games)*. *Thorson has 27.* *Challenging Bulldog record for Highest Punting Avg. in a Season held by Drew Butler, the 2009 Ray Guy Award winner, at 48.1. Also, Thorson's career average of 45.2 is third best in school history, trailing Butler and Jake Camarda's record mark of 45.8 set from 2018-21.

* Thorson is known for his comedic slant about his lack of playing time because the Bulldogs punted a record low 32 times in 2023 after just 36 punts in 2022 (15 games), the two lowest totals dating back to at least 1948.

* In 2024, Thorson punted four times against #14 Clemson for a 48.0 average with three placed inside the 20, two for 50+ yards and none were returned. He came up big at Kentucky with a career-high six punts for a 49.5 average. * Thanks in part to Thorson's punts and the entire punt coverage team including gunners **Arian Smith**, **Dominic Lovett** and **Cole Speer**, Georgia was the only team in the FBS that did not allow a punt return in 2023, the first school to do that since 2020 when COVID limited the amount of games teams played. Georgia has not allowed a positive yard on a punt return in 27 games. The last one came in a 45-19 road win over Miss. State on Nov. 12, 2022 when Zavion Thomas took one 63 yards for a score. This season at #4 Alabama, Ryan Williams had one punt return for -4 yards while at #1 UT, Silas Bolden had two for -5. UF's Chimere Dike had one for -1.

Geaux Dawgs

Peyton Woodring, who hails from Lafayette, La., was a *Lou Groza Award* semifinalist as a freshman kicker. This year, he has a team-high 71 points, going 14/15 on FGs, 29/29 on PATs and handling kickoffs too (50 of 53 overall).

*Tallied 10 points in 34-20 win over Florida in Jacksonville, hit a pair of field goals for team's only points in the first half including a 53-yarder.

*Named one of the Groza "Stars of the Week" after 12 points in 30-15 road win over #1 Texas, hitting field goals of 33, 44 and 48 yards plus three PATs. *Woodring made his first nine FGs this year before missing a 55-yarder vs MSU. *Earned SEC Special Teams Player of the Week in the win over #14 Clemson with 10 points including the first six points of the season on field goals of 30 yards and a career-long 55-yarder -- the longest by a Bulldog since the 2018 Rose Bowl (Rodrigo Blankenship vs. Oklahoma).

* The snapping duties are handled primarily by **Beau Gardner**, a graduate transfer from UCLA who is from San Francisco.

* Graduate transfer **Charlie Ham**, a native of Atlanta, Ga., is back in the Peach State to provide depth. This year, he has three kickoffs with one touchback for a 61.3 average. He had a successful undergraduate career at Duke (2019-23).

Evans Keys Return Game, Starks Makes Debut

Sophomore **Anthony Evans III** has 14 punt returns for 118 yards (8.4 avg.) with a career-long 46-yarder versus TTU. Evans has six KOR for 105 yards (17.5 avg.) with a long of 28 against #4 UA. He has nine catches for 88 yards and a 52-yard rush versus MSU.

*Prior to the UF game, Evans was the lone Bulldog to have any PR or KOR. However, he missed the game due to injury and junior **Malaki Starks** made his debut as a PR with three for 21 yards. Senior **Chaz Chambliss** fielded a short kickoff and made a four-yard return.

	<u>C</u>	areer]	Punti	ng F	for F	Brett	The	rso	n
<u>Year</u>	Punts	Yards	Avg.	I20	50+	60+	FC	BL	LG
2022	36	1,620	45.0	19	9	1	18	0	75 UT
2023	32	1,403	43.8	14	6	1	21	0	60UA
2024	27	1,273	47.1	15	11	0	9	0	58UK/TX
Total	95	4,296	45.2	48	26	2	48	0	75 UT

Single Game Career Highs For Thorson Punts: 6 (UK24) *Avg.: 54.0 on four at #1 Texas with minus 5 PR yards; Long: 75 (Tenn22) *at least two punts

Block That Punt...Block That Kick

Currently, four Bulldogs have blocked a kick or punt in their career. * DB Joenel Aguero blocked a Florida punt in 2023 that resulted in a safety. In 2022, DL Nazir Stackhouse blocked a field goal that was returned 96 yards for a touchdown by teammate Chris Smith in the opening quarter of the SEC Championship Game versus No. 14 LSU. OLB Jalon Walker blocked a punt that resulted in a safety versus Kent State in 2022. S Dan Jackson blocked a punt against No. 8 Arkansas in 2021 and a field goal versus Auburn in 2024.

A Bobo Making Calls On The Field And From The Press Box

Redshirt sophomore center **Drew Bobo** made his first career career against Auburn this season while his father, **Mike**, is in his second year back as Georgia's John & Alice Sands Offensive Coordinator/Quarterbacks coach. The Bulldog offensive line was down a pair of starters against AU and MSU with senior right guard **Tate Ratledge** and redshirt junior center **Jared Wilson** sidelined with injuries. Redshirt junior **Micah Morris** has filled in at guard the past five games for Ratledge while Bobo, a graduate of Auburn High School.got the nod at center versus AU and MSU. Wilson returned to start at #1 Texas while Ratledge saw action against UF.

Did You Know? Mike Bobo and head coach **Kirby Smart** were teammates at UGA from 1994-97. In 2006, Drew served as the ring bearer at Smart's wedding.

Smart Among Fastest To Reach 100 Wins

With the road win over No. 1 Texas, **Kirby Smart** joined a select group of head coaches who were the fastest to reach the century mark in their career. Smart is the fastest SEC coach to do it. Currently, he is is 101-17 in nine seasons.

Fewest Games To Reach 100 Victories

{Must have five years or 50 victories at a school that was classified as a major college at the time per NCAA}

GamesCoach	<u>Milestone Win/School(s)/Year</u>
108Gil Dobie	100-5-3 with Washington-Navy-Cornell in 1922
109George Woodruff	100-9-0 with Penn in 1899
111Bud Wilkinson	100-8-3 with Oklahoma in 1957
114Fielding Yost	100-10-4 mainly with Michigan in 1911
117Kirby Smart	100-17 with Georgia in 2024
117Knute Rockne	100-12-5 with Notre Dame in 1930
117Chris Petersen	100-17-0 with Boise State-Washington in 2014

No TiVo of Bevo As Bulldogs Reign Supreme

ABC reported the UGA-Texas game delivered 13.2 million viewers (peak of 14.4m) making it the most-watched regular season primetime game on any network since 2014. Georgia's 30-15 win over top-ranked Texas in Austin this season came in front of the largest crowd ever at DKR-Memorial Stadium at 105,215. That ranks seventh in Bulldog history. Georgia has faced Tennessee in Knoxville multiple times in front of larger crowds with the biggest ever in 2005 when 108,470 watched No. 5 Georgia beat No. 7 Tennessee 27-14.

Year	20-29	30-39	40-49	50-99	LG
2023	3-5	14-14	4-5	0-1	48
2024	2-2	6-6	4-4	2-3	55
Total	5-7	20-20	8-9	2-4	55

Pct.

1.000

1.000

PAT

71-71

29-29

Total 100-100 1.000

<u>Year</u> 2023

2024

Career FG/PATs For Peyton Woodring

FG

21-25

Pct. LG Pts

71

.840 48 134

35-40 .875 55 205

14-15 .933 55

	C	areer K	ickoffs	For	Woodring
Year	#	Yards	Avg.	TB	OB
2023	2	135	67.5	1	0
2024	50	3,170	63.4	27	1
Total	52	3,305	63.6	28	1

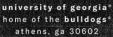
 Single Game Career Highs For Woodring

 Points: 15 (UK23)
 PATs: 9 (vs. FSU23)

 FGA: 3 (@ #1UT24, USC23, UK23, @VU23, MIZ23)

 FGM: 3 (@ #1UT24, UK23, @VU23, MIZ23)

 LG: 55 (vs. CU24)



SEC Legends Class Features Terrence Edwards

On Oct. 22, the Southeastern Conference announced its 2024 SEC Football Legends class presented by T-Mobile, an assemblage of former football standouts who will be honored at events surrounding the SEC Football Championship Game in Atlanta in December.

*Terrence Edwards (UGA 1999-2002) led Georgia in receiving for four consecutive seasons from 1999-2002, starting with an All-SEC Freshman campaign that ranked third in school history with 53 catches. He remains the only Bulldog to have a 1,000-yard season after catching passes for 1,004 with 11 TDs in 2002 to earn All-SEC First Team honors as a senior.

*Edwards finished his career with school records in career receptions (204, No. 10 in SEC history), career receiving yards (3,093, No. 4 in SEC history after initially being a conference record that stood for 11 years) and career receiving touchdowns (30, No. 4 in SEC history).

*After going undrafted in the 2003 NFL Draft, he signed with the Atlanta Falcons. He spent 11 years in the NFL and CFL. He played for the CFL's Winnipeg Blue Bombers and Montreal Alouettes, and he was a five-time CFL All-Star and inducted into the Blue Bombers Hall of Fame in 2017.

*Edwards graduated with a degree from the University of Georgia in Housing in 2012 and was inducted into the Georgia/Florida Hall of Fame. He is the younger brother of Robert Edwards, a former first round pick of the New England Patriots and also a CFL veteran with Toronto and Montreal.

Season Two For Uga XI, a.k.a "Boom"

Following the retirement of Uga X, 10-month old puppy **Boom** assumed the vaunted role of Georgia's on-field mascot in 2023. Currently, Uga XI has a career record of 20-2.

*During a pregame ceremony at the annual "G Day" game, University of Georgia president Jere W. Morehead joined J. Reid Parker Director of Athletics Josh Brooks and his son, Davis, in the ceremonial collaring of Boom. *Boom is the 11th solid white English Bulldog to serve as Georgia's mascot since the line began in 1956 courtesy of the Seiler family of Savannah. In his first season, Boom saw the Bulldogs post their third-consecutive undefeated regular season, followed by a record-breaking 63-3 victory over FSU in the Orange Bowl. In the offseason, Boom resides with his family in Savannah.

Coaching Staff Moves

The Bulldogs welcome back **James Coley** (wide receivers), who is in his second stint at UGA (first was 2016-19) during the **Kirby Smart** era. Also, **Josh Crawford** (run game coordinator/running backs), **Travaris Johnson** (co-defensive coordinator, safeties) and **Donte Williams** (defensive backs) are fresh additions. Also, **Kirk Benedict** has been promoted from special teams quality control to special teams coordinator. Meanwhile, former co-defensive coordinator **Will Muschamp** has transitioned into an off-field analyst to spend more time with family. Muschamp's youngest son, Whit, is a freshman quarterback at Vanderbilt while his oldest son, Jackson, was a quarterback at Georgia, finishing in 2023.

Kudos To These Dawgs

*Carson Beck: SEC Offensive Player of the Week (Sept. 2), Manning Award Star of the Week (Sept. 2); Davey O'Brien QB Class of '24 (Oct. 29) *Trevor Etienne: Reese's Senior Bowl Co-Offensive Player of the Week (Oct. 22)

*Dylan Fairchild: Reese's Senior Bowl Midseason All-American (Oct. 11) *Tyrion Ingram-Dawkins: SEC Defensive Lineman of the Week (Sept. 16) *Malaki Starks: Jim Thorpe Award National DB of the Week (Sept. 4); Allstate AFCA Good Works Team/Wuerffel Trophy semifinalist (Sept. 17); Reese's Senior Bowl Midseason All-American (Oct. 11)

*Brett Thorson: Ray Guy Award Punter of the Week (Oct. 22)

*Jalon Walker: Senior Bowl Defensive Player of the Week (Sept. 2); Reese's Senior Bowl Midseason All-American (Oct. 11); SEC Defensive Player of the Week (Oct. 21); Bednarik Player of the Week, Lott IMPACT Trophy Player of the Week (Oct. 22); Jason Witten Collegiate Man of the Year semifinalist (Oct. 22)

*Mykel Williams: SEC Defensive Lineman of the Week (Sept. 16)

*Raylen Wilson: SEC Defensive Player of the Week (Sept. 16)

***Peyton Woodring:** SEC Special Teams Player of the Week (Sept. 2); Lou Groza Stars of the Week (Oct. 22)

*Head Coach Kirby Smart: Bear Bryant Award Coach of the Week (Oct. 22)

*Georgia Bulldogs: Cheez-It/FWAA National Team of the Week: (Oct. 21) *Terrence Edwards (WR, 1999-2002): SEC Football Legends Class of 2024

2024 Bulldogs On National Award Watch Lists

Shaun Alexander Freshman Player of the Year: KJ Bolden, DB, Ellis Robinson IV, DB

Chuck Bednarik Award: Smael Mondon, LB; Malaki Starks, DB, Mykel Williams, DE

Dick Butkus Award: Smael Mondon, LB Walter Camp Award: Carson Beck, RB; Malaki Starks, DB Earl Campbell Tyler Rose Award: Dillon Bell, WR Comeback Player of the Year: Branson Robinson, RB Lou Groza Award: Peyton Woodring, PK Ray Guy Award: Brett Thorson, P Paul Hornung Award: Trevor Etienne, RB Lott IMPACT Trophy (Quarterfinalist): Malaki Starks, DB The Lombardi Award: Dylan Fairchild, OL, Tate Ratledge, OL, Mykel Williams, DE John Mackey Award: Oscar Delp, TE; Ben Yurosek, TE Patrick Mannelly Award: Beau Gardner, SN Manning Award: Carson Beck, QB Maxwell Award: Carson Beck, QB; Trevor Etienne, RB Bronko Nagurski Trophy: Smael Mondon, LB; Malaki Starks, DB; Mykel Williams, DL Davey O'Brien Award (QB Class of 2024): Carson Beck, QB Outland Trophy: Dylan Fairchild, OL; Tate Ratledge, OL; Nazir Stackhouse, DL; Xavier Truss, OL Rimington Trophy: Jared Wilson, OL Jim Thorpe Award (Semifinalist): Malaki Starks, DB

Johnny Unitas Golden Arm Award (Top 10): Carson Beck, QB Doak Walker Award: Trevor Etienne, RB

Jason Witten Collegiate Man of the Year Award (Semifinalist): Jalon Walker, LB

Allstate Wuerffel Trophy/Good Works Team Nominee: Malaki Starks, DB Paul "Bear" Bryant Coach of the Year Award: Kirby Smart, Head Coach Dodd Trophy: Kirby Smart, Head Coach

On Deck: vs. #7 Tennessee, Nov. 16, TBA

The Bulldogs lead the all-time series with the Volunteers 28-23-2 and are enjoying their longest winning streak ever at seven straight. The lone win by UT in the **Kirby Smart** era came in his first season, 2016, on a 43-yard Hail Mary from Josh Dobbs to Jauan Jennings that resulted in a 34-31 win Between the Hedges. In that contest, No. 25 Georgia had just taken a 31-28 lead on a 47-yard TD pass from Jacob Eason to Riley Ridley with 10 seconds left to cap an 81-yard drive in four plays in just 57 seconds.

Last year, then top-ranked Georgia posted a 38-10 win over No. 21 UT in Knoxville to become the first team to go undefeated in the SEC regular season three years in a row since the league went to an eight-game schedule in 1992. **Carson Beck** threw for 298 yards and three TDs to lead the offense while **Dillon Bell** caught and threw a TD too.

32 TD DRIVES IN 2024 Total Georgia TDs (32)

32-Offense: None by Defense or Special Teams

52 Offense, Hone	by Defense of Speela	i icams
	TD Drives	
TD	Scoring Play	Drive
0-10 yards:	19	2
11-20 yards:	5	1
21-30 yards:	2	1
31-40 yards:	3	3
41-50 yards:	2	1
51-60 yards:	0	
61-70 yards:	1	3
71-80 yards:	0	15
81-90 yards:	0	4
91-99 yards:	0	0
Average:	14.5	63.4
Shortest: 1 (vs.	CU, AU, MSU, TX)	7 (UF)
Longest:	67 (@UA)	89 (TX)

NUMBER OF PLAYS ON TD SCORING DRIVES

1:		3
2:		1
3:		3
4:		2
5:		6
6:		3
7:		3
8:		3
9:		0
10:		
11:		3
12:		1
15:		1
16:		1
Ave	rage: 6.6 pl	ays

Fewest: 1 (3x/TT/@ UA)

Most: 16 (81 yards in 7:26 @ UA)

TD DRIVE POSS. TIMES

0:01-1:005
1:01-2:00
2:01-3:006
3:01-4:006
4:01-5:004
5:01-6:00
6:01-7:001
7:01-8:001
Average: 3:06
Quickest: 0:06 (vs. TT, 1 play, 22 yards)
Longest: 7:26 (MSU, 16 plays, 81 yards)

Georgia's Overtime Record (8-7)

Home: 1-2; Away: 4-2; Neutral: 3-3 Bowl Game/CFP: 3-2 *SEC Games: 3-4 *Includes CFP National Championship)

* The Bulldogs are 1-2 in overtime games under Kirby Smart. Georgia's complete overtime history can be found on page 108 of the media guide.

Jan. 1, 2018: #3 Georgia beat #2 Oklahoma 54-48 (2OT) in Pasadena, Calif. (CFP Semifinal: Rose Bowl Game) Jan. 8. 2018: #4 Alabama beat #3 Georgia 26-23 in Atlanta, Ga. (CFP National Championship, Mercedes-Benz Stadium)

Oct. 12, 2019: South Carolina beat #3 Georgia 20-17 (2OT) in Athens, Ga.

INSIDE THE RED ZONE IN 2024

Inside 20 TD% Score% UGA 35 times 19 times Opp.

69% 47%

91% 84% 9 (4R, 5P) 8 3 (3TO) 7

*No Points due to: MFG=Missed FG; TO=Turnover; D=Downs; C=Clock Expired (took a knee).

vs. #14 CU: 1-2 (FG, Downs)

TT: 1-for-1 (FG)

@UK: 1-for-1 (FG)

AU: 2-for-2 (2 FGs)

@ #16 OM:

MSU: 3-for-3 (3 TDs)

@ #1 UT: 2-for-3 (2 TDs, D)

vs. UF: 2-for-2 (TD, FG)

Georgia's Red Zone Offense: The Bulldogs rank 26th nationally in Red Zone Offense. vs. #14 CU: 4-for-4 (3 TDs, FG) TT: 5-for-5 (3 TDs, 2 FGs) @UK: 3-for-3 (TD, 2 FGs) @#4 UA: 4-for-5 (4 TDs, TO) AU: 4-for-4 (4 TDs) MSU: 4-for-5 (3 TDs, FG, TO) @ #1 UT: 4-for-5 (3 TDs, FG, TO) vs. UF: 4-for-4 (3 TDs, FG) @ #16 OM:

Points Off Turnovers In 2024

*Georgia is -1 in Turnover Margin (82nd nationally).

vs. #14 CU: UGA 7 pts. off 1 TO; UGA had no TOs

@ #4 UA: UGA got 0 pts. off 1 TO: UA got 7 off 4 TO

MSU: UGA got 0 pts. off 1 TO; MSU got 10 off 2 TO

@ #1 UT: UGA got 17 pts. off 4 TO; UT got 7 off 3 TO

vs. UF: UGA got 14 pts. off 2 TO; UF got 10 off 3 TO

Bulldog Career INTs & Pick-Six *Georgia has 5 INTs this year (CJ Allen, KJ Bolden, Daylen Everette, Dan Jackson & Malaki Starks);

@UK: UGA got 3 pts off 1 TO; UGA had no TO

*Georgia has 48 points off 11 turnovers.

*Opponents have 34 points off 12 turnovers.

TT: UGA 7 pts. off 1 TO; UGA had no TO

AU: No turnovers by either team

Opponents have 11.

Big Plays In 2024

*Georgia has 31 plays of 25 yards or more this season while its opponents have 20.

G1 (LG): #1 UGA: 5 (40-yd TD pass, Beck to Humphreys; 40-yd rush Frazier); #14 CU: 1 (36-yd pass, Klubnik to Williams)

G2 (LG): #1 UGA: 4 (50-yd TD pass, Beck to Smith); TT: 1 (26-yd rush A. Littles)

G3 (LG): #1 UGA: 2 (33-yd pass, Beck to Lovett-2); UK: 0 G4 (LG): #2 UGA: 7 (67-yd TD pass, Beck to Bell); #4 UA: 7 (75-yd TD pass Milroe to Williams)

G5 (LG): #5 UGA: 3 (33-yd pass, Beck to Luckie); AU: 3 (38-yd TD rush J. Hunter)

G6 (LG): #5 UGA: 6 (55-yd pass, Beck to Smith); MSU: 3 (72-yd pass, Van Buren to Craver)

G7 (LG): #5 UGA: 1 (43-yard pass, Beck to Delp) #1 UT: 2 (36-yd INT Ret. J. Barron)

G8 (LG): #2 UGA: 4 (34-yard pass, Beck to Smith) UF: 3 (43-yd TD pass, Lagway to Mizell)

Bulldog Career Sacks

*Georgia has 20 sacks this year; Opponents have 10.						
Bulldog	'24	'23	,22	'21	'20	Total
Mykel Williams, DL	2	4.5	4.5	n/a	n/a	11
Jalon Walker, LB	4.5	5	1	n/a	n/a	10.5
Chaz Chambliss, LB	3	0	2	0.5	n/a	5.5
Smael Mondon, Jr., LB	0	3	1	1	n/a	5
T. Ingram-Dawkins, DL	3	1	0	0	n/a	4
Warren Brinson, DL	0	2	1	1	0	4
Nazir Stackhouse, DL	0	2	0	1	0	3
Christen Miller, DL	1	1	0	n/a	n/a	2
Raylen Wilson, LB	1.5	0.5	n/a	n/a	n/a	2
Damon Wilson II, LB	1	0.5	n/a	n/a	n/a	1.5
CJ Allen, LB	0	1	n/a	n/a	n/a	1
KJ Bolden, S	1	n/a	n/a	n/a	n/a	1
Daylen Everett, CB	1	0	0	n/a	n/a	1
Gabe Harris Jr., LB	1	0	n/a	n/a	n/a	1
Jordan Thomas, DL	1	n/a	n/a	n/a	n/a	1

Putting Points On The Board

*Georgia ranks 3rd in NCAA history for consecutive games scoring and among schools with active streaks: 456 games (1988-present) Florida 400 games (1991-present) TCU Georgia 381 games (1995-present)

Bulldog TD Last INT INT vs. #14 CU24 Malaki Starks, S 6 0 Dan Jackson, S 3 0 @ #4 UA24 Daylen Everette, CB 2 0 @ #1 TX244 CJ Allen, LB 1 0 vs. UF24 KJ Bolden, S 0 MSU24 Chaz Chambliss, LB 0 BS23 UTM23 Kvron Jones, Star 1 Smael Mondon, Jr., LB 0 vs. #11 LSU22 Nazir Stackhouse, DL 1 0 #14 MIZ23

Bulldog Career Fumble Recoveries

*Georgia has 6 FR this year (Daylen Everette, Dan Jackson, Jalon Walker-2, I Opponents have 1.

Bulldog	FR	Last FR
Jalon Walker, LB	2	vs. UF24
Damon Wilson II, LB	2	@ #1 TX24
Daylen Everette, CB	1	@ #1 TX24
Dan Jackson, S	1	TT24
Cole Speer, WR	*1	vs. #4 FSU23
Mykel Williams, DE	1	vs. #4 FSU23
Warren Brinson, DL	1	vs. #11 LSU22
T. Ingram-Dawkins, DE	1	#2 Tenn22
*on Special Teams		

Damon Wilson II-2);				
Last FR				
vs. UF24				
@ #1 TX24				
@ #1 TX24				
TT24				
vs. #4 FSU23				
vs. #4 FSU23				
vs. #11 LSU22				

TD (Rush/Pass) FG 24 (15R, 9P)

65th nationally in Red Zone Defense.

@ #4 UA: 4-for-5 (3 TDs, FG, TO)

3 (TO, 2D)

Opponent's Red Zone Offense: The Bulldogs are

*No Points



STARTING STREAKS OFFENSE '23 '20 TOT. CONS. '24 '22 '21 Carson Beck, QB 14 RS 22 8 22 5 21 11 Dillon Bell, WR 8 8 n/a n/a Drew Bobo, C 2 RS n/a n/a 2 _ Oscar Delp, TE 7 10 17 n/a n/a _ 7 Trevor Etienne, RB 7 ^1 _ n/a n/a 8 8 9 Dylan Fairchild, OG 10 RS n/a 18 Earnest Greene III OT RS 22 22 8 14 n/a n/a London Humphreys, WR 1 +5 6 n/a n/a n/a _ Michael Jackson III, WR &1 &2 3 n/a _ _ Dominic Lovett, WR 3 7 ~6 ~6 n/a 22 2 Lawson Luckie, TE 4 _ n/a n/a 4 1 n/a 5 Micah Morris OG 5 5 _ n/a Jaden Rashada, QB _ <u>`2</u> n/a n/a n/a 2 _ 3 Tate Ratledge, RG 13 14 1/Inj. RS 31 _ Branson Robinson, RB 1 Inj. _ n/a n/a 1 _ Arian Smith, WR 5 2 RS 7 _ *Xavier Truss, OT 8 13 11 14 _ 1 36 Jared Wilson, C 6 n/a 6 2 Colbie Young, WR 2)11 19)6 n/a n/a _ Ben Yurosek, TE 2 \$6 \$12 \$11 31 1 '24 TOT. CONS. DEFENSE '23 '22 '20 21 Joenel Aguero, Star 3 n/a n/a n/a 3 5 13 CJ Allen, ILB 8 13 n/a n/a n/a KJ Bolden, DB 1 n/a n/a n/a n/a 1 1 Warren Brinson, DL 4 5 1 1 _ Chaz Chambliss, OLB 6 14 _ _ n/a 20 4 Daylen Everette, DB 8 14 n/a n/a 22 22 Gabe Harris LB 1 n/a 1 _ n/a n/a Julian Humphrey, DB 8 _ n/a n/a 8 8 *Dan Jackson, S 7 1 1/Inj. 13 4 _ _ 7 Tyrion Ingram-Dawkins, DE 7 n/a 7 _ _ Christen Miller, DL 7 n/a n/a 7 6

Damon Wilson, LB 2 2 n/a n/a Ravlen Wilson, ILB 1 n/a 1 n/a n/a Note: RS=Redshirted; *RS in 2019; n/a=not at D1 school yet; inj=injured; ^@Florida; +@Vanderbilt; &@Southern California; ~@ Missouri; `@ Ariz. State;)@Miami, Fla.; \$@Stanford

28

36

36

6

13

_

36

1

5

_

_

n/a

n/a

_

n/a n/a

n/a n/a 2

n/a n/a

n/a n/a

11 13

14 15

14 14

_

9 2

_

4

7

8

2

6

2

Smael Mondon ILB

Nazir Stackhouse, N

JaCorey Thomas, Star

Mykel Williams, DE

Malaki Starks, DB

Jalon Walker, LB

A Total of 18 First-Time Starters In 2024

#14 CU (6): L. Luckie (TE), B. Robinson (RB), J. Wilson (C), J. Humphrey (DB), C. Miller (DL), J. Thomas (Star); TT (6): J. Aguero (Star), T. Etienne (RB), G. Harris (LB), T. Ingram-Dawkins (DE), J. Walker (LB), C. Young (WR); UK (2): L. Humphreys (WR), D. Wilson (LB); @ #4 UA (1): M. Morris (RG) AU: D. Bobo (C), B. Yurosek (TE); MSU: None; @ #1 TX: None; vs. UF (1): KJ Bolden (DB)

The True Freshman Experience

The Bulldogs had 13 true freshmen make their debut in the 2024 season-opening win over #14 Clemson in Atlanta: KJ Bolden (S), Nate Frazier (RB), Ellis Robinson IV (CB), Joseph Jonah-Ajonye (DE), Jordan Thomas (DL), Justin Williams (LB), Chris Cole (LB), Daniel Calhoun (OL), Jahzare Jackson (OT), Jaden Redell (TE), Colton Heinrich (TE), Chauncey Bowens (RB) and Quintavius Johnson (LB).

The Bulldog Captains In 2024

vs. #14 CU: C. Beck, T. Ratledge, J. Walker & M. Williams TT: C. Jones, X. Truss, C. Chambliss, N. Stackhouse @UK: T. Etienne, Ratledge, S. Mondon, M. Starks @#4 UA: Beck, Etienne, Starks, Walker AU: Bell, Greene III, Allen, Jackson MSU: Jones, Smith, Chambliss, Stackhouse @ #1 TX: Beck, Etienne, Starks, Walker vs. UF: Beck, Ratledge, Allen, Chambliss @ #16 OM: #7 Tenn: UMASS: GT:

2024 Assistant Coaches (*Press Box on Gameday)

*Mike BoboJohn & Alice Sands Offensive Coordinator - Quarterbacks {2nd} Glenn Schumann ... Fain & Billy Slaughter Defensive Coordinator - Inside Linebackers {9th} Travaris Robinson Co-Defensive Coordinator - Safeties {1st} *Todd Hartley Assistant Head Coach - Tight Ends {6th} Josh CrawfordRun Game Coordinator - Running Backs {1st} James Coley Assistant Coach - Wide Receivers {1st} Tray ScottAssistant Coach - Defensive Line {8th} Stacy SearelsAssistant Coach - Offensive Line {3rd} *Chidera Uzo-DiribeAssistant Coach - Outside Linebackers {3rd} *Donte WilliamsAssistant Coach - Defensive Backs {1st}

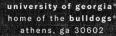
	2024 GAME-BY-GAME STARTERS										
GAME	WR	LT	LG	С	RG	RT	TE	WR	QB	RB	MULTIPLE
vs. #14 CU (W)	Smith	Greene	Fairchild	Wilson	Ratledge	Truss	Delp	Bell	Beck	B. Robinson	Luckie (TE)
TT (W)	Young	Greene	Fairchild	Wilson	Ratledge	Truss	Delp	Bell	Beck	Etienne	Luckie (TE)
@ UK (W)	Young	Greene	Fairchild	Wilson	Ratledge	Truss	Delp	Bell	Beck	Etienne	Humphreys (WR)
@ #4 UA (L)	Smith	Greene	Fairchild	Wilson	Morris	Truss	Delp	Bell	Beck	Etienne	Lovett (WR)
AU (W)	Smith	Greene	Fairchild	Bobo	Morris	Truss	Delp	Bell	Beck	Etienne	Yurosek
MSU (W)	Smith	Greene	Fairchild	Bobo	Morris	Truss	Delp	Bell	Beck	Etienne	Luckie
@ #1 TX (W)	Smith	Greene	Fairchild	Wilson	Morris	Truss	Delp	Bell	Beck	Etienne	Lovett (WR)
vs. UF (W)	Yurosek (TE)	Greene	Fairchild	Wilson	Morris	Truss	Luckie	Bell	Beck	Etienne	Lovett (WR)
@ #16 OM											
Consecutive	1	22	9	2	5	11	1	11	22	7	2
Career	31	22	18	6	5	36	4	21	22	8	22
GAME	DL	DL	OLB	ILB	ILB	STAR	СВ	СВ	S	s	MULTIPLE
vs. #14 CU (W)	Stackhouse	Miller	Chambliss	Allen	Mondon	Thomas	Humphrey	Everette	Starks	Jackson	Williams (DL)
TT (W)	Stackhouse	Ing-Dawkins		Allen	Mondon	Aguero	Humphrey	Everette	Starks	Jackson	Walker (LB)
@ UK (W)	Stackhouse	Ing-Dawkins		Allen	Mondon	D. Wilson (LB)	Humphrey	Everette	Starks	Jackson	Miller (DL)
@ #4 UA (L)	Stackhouse	Ing-Dawkins		Allen	Mondon	Williams (DL)	Humphrey	Everette	Starks	Jackson	Miller (DL)
AU (W)	Stackhouse	Ing-Dawkins		Allen	Chambliss	Aguero	Humphrey	Everette	Starks	Jackson	Miller (DL)
MSU (W)	Stackhouse	Ing-Dawkins		Allen	Chambliss	Wilson	Humphrey	Everette	Starks	Jackson	Miller (DL)
@ #1 TX (W)	Stackhouse	Ing-Dawkins		Allen	Chambliss	Aguero	Humphrey	Everette	Starks	Jackson	Miller (DL)
vs. UF (W)	Brinson	Ing-Dawkins		Allen	Chambliss	Thomas	Humphrey	Everette	Starks	Bolden	Miller (DL)
@ #16 OM	Dimoon	ing Dawkins	Hantol	7 mon	Chambiliss	THOMAS	maniphicy	Lielette	Starks	Dolaell	(DL)
Consecutive	1	7	5	13	4	1	8	22	36	1	6
Career	5	7	6	13	20	2	8	22	36	1	7

BULLDOG CAREER HIGHS

Georgia Bulldogs

	DC	LLDOU CAREE	A mono			
RUNNING BACKS	ATT. (G)	YDS. (G)	TDS (G)	LG	(G) 1	100-YD GAMES
Chauncey Bowens	3 (2x/TT24)	14 (TT24)	-	8 (1	T24)	-
Trevor Etienne (@UF 22-23)	23 (UT23)	172 (UT23)	3 (2x/TX24)	851	D (SC22)	3
Nate Frazier	19 (UF24)	83 (CU24)	1 (2x/UF24)		(CU24)	_
Cash Jones	5 (FSU23)	65 (VU23)	1(3x/CU24)		VU23)	_
Dwight Phillips, Jr.	1 (UF24)	4 (UF24)	1 (UF24)		JF24)	_
Branson Robinson	12 (AU22)	98 (AU22)	2 (TCU23)	· · · · · · · · · · · · · · · · · · ·	(AU22)	_
Roderick Robinson II	8 (UTM23)	70 (FSU23)	1 (2x/BSU23)		(OM23)	_
	0 (0111125)	***Others***		50 ((011125)	
Carson Beck, QB	8 (2x/UA24)	30 (OM23)	1 (4x/UA23)	20.0	(SC22)	_
Dillon Bell, WR	7 (SC23)	33 (UF24)	1 (3x/UA24)		(JC22) (UF24)	
Anthony Evans III, WR	1 (3C23) 1 (2x/MSU24)	52 (MSU24)	-		(MSU24)	-
London Humphreys, WR (@VU 23)		52 (MSO24) 5 (Hawaii23)	_		Hawaii23)	—
Michael Jackson III (@USC 21-23)	1 (Hawaii23) 1 (2X/AZ22)	53 (AZ22)	_	· · · · · · · · · · · · · · · · · · ·	(AZ22)	_
	· · · · ·	· · · · ·	_		· · · ·	
Jaden Rashada, QB (@ASU 23)	6 (AZ23)	18 (AZ23)			(AZ23)	-
Arian Smith, WR	1 (5x/UF24)	33 (UT23)	-		(UT23)	-
Gunner Stockton, QB	7 (FSU23)	46 (FSU23)	-		(2x/FSU23)	—
Ben Yurosek (@Stanford 20-23)	5 (USC23)	50 (USC22)	-	50 ((USC22)	-
QUARTERBACKS	ATT. (G)	COMP. (G)	YDS (G)	TDS(G)	LG (G)	INT (G)
Carson Beck	50 (UA24)	36 (MSU24)	459 (MSU24)		67TD (UA24)	3 (3x/UF24)
Collin Drake	1 (FSU23)	1 (FSU23)	2 (FSU23)	· · · ·	2 (FSU23)	_
Jaden Rashada (@ASU 23)	31 (SoUtah23)	18 (SoUtah23)	236 (SoUtah23)		65TD (OSU23)) 2 (AZ23)
Gunner Stockton	12 (TT24)	10 (TT24)	96 (FSU23)	· · · · · ·	31 (FSU23)	1 (UAB23)
	12(1121)	**Others**) (2(10020)	01 (10020)	1 (011020)
Dillon Bell, WR	1 (UT23)	1 (UT23)	18 (UT23)	1 (UT23)	18TD (UT23)	-
RECEIVERS/TIGHT ENDS	REC.(G)	YDS. (G)	TDS (G)	LG	(G) 1	00-YD GAMES
Dillon Bell	5 (5x/MSU24)	100 (UA24)	1 (9x/MSU24)		D (UA24)	1
Luke Bennett	1 (FSU23)	2 (FSU23)	-		SU23)	_
Oscar Delp	3 (4x/FSU23)	50 (BSU23)	1 (4x/MIZZ23	· · · · · · · · · · · · · · · · · · ·	TX24)	_
Anthony Evans III	4 (MSU24)	41 (MSU24)	1 (FSU23)	· · ·	UA24)	_
London Humphreys (@VU 23)	4 (WF23)	109 (WF23)	1(5x/CU24)		D (UNLV23)	2
Michael Jackson III (@USC 21-23)	6 (2x/ND23)	105 (W125) 115 (CAL22)	2 (CAL22)		D(CAL22)	1
Dominic Lovett	9 (VU23)	89 (UK24)	1 (7x/UF24)		UF23)	-
Lawson Luckie	3 (MSU24)	43 (TT24)	1 (4x/MSU24)		D (TT24)	_
Jaden Reddell	1 (TT24)	5 (TT24)	-		T24)	_
Arian Smith	6 (2x/TX24)	134 (MSU24)	- 1 (10x/MSU24		D (OSU22)	3
	· · · · ·	· · · · ·	,	·	· · · ·	
Cole Speer	2 (TT24)	17 (TT24)	-		TT24)	_
Nitro Tuggle	1 (TT24)	9 (TT24)	-		T24)	
Sacovie White	2 (TT24)	22 (TT24)	- 1 (5 /II		TT24)	-
Ben Yurosek (@Stanford 21-23)	10 (ASU22)	138 (Hawaii23)	1 (5x/Hawaii2	/	D (ND21)	2
Colbie Young (@Miami 22-23)	9 (VT22)	127 (DU22) ***Others***	2 (DU22)	/11	D (VT22)	2
Trevor Etienne, RB (@UF 22-23)	6 (2x/MSU24)	43 (ARK23)	1 (MIZ23)	41 (ARK23)	-
Nate Frazier, RB	2 (UF24)	24 (CU 24)	_	24 (CU24)	_
Cash Jones, RB	4 (UTM23)	37 (UF24)	1 (2x/UF24)	30 (UA24)	_
Dwight Phillips Jr., RB	1 (TT24)	9 (TT24)			T24)	_
Branson Robinson, RB	2(2x/TT24)	21 (TT24)	_	· · · · · · · · · · · · · · · · · · ·	TT24)	_
,	× /	× ,			. /	

TACKLES



KIRBY SMART QUICK FACTS

· Ninth season as Georgia coach

• Career Record: 101-17 (.856)

• 2021 & 2022 NATIONAL CHAMPIONS

• 2017 CFP national runner-up

• One of just two active coaches with multiple national titles (Dabo Swinney-Clemson, '16 & '18)

• T5th fastest coach in NCAA FBS history to win 100 games, doing it in 117; Fastest to do it in SEC history

• Best record & winning percentage (85-15, .850) after

his first 100 games of any coach in SEC history • 2017, 2022 SEC Champions • SEC Eastern Division

Champs 2017-19 & 21-23 • Georgia has been ranked in the top five nationally in

Scoring Defense five times including leading the nation in 2019 & 2021; Been ranked in the top 10 in Scoring Offense the past three years (2021-23)

• 2017 George Munger award (National Coach of the Year by Maxwell Club)

• Three-Time SEC Coach of the Year, 2017, 2021-22

· Bulldogs have won two Butkus Awards and two Mackey Awards, One Outland Trophy, Bednarik Award, Thorpe Award, Groza Award, Manning Award & Burlsworth Trophy; Two NFF Scholar-Athlete Awards, One Heisman Trophy finalist

• 20 1st-team All-Americans

• 17 First Round NFL Draft picks

• 63 NFL Draft Picks

· 242 players on SEC Academic Honor Rolls, including a high of 43 on the 2023 team

• On midseason watch list for 2024 Paul "Bear" Bryant Coach of the Year Award and 2024 Dodd Trophy

THE SMART FILE

Full Name: Kirby Paul Smart Birthdate: Dec. 23, 1975 Birthplace: Montgomery, Ala. Wife: Mary Beth Children: Twins, Weston and Julia (16) and Andrew (12) High School: Bainbridge HS (Ga.) College: Georgia '98 (BBA/Finance); Florida State '03 (MS/Phys. Ed.)

COACHING EXPERIENCE

COACHING EATERIENCE					
Years	School/Team	Position			
1999	Georgia	Admin. Asst.			
2000	Valdosta State	Defensive Backs			
2001	Valdosta State	Def. Coord.			
2002-03	Florida State	Grad. Assistant			
2004	LSU	Defensive Backs			
2005	Georgia	Running Backs			
2006	Miami (NFL)	Safeties			
2007	Alabama	Asst. HC/DBs			
2008-13	Alabama	Def. Coord./ILBs			
2014	Alabama	Asst. HC/DC/Safeties			
2015	Alabama	Def. Coord./ILBs			
2016-Current	Georgia	Head Coach			

THE SMART RECORD

Year	W	L	Pct.	SEC	Bowl AP Final R	ank
2016	8	5	.615	4-4	Liberty	NR
2017	13	2	.867	8-2 *	CFP Rose/NCG	2nd
2018	11	3	.786	7-2 *	Sugar	T7tł
2019	12	2	.857	7-2 *	Sugar	4th
2020	8	2	.800	7-2	Peach	7th
2021	14	1	.933	9-1 *	CFP Orange/NCG	1st
2022	15	0	1.000	9-0 *	CFP Peach/NCG	1st
2023	13	1	.929	8-1 *	Orange	4th
2024	7	1	.875	5-1		

Total 101 17 .856 *64-15

*3-5 (includes 2017-19, '21, '22, '23 SECCGs, 2018 & 2022 CFPNC)

UGA PLAYING EXPERIENCE

Georgia (1995-98): Four-year letterman as defensive back. First team All-SEC in '98; 13 career interceptions; four-time member of SEC Academic Honor Roll.

TOP IND. SINGLE GAME PERFORMANCES IN THE SMART ERA

Rushing Yards: 222, Nick Chubb vs. #22 UNC in Atlanta (9/3/16)

Rushing TDs: 3, Sony Michel vs. UK (11/18/17); vs. #2 Oklahoma in CFP Semifinal Rose Bowl (1/1/18); Daijun Edwards vs. AU (10/8/22); Trevor Etienne @ #1 Texas (10/19/24); Longest Rush: 83-TD, D'Andre Swift @ #9 UK (11/3/18) Passing Yards: 459, Carson Beck vs. MSU (10/13/24); Passing TDs: 5, C. Beck (TT-9/7/24), S. Bennett (UAB-9/11/21) Receiving Yards: 197 (8 rec.), Jermaine Burton vs. MSU (11/21/20); Receiving TDs: 2, by nine Bulldogs multiple times Longest Pass/TD Pass: 89-TD, S. Bennett to Brock Bowers vs. UAB (9/11/21)

Tackles: 15. Nakobe Dean vs. #8 UF in Jacksonville (11/7/20)

Sacks: 3, Trenton Thompson vs. TCU (12/30/16); Azeez Ojulari vs. #8 UC in Peach Bowl (1/1/21); Channing Tindall @ UT (11/13/21); Jalon Walker @ #1 Texas (10/19/24)

TFL: 3, Azeez Ojulari vs. #7 AU (10/3/20), vs. #8 UC in Peach Bowl (1/1/21); Trenton Thompson vs. Nicholls (9/10/16); Channing Tindall @ UT (11/13/21); Jalon Walker @ #1 Texas (10/19/24)

30 DEFENSE AND SPECIAL TEAMS SCORES UNDER SMART, 11 SINCE 2021

* The Bulldogs are 27-1 (loss came versus #8 UF in 2020) when they register a non-offensive score under Smart. * In 2023, freshman DB Kyron Jones returned an INT versus UT Martin 26 yards for a score; redshirt sophomore Mekhi Mews took a punt return 69 yards for a touchdown against Ball State; and Joenel Aguero blocked a punt for a safety versus Florida.

* In 2022, the Bulldogs had a safety on a blocked punt versus Kent State and Chris Smith ran a blocked field goal back 96 vards for a touchdown versus No. 14 LSU.

* In 2021, Georgia had six of these scores: Smith's 74-yd INT return (#3 CU); Jamon Dumas-Johnson's 20-yd INT return (UAB); Safety (SC); Zamir White 0-yd return of blocked punt (#8 ARK); Nakobe Dean's 50-yd INT return (UF); Safety (UM); Kelee Ringo's 79-yd INT return (UA/CFP National Championship Game).

DEFENSIVE SCORING IN THE SMART ERA (108 Points: 16 TDs, 6 Safeties)

2016: 14 points in 3 different games (Pick-Six, Fumble Ret., Safety); 2017: 6 points in one game (Fumble Ret.); 2018: 12 points in 2 different games (Pick-Six, Fumble Ret.); 2019: 18 points in 3 different games (2 Fumble Ret., 1 Fumble Rec.); 2020: 22 points in 4 different games (2 Pick-Sixes 1 Fumble Ret., 2 Safeties); 2021: 28 points in 6 different games (4 Pick-Sixes, 2 Safeties); 2022: none; 2023: 8 points in two games (Pick-Six Safety)

48 POINTS ON BIG SPECIAL TEAMS PLAYS UNDER SMART

2016: 12 points in 2 games (KOR, PR); 2017: none; 2018: 12 points in 2 games (PR, Blocked Punt Ret.); 2019: none; 2020: none; 2021: 8 points in 2 games (Blocked Punt Ret.; Safety/Blocked Punt); 2022: 8 points in 2 games (Safety/Blocked Punt; Blocked FG Ret.); 2023: 8 points in 2 games (PR, Safety)

13 VICTORIES WHEN TIED OR TRAILING LATE

SEASON	OPPONENT	START OF 4TH QUARTER OR DEFICIT	FINAL
2016	% #22 UNC	Trailed 24-23	33-24
2016	@ Missouri	Trailed 27-21	28-27
2016	@ Kentucky	Trailed 21-16	27-24
2016	#8 Auburn	Tied 7-7	13-7
2016	^TCU	Trailed 23-21	31-23
2017	@ #24 Notre Dame	Trailed 17-16, trailed 19-17 with 10:21 left	20-19
2017	\$ #2 Oklahoma (CFP Semi)	Tied 31-31, trailed 45-38 with 0:55 left	54-48 2OT
2020	~ #8 Cincinnati	Trailed 21-10, trailed 21-19 with :03 left	24-21
2022	! #1 Alabama (CFP NCG)	Trailed 18-13 with 10:14 left	33-18
2022	@ Missouri	Trailed 19-12, trailed 22-12 with 14:09 left	26-22
2022	~ #4 Ohio State (CFP Semi)	Trailed 38-24, trailed 41-35 with 2:43 left	42-41
2023	@ Auburn	Tied 17-17, tied 20-20 with 6:21 left	27-20
2024	@ Kentucky	Trailed 9-6	13-12
2024	vs. Florida in Jax.	Tied 20-20 with 7:29 left	34-20
%Chick-fil-A Kicko	ff Classic · A iberty Rowl · \$Rose Rowl	Game · ~Chick-fil-A Peach Bowl · /CFP National Cha	mnionshin

%Chick-fil-A Kickoff Classic; ^Liberty Bowl; \$Rose Bowl Game; ~Chick-fil-A Peach Bowl; !CFP National Championship

MOST GAMES COACHING AP NO. 1 TEAM

Rk.	Coach (School, Seasons at No. 1)	Games	Rec.	Pct.
1.	Nick Saban (UA, 2008-2022)	98	88-10	89.8
T2.	Woody Hayes (Ohio St., 1954-75)	45	40-4-1	90.0
T2.	Bobby Bowden (FSU, 1988-2000)	45	40-5	88.9
4.	Kirby Smart (Georgia, 2021-24)	*35	33-2	94.3

*In school history, Georgia has played 45 games as the No. 1 ranked team and has a record of 41-4 in those contests (91.1%). Prio to Smart, these games were in 1942 (2-1), 1980 (3-0), 1982 (2-1) and 2008 (1-0).

GEORGIA BULLDOG COVERAGE ON WAGA FOX 5 ATLANTA

"Kirby Smart All Access Presented by Piedmont Healthcare" - This half-hour program will air Monday at 7 p.m. during football season and offer viewers a behind-the-scenes look through the preparation ahead of each game, from exclusive interviews with coaches and players, to features showcasing what it takes to build and maintain a championship program.

"Bulldogs Final" - This short wrap-up program will air on Saturday nights of UGA football games, with a repeat Sunday mornings, and will include highlights, analysis, and exclusive content from that week's game. "Bulldogs Now Presented by Hoffman Financial" - This weekly, half-hour program on Saturdays at 8 a.m. will deliver exclusive access and the latest updates on the Georgia Bulldogs all year round. Outside of football season, the show will feature the latest news, in-depth features and updates on all 21 UGA sports programs.

INSIDE THE NUMBERS UNDER SMART

CALL IN THE WATCHEST

Overall	101-17
Home	47-4
Away	32-5
Neutral	22-8
College Football Playoffs	5-1
CFP National Championship	2-1
NFL Stadiums	20-8
Home vs Ranked Opponents	13-1
Away vs Ranked Opponents	8-5
Neutral vs Ranked Opponents	16-8
Versus #1 Ranked Opponents	3-1
Home vs Top-10 Opponents	6-0
Away vs Top-10 Opponents	2-3
Neutral vs Top-10 Opponents	12-6
Day Game	67-13
Night Game	34-4
After Bye Week	11-2
*SEC	*64-15
Non-Conference	36-2
UGA Scores First	72-9
Opponent Scores First	28-9
	83-4
Leading at Half Trailing at Half	15-12
Tied at Half	3-1
Overtime	1-2
Scoring 30 or More Points	74-2
Scoring 20 or More Points	95-10
Scoring 20 or Less Points	6-7
Rushing For Less Than 100 Yards	4-7
Rushing For Over 100 Yards	96-10
Rushing For Over 200 Yards	54-2
Passing For Less Than 100 Yards	4-0
Passing For Over 300 Yards	29-3
Total Offense Less Than 300 Yards	5-5
Total Offense More Than 400 Yards	73-8
Allowing 20 or Less Points	79-1
Allowing 20-29 Points	21-7
Allowing 30-39 Points	2-5
Allowing 40 or More Points	2-5
Allowing Less Than 100 Yards Rushing	60-1
Allowing Less Than 300 Yards Total Offense	62-3
Allowing 400 or More Yards Total Offense	5-9
Having a 100 Yard Rusher	36-3
Allowing a 100 Yard Rusher	4-4
No Turnovers	36-3
No Takeaways	22-8
After A Loss	14-3
August	2-0
September	32-2
October	24-6
November	30-3
December	7-4
January	5-2

* Includes 2017 SECCG win; 2018 SECCG app.; 2018 CFP National Champ.; 2019 SECCG app.; 2021 SECCG App.; 2022 CFP National Champ. win; 2022 SECCG win; 2023 SECCG app.

Academic & Community Service In The Smart Era

* The University of Georgia ranked No. 20 in U.S. News & World Report's 2024 ranking of the best public universities in the nation, marking the eighth consecutive year that UGA has placed in the top 20.

*The 2024 Bulldogs feature nine players who will get to wear the "SEC Graduate" patch on their uniform: Carson Beck, Warren Brinson, Luke Collins, Beau Gardner (UCLA), Charlie Ham (Duke, also has a master's in management studies), Dan Jackson, Micah Morris, Xavier Truss and Benjamin Yurosek (Stanford). * In 2023, offensive lineman Chad Lindberg was named an Academic All-American.

* A total of 242 players have made the SEC Academic Honor Roll including a high of 43 from the 2023 team.

* Under Smart, 18 Bulldogs have been named National Football Foundation (NFF) Hampshire Society Members. The society is comprised of football players from all divisions who maintained a cumulative GPA of 3.2 or better in their career, were starters or significant contributors and have completed their final year of eligibility. The most recent members were Chad Lindberg, Ladd McConkey, Sedrick Van Pran and Jared Zirkel.

* McConkey, a 2nd round pick of the L.A. Chargers, became the 15th Bulldog since 1966 to be named a Campbell Trophy finalist and NFF National Scholar-Athlete Award winner. He received an \$18,000 postgraduate scholarship to use when he's done playing professional football. Georgia leads the SEC and is tied for sixth nationally with its 15 honorees.

* In the area of community service in 2024, **Malaki Starks** became the 24th Bulldog since 1992 to earn a spot on the AFCA Good Works Team, which honors 22 men annually. Georgia's 24 recipients leads the nation.

* Members of the 2024 squad took part in the 20th annual Bulldogs Battling Breast Cancer charity golf tournament this past summer. It has raised more than \$2 million since the event began in 2004.

*In October of 2023 and 2024, the team participated in the Chick-fil-A Dawg Bowl. It was led by former Bulldog coach Mark Richt and raised more than \$750,000 each year for Parkinson's and Crohn's disease.

* Former Bulldog defensive lineman Travon Walker, who was the No. 1 overall draft pick in 2022 (Jacksonville) donated \$44,000 to the UGA Athletic Association with the money earmarked for athletic training.

* Former All-American and NFL linebacker Jarvis Jones, who currently serves as UGA football's Player Connection Coordinator, was one of three former Bulldog greats selected to the UGA Athletic Association's 2023 class for the Circle of Honor. It is the highest honor a Bulldog can receive.

* NFL veteran Fernando Velasco (UGA 2003-07) was named to UGA's 40 Under 40 Class of 2023. Currently, he is Director of Player Development for the Atlanta Falcons.

* In September of 2020, it was announced that Kirby and Mary Beth Smart contributed \$1 million to UGA and the Athletic Association's new social justice program, scholarships for senior athletes whose seasons were affected by the pandemic and the expansion of the football program.

Development Leads Bulldogs To NFL Career

A total of 63 Bulldogs have been selected in the NFL Draft under Smart.

☞ Eight Bulldogs were selected in the 2024 NFL draft including two in the first round.

• Georgia's total of 25 players selected in the 2022 & 2023 NFL Draft were the most by a single school in consecutive drafts in the modern era (since 1967).

• Georgia had a record 15 players selected in the 2022 draft including five in the first round starting with the No. 1 overall pick, Travon Walker, DL (Jacksonville).

• Ten Bulldogs were selected in the 2023 NFL draft with three in the first round.

55 Bulldogs On NFL Teams In 2024

+Lorenzo Carter, LB Charlie Woerner, TE Ben Cleveland, OL Nick Moore, SN Roquan Smith, LB *Lewis Cine, S James Cook, RB Zion Logue, DT Sedrick Van Pran, C D'Andre Swift, RB *Trey Hill, C Kendall Milton, RB Amarius Mims, OL Nick Chubb, RB *Jake Fromm, QB Javon Bullard, DB John FitzPatrick, TE Eric Stokes, DB Quay Walker, LB Devonte Wyatt, DL Kamari Lassiter, CB Tyson Campbell, DB Travon Walker, DL Mecole Hardman, WR Malik Herring, DL Brock Bowers, TE John Jenkins, DL Christopher Smith, DB Zamir White, RB Ladd McConkey, WR Jamaree Salyer, OL

Atlanta Falcons Atlanta Falcons Baltimore Ravens Baltimore Ravens Baltimore Ravens **Buffalo Bills Buffalo Bills Buffalo Bills Buffalo Bills** Chicago Bears Cincinnati Bengals Cincinnati Bengals Cincinnati Bengals Cleveland Browns Detroit Lions Green Bay Packers Houston Texans Jacksonville Jaguars Jacksonville Jaguars Kansas City Chiefs Kansas City Chiefs Las Vegas Raiders Las Vegas Raiders Las Vegas Raiders Las Vegas Raiders Los Angeles Chargers Los Angeles Chargers

Stetson Bennett, QB Los Angeles Rams +Derion Kendrick, DB Los Angeles Rams Warren McClendon, OL Los Angeles Rams Los Angeles Rams Matthew Stafford, QB Channing Tindall, LB Miami Dolphins ^Isaiah Wynn, OL Miami Dolphins +David Andrews, C New England Patriots *Kearis Jackson, WR New York Giants New York Giants Azeez Ojulari, LB +Andrew Thomas, OL New York Giants Jalen Carter, DL Philadelphia Eagles Jordan Davis, DL Philadelphia Eagles Philadelphia Eagles Nakobe Dean LB Kelee Ringo, DB Philadelphia Eagles *Marcus Rosemy-Jacksaint, WR Philadelphia Eagles Nolan Smith, LB Philadelphia Eagles Broderick Jones, OL Pittsburgh Steelers George Pickens, WR Pittsburgh Steelers Darnell Washington, TE Pittsburgh Steelers Robert Beal, DL San Francisco 49ers Chris Conley, WR San Francisco 49ers Leonard Floyd, LB San Francisco 49ers Kenny McIntosh, TB Seattle Seahawks Tykee Smith, S Tampa Bay Buccaneers

As of Nov. 3, 2024 *practice squad; +injured reserve; ^physically unable to perform

university of georgia® home of the bulldogs* athens, ga 30602

YEARLY RESULTS IN THE **SMART ERA**

2016 (8-5, 4-4 SEC); Final Rank: NR/NR Captains: M. Smith (Def.); N. Chubb, B. Kublanow, S. Michel (Off.)

Date	UGRk	OppRk	Opp.	ResultCity
9/3	18	22	vs. UNC	W, 33-24Atlanta*
9/10	9	-	Nicholls	W, 26-24 Athens
9/17	16	-	@ Missouri	W, 28-27Columbia, MO*
9/24	12	23	@ Ole Miss	L, 45-14 Oxford, MS
10/1	25	11	Tennessee	L, 34-31 Athens
10/9	-	-	@ S. Carolina	W, 28-14 Columbia, SC
10/15	-	-	Vanderbilt	L, 17-16 Athens
10/29	-	14	vs. Florida	L, 24-10 Jacksonville, FL
11/5	-	-	@ Kentucky	W, 27-24Lexington, KY*
11/12	-	9	Auburn	W, 13-7 Athens
11/19	-	-	UL-Lafayette	W, 35-21 Athens
11/26	-	-	Ga. Tech	L, 28-27 Athens
		AUTC	ZONE LIBER	RTY BOWL
12/30	-	-	vs. TCU	W, 31-23 Memphis, TN

2017 (13-2, 7-1 SEC); Final Rank: 2/2 SEC CHAMPIONS

Captains: R. Smith (Def.); N. Chubb, S. Michel, T WA (Off)

I. Wynn (Off.)				
UGRk	OppRk	Opp.	ResultCity	
15	-	App. State	W, 31-10 Athens*	
15	24	@ Notre Dam	eW, 20-19 South Bend, IN*	
13	-	Samford	W, 42-14 Athens	
11	17	Miss. State	W, 31-3 Athens*	
7	-	@ Tennessee	W, 41-0 Knoxville, TN	
5	-	@ Vanderbilt	W, 45-14Nashville, TN	
4		Missouri	W, 53-14 Athens*	
3		vs. Florida	W, 42-7 Jacksonville, FL	
2		S. Carolina	W, 24-10 Athens	
2	10	@ Auburn	L, 40-17 Auburn, AL	
7		Kentucky	W, 42-13 Athens	
7		@ Ga. Tech	W, 38-7Atlanta	
	SEC	CHAMPIONS	HIP GAME	
6	4	vs. Auburn	W, 28-7Atlanta	
F	ROSE BO	OWL GAME (O	CFP Semifinal)	
3	2	vs. Oklahoma	W, 54-48 (2OT)Pasadena, CA	
	CFP	CHAMPIONSI	HIP GAME	
3	4	vs. Alabama	L, 26-23 (OT)Atlanta*	
	15 15 13 11 7 5 4 3 2 2 7 7 7 6 3	15 24 13 - 11 17 7 - 5 - 4 2 10 7 7 8 8 8 8 8 8 10 7 7 8 8 8 8 10 7 7 8 8 8 10 7 7 7 8 8 10 7 7 8 10 10 10 10 10 10 10 10 10 10	UGRk OppRk Opp. 15 - App. State 15 24 @ Notre Dam 13 - Samford 11 17 Miss. State 7 - @ Tennessee 5 - @ Vanderbilt 4 Missouri Missouri 3 vs. Florida Vs. Florida 2 10 @ Auburn 7 @ Ga. Tech SEC CHAMPIONSI 6 4 vs. Auburn ROSE BOWL GAME (C) 3 2 3 2 vs. Oklahoma	

2018 (11-3, 7-1 SEC); Final Rank: 7/8 SEC EASTERN CHAMPIONS Captains: J. Ledbetter (Def.); J. Fromm (Off.), L. Gaillard, E. Holyfield

L. Galliard, E. Holyneid					
Date	UGRk	OppRk	Opp.	ResultCity	
9/1	3	-	Austin Peay	W, 45-0 Athens	
9/8	3	24	@ S. Carolina	W, 41-17 Columbia, SC	
9/15	3	-	Mid. Tenn.	W, 49-7 Athens	
9/22	2	-	@ Missouri	W, 43-29Columbia, MO	
9/29	2	-	Tennessee	W, 38-12Athens	
10/6	2	-	Vanderbilt	W, 41-13 Athens*	
10/13	2	13	@ LSU	L, 36-16 Baton Rouge LA	
10/27	7	9	vs. Florida	W, 36-17 Jacksonville, FL	
11/3	6	9	@ Kentucky	W, 34-17 Lexington, KY	
11/10	5	24	Auburn	W, 27-10Athens*	
11/17	5	-	UMass	W, 66-27 Athens	
11/24	5	-	Ga. Tech	W, 45-21 Athens	
		SEC	CHAMPIONSH	IIP GAME	
12/1	4	1	vs. Alabama	L, 35-28 Atlanta	
		ALL	STATE SUGA	R BOWL	
1/1	5	15	vs. Texas	L, 28-21 New Orleans, LA	

2019 (12-2, 7-1 SEC); Final Rank: 4/4 SEC EASTERN CHAMPIONS

Captains: J. Fromm, A. Thomas, D. Swift (Off.), J.R. Reed (Def.)

Date	UGRk	OppRk	Opp.	ResultCity
8/31	3	-	@ Vanderbilt	W, 30-6Nashville, TN
9/7	3	-	Murray St.	W, 63-17 Athens
9/14	3	-	Arkansas St.	W, 55-0 Athens
9/21	2	7	Notre Dame	W, 23-17 Athens*
10/5	3	-	@ Tennessee	W, 43-14Knoxville, TN
10/12	3	-	S. Carolina	L, 20-17 (2OT)Athens
10/19	10	-	Kentucky	W, 21-0 Athens*
11/2	8	6	vs. Florida	W, 24-17 Jacksonville, FL
11/9	6	-	Missouri	W, 27-0 Athens*
11/16	5	12	@ Auburn	W, 21-14 Auburn, AL
11/23	4	24	Texas A&M	W, 19-13Athens
11/30	4	-	@ Ga. Tech	W, 52-7 Atlanta

vs. LSU L, 37-10 Atlanta
STATE SUGAR BOWL
vs. Baylor W, 26-14. New Orleans, LA*

J. Salyer, Z. White				
Date	UGRk	OppRk	Opp.	Result City
9/26	4	-	@ Arkansas	W, 37-10 Fayetteville, AR
10/3	4	7	Auburn	W, 27-6 Athens*
10/10	3	14	Tennessee	W, 44-21 Athens
10/17	3	2	@ Alabama	L, 41-24 Tuscaloosa, AL
10/31	5	-	@ Kentucky	W, 14-3 Lexington, KY
11/7	5	8	vs. Florida	L, 44-28 Jacksonville, FL
11/21	13	-	Miss. State	W, 31-24 Athens*
11/28	13	-	@ S. Carolina	W, 45-16Columbia, SC
12/12	12	25	@ Missouri	W, 49-14 Columbia, MO
12/19	10	-	Vanderbilt	CanceledAthens
		CH	CK-FIL-A PEA	ACH BOWL
1/1	10	8	vs. Cincinnati	W, 24-21Atlanta

vs. Cincinnati W. 24-21.....Atlanta 8

2021 (14-1, 8-0 SEC); Final Rank: 1/1 **CFP NATIONAL CHAMPIONS**

Captains: J. Davis, N. Dean, J. Salyer, Z. White				
Date	ŪGRk	OppRk	Opp.	Result City
9/4	5	3	vs. Clemson	W, 10-3 Charlotte, NC*
9/11	2	-	UAB	W, 56-7 Athens
9/18	2	-	S. Carolina	W, 40-13 Athens*
9/25	2	-	@ Vanderbilt	W, 62-0 Nashville, TN
10/2	2	8	Arkansas	W, 37-0 Athens
10/9	2	18	@ Auburn	W, 34-10 Auburn, AL
10/16	1	11	Kentucky	W, 30-13 Athens
10/30	1	-	vs. Florida	W, 34-7Jacksonville, FL
11/6	1	-	Missouri	W, 43-6 Athens
11/13	1	-	@ Tennessee	W, 41-17 Knoxville, TN
11/20	1	-	Char. Sou.	W, 56-7 Athens
11/27	1	-	@ Ga. Tech	W, 45-0 Atlanta
		SEC	CHAMPION	SHIP GAME
12/4	1	4	vs. Alabama	L, 41-24Atlanta
(CAPITA	L ONE O	RANGE BOW	L GAME (CFP Semifinal)
12/31	3	2	vs. Michigan	W, 34-11 Miami, FL*
		CFF	P CHAMPION	SHIP GAME
1/10	3	1	vs. Alabama	W, 33-18 Indianapolis, IN*

2022 (15-0, 8-0 SEC): Final Rank: 1/1 CFP NATIONAL CHAMPIONS, SEC CHAMPIONS

Captains: S. Bennett, Sedrick Van Pran (Off.), Christopher Smith, Nolan Smith (Def.) UCPk OnnPk Onn Docult

Date	UGRk	OppRk	Opp.	ResultCity
9/3	3	11	vs. ^~Oregon	W, 49-3 Atlanta*
9/10	2	-	Samford	W, 33-0 Athens
9/17	1	-	@ S. Carolina	W, 48-7Columbia, SC
9/24	1	-	Kent State	W, 39-22Athens
10/1	1	-	@ Missouri	W, 26-22Columbia, MO*
10/8	2	-	Auburn	W, 42-10Athens
10/15	1	-	Vanderbilt	W, 55-0 Athens
10/29	1	-	vs. Florida	W, 42-20Jacksonville, FL
11/5	3	1	Tennessee	W, 27-13 Athens
11/12	1	-	@ Miss. State	W, 45-19Starkville, MS*
11/19	1	-	@ Kentucky	W, 16-6 Lexington, KY
11/26	1	-	Ga. Tech	W, 37-14Athens
		SEC	CHAMPIONS	SHIP GAME
12/3	1	14	vs. LSU	W, 50-30 Atlanta
	CHICK	-FIL-A P	EACH BOWL	GAME (CFP Semifinal)
12/31	1	4	vs. Ohio State	W, 42-41 Atlanta*
		CFF	CHAMPIONS	SHIP GAME
1/9/23	1	3	vs. TCU	W, 65-7Inglewood, CA*

2023 (13-1, 8-0 SEC); Final Rank: 4/3 SEC EASTERN CHAMPIONS Captains: C. Beck, J. Bullard, K. Lassiter,

M. Rosemy-Jacksaint, S. Van Pran

Date	UGRk	OppRk	Opp.	ResultCity
9/2	1	-	UT Martin	W, 48-7 Athens*
9/9	1	-	Ball State	W, 45-3 Athens
9/16	1	-	S. Carolina	W, 24-14Athens
9/23	1	-	UAB	W, 49-21 Athens
9/30	1	-	@ Auburn	W, 27-20 Auburn, AL
10/7	1	20	Kentucky	W, 51-13Athens
10/14	1	-	@ Vanderbilt	W, 37-20Nashville, TN
10/28	1	-	vs. Florida	W, 43-20 Jacksonville, FL
11/4	2	12	Missouri	W, 30-21Athens
11/11	2	9	Ole Miss	W, 52-17Athens
11/18	1	18	@ Tennessee	W, 38-10Knoxville, TN

11/25	1		@ Ga. Tech CHAMPIONS	W, 31-23 Atlanta HIP GAME
12/2	1	8	vs. Alabama	L, 27-24 Atlanta
CAPITAL ONE ORANGE BOWL				
12/30	6	5	vs. Fla. State	W, 63-3Miami Gardens, FL

2024 (7-1, 5-1 SEC); Current Rank: 2/2

Captains: (TBA, announced after the season)				
Date	ÛGR k	OppRk	Opp.	Result/Time City
8/31	1	14	vs. ~Clemson	W, 34-3 Atlanta
9/7	1	-	Tenn. Tech	W, 48-3 Athens
9/14	1	-	@ Kentucky	W, 13-12Lexington, KY*
9/28	2	4	@ Alabama	L, 41-34 Tuscaloosa, AL*
10/5	5	-	Auburn	W, 31-13Athens
10/12	5	-	Miss. State	W, 41-31 Athens
10/19	5	1	@ Texas	W, 30-15 Austin, TX*
11/2	2	-	vs. Florida	W, 34-20Jacksonville, FL
11/9	2	16	@ Ole Miss	3:30 pmOxford, MS
11/16			Tennessee	TBAAthens
11/23			UMASS	12:45 pmAthens
11/29			Ga. Tech	7:30 pmAthens*

*Night Game; NOTE: AP rankings until CFP rankings began in Nov. 2024 CFP rankings begin Nov. 5 ~Mercedes-Benz Stadium

Most Wins By Current Senior Classes

Class

		r	
		(Since 20)21)
Rk	School	Rec.	
1.	GEORGIA	49-3	
2.	Michigan	45-7	
3.	Alabama	42-8	
	Most Wir	ıs By A	Senior
Rk	School	Rec.	Years
T1.	Clemson	55-4	2016-
T1.	Clemson	55-4	2015-

T1.	Clemson	55-4	2016-19
T1.	Clemson	55-4	2015-18
T1.	Alabama	55-4	2015-18
T10.	*GEORGIA	50-4	2020-23
*scho	ol record		

Longest Active Bowl Streaks

Rk	School	Start	2023 Bowl	Streak
1.	GEORGIA	1997	Orange	27
2.	Oklahoma	1999	Alaamo	25
3.	Wisconsin	2002	ReliaQuest	22

Most Bowl Game Appearances

Rk	School	Bowls
1.	Alabama	77
1.	GEORGIA	62
3.	Texas	59

Georgiadogs.com & Collegepressbox

Along with the official Georgia Bulldog website, georgiadogs.com, information on other Division 1 football teams can be found on collegepressbox.com. Media can download game notes, quotes, statistics, media guide, headshots, logos and more for all FBS schools, conferences, postseason games, awards and the College Football Playoff. For access, register for an account at: collegepressbox.com/register.

THE LAST TIME IN A GAME GEORGIA HAD...

CONTRACT STATES AND IN CONC

30 or more first downs – #5 Florida State in Miami 2024 (36) 25-29 first downs - vs. Florida in Jax. 2024 (26) 11-15 first downs - at #1 Texas 2024 (14) 10 or fewer first downs - #4 Florida in Jax. 2016 (8) 500 or more yards rushing - South Carolina 1974 (502) 400-499 or more yards rushing - UMass 2018 (426) 300-399 yards rushing – #5 Florida State in Miami (372) 51-100 yards rushing - at #4 Alabama 2024 (80) **50 or fewer yards rushing** – #8 Cincinnati in ATL 2021 (45) **Two 100-yard rushers** – at #25 Missouri 2020 – White (126) & Edwards (103) 400 or more yards passing - Miss. State (459) <u>300-399 yards passing - vs. Florida in Jax. 2024 (309)</u> 51-100 yards passing - at Tennessee 2017 (84) 50 or fewer yards passing – Kentucky 2019 (35) Zero yards passing - at Auburn 1976 Two 100-yard passers - at Vanderbilt 2021 - Bennett (151) & Daniels (129) Two 100-yard receivers - at #4 Alabama 2024 - Smith (132) & Bell (100) 100-yard rusher & receiver - Florida in Jax. 2022 - Edwards (104) & Bowers (154) 600 or more yards total offense - Miss. State 2024 (605) <u>500-599 yards total offense – at #4 Alabama 2024 (519)</u> **150 or fewer yards total offense –** at #16 Clemson 1990 (131) **100 or more plays total offense –** at Kentucky 1967 (105) 70 points - Northeast Louisiana 1994 (70) **60-69 points –** #5 Florida State in Miami 2024 (63) Zero points in the first half - Kentucky 2019 (0-0); Won 21-0 Zero points - #20 Alabama 1995 (31-0) Five or more rushing TDs – #5 Florida State in Miami 2024 (5) Five or more passing TDs - Tenn. Tech 2024 (5) Failed to score a TD - #11 Florida in Jax. 2015 Both Returned a punt & a kickoff for TDs - at Kentucky 2014 Recorded a safety - Florida in Jax. 2023 (Joenel Aguero) Five or more sacks - at #1 Texas 2024 (7) Both Blocked a punt & a field goal - Texas A&M in Shreveport, La. 2009 Both Recovered & Returned Fumbles for TDs - Florida in Jax. 2017 Zero punts – at Vanderbilt 2023 Zero penalties – at Georgia Tech 2021 Zero penalties & Zero turnovers - Northeast Louisiana 1997

IN A GAME A GEORGIA PLAYER...

Rushed 45 or more times - Herschel Walker vs. Florida in Jax. 1981 (47) Rushed 30-44 times - Nick Chubb vs. #22 North Carolina in ATL 2016 (32) Rushed for over 250 yards - Nick Chubb vs. #21 Louisville in Charlotte 2014 (266) Rushed for 200-249 yards - Nick Chubb vs. #22 North Carolina in ATL 2016 (222) Rushed for 150-199 yards - Kendall Milton at Georgia Tech 2023 (156) Had a run of 80 yards or more – D'Andre Swift at #9 Kentucky 2018 (83) Had a run of 50-79 yards - Anthony Evans III vs. Miss. State 2024 (52) Attempted 60 or more passes - Cory Phillips vs. #18 Georgia Tech 2000 (62) Attempted 50-59 passes - Carson Beck at #4 Alabama 2024 (50) Attempted 40-49 passes - Carson Beck vs. Florida in Jax. 2024 (40) Completed 30 or more passes - Carson Beck vs. Miss. State 2024 (36) Completed 25-29 passes - Carson Beck vs. Florida in Jax. 2024 (25) Passed for 400 yards or more -Carson Beck vs. Miss. State 2024 (459) Passed for 350-399 yards - Carson Beck vs. #20 Kentucky 2023 (389) Caught 10 or more passes - Brock Bowers vs. #3 Alabama in ATL (SEC) 2021 (10) Caught for 200 or more yards - Tavarres King vs. #12 Mich. St. in Tampa 2012 (205) Caught for 150-199 yards - Brock Bowers at Auburn 2023 (157) Caught for 100-149 yards - Arian Smith vs. Miss. State 2024 (134) Had 400 yards total offense - Carson Beck vs. Miss. State 2024 (467) Scored four or more TDs - Stetson Bennett vs. #3 TCU in CFP NCG 2023 (4) Scored three TDs - Trevor Etienne at #1 Texas 2024 Rushed for four or more TDs – Washaun Ealey at Kentucky 2010 (5) Rushed for three TDs - Trevor Etienne at #1 Texas 2024 Passed for five or more TDs - Carson Beck vs. Tenn. Tech 2024 (5) Passed for four TDs – Carson Beck vs. #20 Kentucky 2023 Caught three TD passes – Mohamed Massaquoi vs. #18 Georgia Tech 2008 Caught two TD passes - Marcus Rosemy-Jacksaint at #21 Tennessee 2023 Rushed for and received a TD - Dillon Bell at #4 Alabama 2024 Passed for and received a TD – Dillon Bell at #21 Tennessee 2023 Kicked four or more FGs - Jack Podlesny at Missouri 2022 (4) Blocked a PAT – Jalen Carter vs. #11 Kentucky 2021 Blocked a FG - Dan Jackson vs. Auburn 2024 Blocked a FG & a PAT in a game – Ray Drew vs. #15 Georgia Tech 2014 Blocked a punt - Joenel Aguero vs. Florida in Jax. 2023 (Safety) Returned a punt for a TD - Mekhi Mews vs. Ball State 2023 (69) Returned a blocked FG for a TD - Christopher Smith vs. #11 LSU in ATL(SEC) 2022 (96) Returned a blocked punt for a TD – Eric Stokes Jr. at Missouri 2018 (8) Returned a kickoff for a TD - Terry Godwin at South Carolina 2016 (43) Returned a kickoff and a punt for a TD – Isaiah McKenzie at Kentucky 2014 (90,59) Returned an interception for a TD - Kyron Jones vs. UT-Martin 2023 (26) Recovered a fumble for a TD – Tyson Campbell at Georgia Tech 2019 (0) Returned a fumble for a TD – Monty Rice vs. #14 Tennessee 2020 (20) Returned a blocked PAT for two points - Tim Wansley vs. Vanderbilt 2000 (86) Attempted a two-point conv. - C. Beck to Lawson Luckie at #4 Alabama 2024 (1-for-2) and Carson Beck rush (unsuccessful) vs. Alabama 2024

Attempted an onside kick - Rodrigo Blankenship vs. #24 Texas A&M 2019 (failed) Attempted a fake punt – Justin Fields vs. #1 Alabama in ATL(SEC) 2018 (2-yd.rush, failed) Attempted a fake FG - Jake Camarda vs. Baylor in New Orleans 2020 (rush, successful) Scored 10-14 points kicking - Peyton Woodring vs. Florida in Jax. 2024 (10) Scored 15 or more points kicking - Peyton Woodring vs. #20 Kentucky 2023 (15) Kicked a 60-yard FG – Kevin Butler vs. #2 Clemson 1984 (60) Kicked a 50-yard FG – Peyton Woodring vs. Florida in Jax. 2024 (53) Missed or had a PAT kick blocked - Jack Podlesny vs. #3 TCU in CFP NCG 2023 (miss) Threw five interceptions – Quincy Carter at South Carolina 2000 (5) Intercepted two passes - Javon Bullard vs. #3 TCU in CFP NCG 2023 Intercepted three passes - Tra Battle at #5 Auburn 2006 Recovered two fumbles – Roquan Smith vs. #10 Auburn in Atlanta (SEC) 2017 Had three or more sacks - Jalon Walker @ #1 Texas 2024 (3) Had four or more TFLs – Jordan Jenkins vs. Vanderbilt 2015 (5.5) Had a 70-yard punt – Brett Thorson vs. Tennessee 2022 (75) Had a 60-69 yard punt - Brett Thorson vs. Alabama in Atlanta (SEC) 2023 (60)

IN A GAME AN OPPOSING TEAM HAD...

30 or more first downs - Florida in Jax. 2020 (39) 25-29 first downs - Alabama in Atlanta (SEC) 2021 (25) 10 or fewer first downs – Tenn. Tech 2024 (9) **400 or more yards rushing –** Florida in Jax. 2014 (418) **300-399 yards rushing –** #15 Georgia Tech 2014 (399) 250-299 yards rushing – at #13 LSU 2018 (275) 11-50 yards rushing - at #1 Texas 2024 (29) 10 or fewer yards rushing – #3 Clemson in Charlotte 2021 (2) Negative yards rushing – Tennessee 2020 (-1) Two 100-vard rushers – Florida in Jax. 2014 – Taylor (197) & Jones (192) 500 or more yards passing – #11 LSU in Atlanta (SEC) 2022 (502) **400-499 yards passing –** #3 Alabama in Atlanta (SEC) 2021 (421) 350-399 yards passing - at #4 Alabama 2024 (374) 50 or fewer yards passing - Tenn. Tech 2024 (18) Zero yards passing - Cal State Fullerton 1992 Four or more TD rushes - at Missouri 2018 (4) Four or more TD passes – Florida in Jax. 2020 (4) Two 100-yard passers - LSU in ATL (SEC) 2022 - Daniels (208) & Nussmeier (294) Two 100-yard receivers - #4 OhioSt. in ATL (CFP) '22 - Egbuka(112) & Harrison, Jr.(106) 600 or more yards of total offense - at Kentucky 2000 (620) 500-599 yards of total offense - at #4 Alabama 2024 (547) 50 or more points – at #13 Tennessee 2006 (51) 40-49 points - at #4 Alabama 2024 (41) Zero points – Vanderbilt 2022 (55-0) More than 10 fumbles – Cal State Fullerton 1992 (13, lost 5) Recorded a safety - at #4 Alabama 2024 (Intentional Grounding) Five or more sacks - vs. #1 Alabama in Indianapolis 2021-22 CFP (5) Blocked a punt – at #25 Missouri 2020 (Jake Camarda, punter) Blocked a FG - at Kentucky 2020 (Jack Podlesny, kicker)

IN A GAME AN OPPOSING PLAYER...

Rushed 40 or more times - Carnell Williams of Auburn 2001 (41) Rushed 35-39 times - Marcus Lattimore of South Carolina 2010 (37) Rushed 30-34 times – Najee Harris of Alabama 2020 (31) Rushed for 200 or more yards - Rodney Anderson of Oklahoma 2018 (201) Rushed for 150-199 yards - Najee Harris, at #2 Alabama 2020 (152) Had a run of 80 yards or more - Justin Vincent, #3 LSU in Atlanta 2003 SECCG (87) Had a run of 50-79 yards - Jaylen Wright, at #21 Tennessee 2023 (75) Attempted 60 or more passes - Drew Brees, #19 Purdue in Tampa 1999 (60) Attempted 50-59 passes – Jacob Zeno, UAB 2023 (51) Attempted 45-49 passes – Ian Book, #7 Notre Dame 2019 (47) Completed 40 or more passes – Will Rogers, Mississippi State 2020 (41) Completed 35-39 passes - Bryce Young, #1 Alabama in Indianapolis/2021-22 CFP (35) Passed for 500 or more yards - Jared Lorenzen, at Kentucky 2000 (528) Passed for 400-499 yards - Bryce Young, #3 Alabama in Atlanta 2021 (421) Passed for 350-399 yards - Jalen Milroe, at #4 Alabama 2024 (374) Caught 15 or more passes – Andy Isabella, UMass 2018 (15) Caught 10-14 passes – Eugene Wilson III, at #21 Tennessee 2023 (11) Caught for 200 or more yards - Cedric Tillman, at Tennessee 2021 (200) Caught for 100-199 yards - Ryan Williams, at #4 Alabama 2024 (177) Scored four TDs - James Whalen, Kentucky 1999 (4) Rushed for and received a TD - Rex Burkhead, #23 Nebraska in Orlando, Fla. 2013 Rushed for three or more TDs – Anthony Jennings, UL Lafayette 2016 (3) Returned a punt for a TD – Zavion Thomas, at Mississippi State 2022 (63) Returned a blocked punt for a TD – Minkah Fitzpatrick, #13 Alabama 2015 (1) Recovered a muffed punt for a TD - Nick Washington, #11 Florida in Jacksonville 2015 Returned a kickoff for a TD – Juanyeh Thomas, Georgia Tech 2018 (100) Returned an interception for a TD - Jordan Battle, #3 Alabama in Atlanta (SEC) 2021 (42) **Recovered a fumble for a TD –** Kivon Bennett, #14 Tennessee 2020 (0) Returned a fumble for a TD – Garris Schwarting, Charleston Southern 2021 (65) Attempted a fake punt - Fraser Masin, #10 Ole Miss 2023 (rush attempt, successful) Attempted a fake FG - Michael McNeely, vs. Florida 2014 (21 yard rush, successful) Attempted an onside kick - Jude Kelley, Georgia Tech 2022 (failed) Attempted a two-point conversion - J. Milroe to G. Bernard, at #4 Alabama 2024 (successful) Scored 10 or more points kicking - Alex Raynor, at Kentucky 2024 (12) Kicked a 50-yard FG - Alex Raynor, at Kentucky 2024 (51 & school rec. 55) Intercepted two passes - Jahdae Barron, at #1 Texas 2024 (2)

university of georgia* home of the **bulldogs*** athens, ga 30602

2024 Georgia Numerical Roster

							2024 Georgia N	ur	nerical	K	OS	te	r		
<u>No.</u>		Pos.	Cl.	Ht.	Wt.	Exp.	Hometown (Previous School)	<u>No.</u>	Name					Exp.	Hometown (Previous School)
0	Troy Bowles	ILB	So.	6-0	220	1VL	Tampa, Fla. (Jesuit HS)		Patrick Hester						Johns Creek, Ga. (Army/Northview HS)
0							San Diego, Calif. (Lincoln HS)	45	Jacob Hardie						Olney, Md. (Our Lady of Good Counsel)
1	Trevor Etienne						Jennings, La. (Florida/Jennings HS)	46	Danny Curran						Marietta, Ga. (Lassiter HS)
1							New Haven, Conn. (IMG Academy)	46	Luke Raab						Brentwood, Tenn. (Brentwood Academy)
2							Dallas, Ga. (Paulding County HS)	47 47							Watkinsville, Ga. (Nebraska/Oconee County HS)
2 3	Nitro Tuggle CJ Allen						Goshen, Ind. (Northwood HS) Barnesville, Ga. (Lamar County HS)	47	Will Taylor Cooper Johnson						Milton, Ga. (Cambridge HS) Cumming, Ga. (West Forsyth HS)
3	Nate Frazier						Compton, Calif. (Mater Dei)	49	Luke Collins						Birmingham, Ala. (Birmingham Prep)
4	KJ Bolden						Buford, Ga. (Buford HS)	51	Will Snellings						Fayetteville, Ga. (Whitewater HS)
4	Oscar Delp						Cumming, Ga. (West Forsyth HS)	51	Malachi Toliver						Cartersville, Ga. (Cartersville HS)
5	Anthony Evans III	WR	So.	5-11	170	1VL	Converse, Texas (Judson HS)	52	Christen Miller	DL	RSo	6-4	305	2VL	Ellenwood, Ga. (Cedar Grove HS)
5	Raylen Wilson	ILB	So.	6-1	235	1 VL	Tallahassee, Fla. (Lincoln HS)	52	Michael Uini	OL	Fr.	6-7	325	HS	Kempner, Texas (Copperas Cove HS)
6	Daylen Everette	DB	Jr.	6-1	190	2VL	Norfolk, Va. (IMG Academy)	53	Dylan Fairchild						Cumming, Ga. (West Forsyth HS)
6	Dominic Lovett							55	Jamaal Jarrett						Greensboro, N.C. (Grimsley HS)
7	Daniel Harris						Miami, Fla. (Gulliver Prep HS)	55	Jared Wilson						Winston-Salem, N.C. (West Forsyth HS)
7	Lawson Luckie						Norcross, Ga. (Norcross HS)	56	Micah Morris						Kingsland, Ga. (Camden County HS)
8 8	Joenel Aguero Colbie Young						Lynn, Mass. (St. John's Prep) Binghamton, N.Y. (Miami/Binghamton HS)	56 57	Nasir Johnson Monroe Freeling						Dublin, Ga. (Dublin HS)
9	Justyn Rhett						Las Vegas, Nev. (Bishop Gorman HS)	58	Marques Easley						Isle of Palms, S.C. (Oceanside Collegiate Academy) Peoria, III. (Kankakee HS)
10	Jaden Rashada						Pittsburg, Calif. (Arizona State/Pittsburg HS)	59	Bo Hughley						Fairburn, Ga. (Langston Hughes HS)
10		-					Nokomis, Fla. (Venice HS)	60	Beau Gardner						San Francisco, Calif. (UCLA/St. Ignatius College Prep)
11	Arian Smith						Bradley, Fla. (Lakeland HS)	60	Henry Peagler			. 6-3			Blackshear, Ga. (Pierce County HS)
11	Jalon Walker	ILB	Jr.	6-2	245	2VL	Salisbury, N.C. (Salisbury HS)	61	Nic Reeves	OL	Fr.	6-4	295	HS	Warner Robins, Ga. (Warner Robins HS)
12	Julian Humphrey	DB	RSo.	6-1	195	2VL	Webster, Texas (Clear Lake HS)	64	Jahzare Jackson			6-10			San Diego, Calif. (Overtime Elite)
12	Ryan Puglisi	QB	Fr.	6-3	210	HS	Paxton, Mass. (Avon Old Farms HS)	66	Jonathan Washburn						Ringgold, Ga. (Heritage HS)
13							Las Vegas, Nev. (USC/Desert Pines HS)	67	Clinton Barlow						Charlotte, N.C. (Charlotte Catholic)
13	Mykel Williams						Columbus, Ga. (Hardaway HS)	69	Tate Ratledge						Rome, Ga. (Darlington School)
14	Gunner Stockton						Tiger, Ga. (Rabun County HS)	70	Daniel Calhoun						Marietta, Ga. (Walton HS)
15	Carson Beck						Jacksonville, Fla. (Mandarin HS)	71 72							Los Angeles, Calif. (St. John Bosco HS) Brunswick Ga (Brunswick HS)
15 16	Demello Jones Maurice Hayes						Swainsboro, Ga. (Swainsboro HS) Perry, Ga. (Perry HS)	73	Xavier Truss						Brunswick, Ga. (Brunswick HS) West Warwick, R.I. (Bishop Hendricken HS)
16	-						Nashville, Tenn. (Vanderbilt/Christ Presbyterian Academy)		Drew Bobo						Auburn, Ala. (Auburn HS)
17	Colter Ginn						Perry, Ga. (Perry HS)	75	Tate Nelms						Woodstock, Ga. (Etowah HS)
17	Dan Jackson						Gainesville, Ga. (North Hall HS)	76	Marcus Harrison						Buffalo, N.Y. (St. Francis HS)
18	Chris Cole	ILB	Fr.	6-3	235	HS	Salem, Va. (Salem HS)	78	Nazir Stackhouse	DL	Sr.	6-3	320	4VL	Stone Mountain, Ga. (Columbia HS)
18	Sacovie White	WR	Fr.	5-9	180	HS	Cartersville, Ga. (Cass HS)	79	Nyier Daniels	OL	Fr.	6-8	345	HS	Newark, N.J. (Bergen Catholic HS)
19	Justin Williams	ILB	Fr.	6-2	220	HS	Conroe, Texas (Oak Ridge HS)	80	Brandon Moody						Monroe, Ga. (Berry College/Monroe Area HS)
20							Mableton, Ga. (Pebblebrook HS)	81	Jeremy Bell						Homerville, Ga. (Clinch County HS)
20	JaCorey Thomas						Orlando, Fla. (Boone HS)	82	Colton Heinrich						Coral Springs, Fla. (Cardinal Gibbons HS)
22	Jake Pope						Cumming, Ga. (Alabama/Buford HS)	83 84	Cole Speer Ben Yurosek						Calhoun, Ga. (Calhoun HS)
22 23	Ondre Evans						Canton, Miss. (Germantown HS) Franklin, Tenn. (Christ Presbyterian Academy)	86	Dillon Bell						Bakersfield, Calif. (Stanford/Bakersfield Christian) Houston, Texas (The Kinkaid School)
23	Jaden Reddell						Raymore, Mo. (Raymore-Peculiar HS)	87	Jordan White						Carrollton, Ga. (Carrollton HS)
24	Malaki Starks						Jefferson, Ga. (Jefferson HS)	89	Henry Delp	TE					Cumming, Ga. (West Forsyth HS)
25	Collin Gill						Fort Washington, Md. (Oregon/St. John's College HS)	90	Drew Miller	Р					Mediapolis, Iowa (Mediapolis HS)
26	Collin Drake	QB	Jr.	6-1	195	SQ	Ennis, Texas (Ennis HS)	91	Justin Greene	DE	Fr.	6-4	275	HS	Dacula, Ga. (Mountain View HS)
26	Sam M'Pemba	OLB	So.	6-3	250	1VL	Olivette, Mo. (IMG Academy)	91	Peyton Woodring						Lafayette, La. (Ascension Episcopal HS)
27	Sam Bush	QB	RFr.	5-11	185	SQ	Athens, Ga. (Athens Academy)		Liam Badger						Cumming, Ga. (Kennesaw State/West Forsyth HS)
27	Chris Peal						Charlotte, N.C. (Providence Day School)	92	Jordan Thomas						Hackensack, N.J. (Don Bosco Prep HS)
28	Walter Blanchard						Columbus, Ga. (Brookstone School)	92 93	Brett Thorson	Р					Melbourne, Australia (ProKick Australia)
28	Kris Jones						Stafford, Va. (Fairfax HS)	93 94	Henry Bates						Gaffney, S.C. (Gaffney HS) Waycross, Ga. (Ware County HS)
29 29	Luke Bennett Gabe Harris, Jr.					-	Blackshear, Ga. (Pierce County HS) Thomasville, Ga. (IMG Academy)	94	Xzavier McLeod						Camden, S.C. (South Carolina/Camden HS)
30	Terrell Foster						Kennesaw, Ga. (IMG Academy)	95	Charlie Ham						Atlanta, Ga. (Duke/Westminster School)
30	Gannon Hearst						Johns Creek, Ga. (Limestone Univ/Greater Atlanta Christian School)	95	Nnamdi Ogboko	DL	Fr.	6-4	340	HS	Durham, N.C. (South Garner HS)
31	Kyron Jones						Charlotte, N.C. (Charlotte Christian HS)	97	Warren Brinson						Savannah, Ga. (IMG Academy)
31	Wade Penn						Atlanta, Ga. (Westminster HS)	98	Noah Jones	Р				-	Cairo, Ga. (Cairo HS)
32	Chaz Chambliss	OLB	Sr.	6-2	250	3VL	Carrollton, Ga. (Carrollton HS)	99	Joseph Jonah-Ajonye	DL	Fr.	6-4	275	HS	Shenandoah, Texas (Oak Ridge HS)
32	Cash Jones						Brock, Texas (Brock HS)					D			
33	-						Port St. Lucie, Fla. (The Benjamin School)								ations
33							Atlanta, Ga. (Mays HS)		enel AgueroJ						Roderick Robinson IIRod-er-rick
35	Jacob Fleming						Atlanta, Ga. (Westminster School)		seph Jonah-Ajonye J oy Bowles						Denton ShamburgerSham-burger am ShurtleffShirt-luff
35 37	Kavon Townsend Izayah Reeves						Conroe, Texas (El Camino College/Oak Ridge HS) Long Island, N.Y. (Charleston/Monacan HS)	Cł	haz Chambliss			Chan	n-bliss	s N	Jazir Stackhousenah-ZEER
37	Henry Waller						Evans, Ga. (Westminster Schools of Augusta)		evor Etienne aylen Everette						Aalaki StarksMAL-uh-KAI acorey ThomasJuh-corey
38	Brandon Mathis						Fayetteville, Ga. (West Georgia/Starrs Mill HS)	Te	errell Foster			tuh-	RÉLI	J N	/lichael UiniYUNE-ee
39	Parker Jones						Albany, Ga. (Deerfield-Windsor School)		olton Heinrich						alon WalkerJAY-lun
39	Miles Thornton						Tyrone, Ga. (Sandy Creek HS)		o Hughley /rion Ingram-Dawkin						Aykel Williamsmy-KELL Damon Wilson IIDay-muhn
41	David Lalaian	TE	RFr.	6-2	225	SQ	Monroe, Ga. (Monroe Area HS)	Ja	maal Jarrett			Jul	n-mal	1 R	Raylen Wilson Ray-lynn
41	-						Atlanta, Ga. (Westminster School)		yron Jones avid Lalaian						Ben Yurosek YOU-rah-sek
43	Marek Briley						Buford, Ga. (North Gwinnett HS)	Sr	nael Mondon Jr	Sı	mile	MON	-done	e	
43	Ali Hall						Jacksonville, Fla. (GMC/Westside HS)		am M'Pemba namdi Ogboko						
44	Jordan Hall	DL	50.	0-4	320	IVL	Jacksonville, Fla. (Westside HS)	Ry	yan Puglisi	p	ug-C	JLEE	CE-ee	e	
								Iza	ayah Reeves		E	EYE-z	ay-ul	1	

2024 Georgia Alphabetical Roster

🕒 Georgia Bulldogs

No.	Name	Pos.	Cl.	Ht.	Wt.	Exp.	Hometown (Previous School)	No.	Name	Pos.	Cl.	Ht.	Wt.	Exp.	Hometown (Previous School)
8	Joenel Aguero					-	Lynn, Mass. (St. John's Prep)	7	Lawson Luckie	TE	So.	6-4	240	1VL	Norcross, Ga. (Norcross HS)
3	CJ Allen						Barnesville, Ga. (Lamar County HS)	38	Brandon Mathis						Fayetteville, Ga. (West Georgia/Starrs Mill HS)
92	Liam Badger						Cumming, Ga. (Kennesaw State/West Forsyth HS)		Xzavier McLeod						Camden, S.C. (South Carolina/Camden HS)
67 94	Clinton Barlow Henry Bates						Charlotte, N.C. (Charlotte Catholic)	72 52	Jamal Meriweather Christen Miller						Brunswick, Ga. (Brunswick HS)
15	Carson Beck						Waycross, Ga. (Ware County HS) Jacksonville, Fla. (Mandarin HS)	90	Drew Miller	P					Ellenwood, Ga. (Cedar Grove HS) Mediapolis, Iowa (Mediapolis HS)
86	Dillon Bell						Houston, Texas (The Kinkaid School)	2							Dallas, Ga. (Paulding County HS)
81	Jeremy Bell						Homerville, Ga. (Clinch County HS)	80	Brandon Moody						Monroe, Ga. (Berry College/Monroe Area HS)
29	Luke Bennett						Blackshear, Ga. (Pierce County HS)	56	Micah Morris	OL	RJr.	6-4	330	2VL	Kingsland, Ga. (Camden County HS)
28	Walter Blanchard	WR	RFr.	6-1	195	SQ	Columbus, Ga. (Brookstone School)	26	Sam M'Pemba	OLB	So.	6-3	250	$1 \mathrm{VL}$	Olivette, Mo. (IMG Academy)
74	Drew Bobo						Auburn, Ala. (Auburn HS)	75	Tate Nelms		Fr.				Woodstock, Ga. (Etowah HS)
4	KJ Bolden				185		Buford, Ga. (Buford HS)	95	Nnamdi Ogboko		Fr.				Durham, N.C. (South Garner HS)
33 0	Chauncey Bowens Troy Bowles						Port St. Lucie, Fla. (The Benjamin School) Tampa, Fla. (Jesuit HS)	60 27	Henry Peagler Chris Peal		RFr. RFr.				Blackshear, Ga. (Pierce County HS) Charlotte, N.C. (Providence Day School)
43	Marek Briley						Buford, Ga. (North Gwinnett HS)	31	Wade Penn		Fr.			-	Atlanta, Ga. (Westminster HS)
97	Warren Brinson						Savannah, Ga. (IMG Academy)	20	Dwight Phillips Jr.		Fr.				Mableton, Ga. (Pebblebrook HS)
27	Sam Bush						Athens, Ga. (Athens Academy)	22	Jake Pope		RSo.	5-11	200		Cumming, Ga. (Alabama/Buford HS)
70	Daniel Calhoun	OL	Fr.	6-6	325	HS	Marietta, Ga. (Walton HS)	12	Ryan Puglisi	QB	Fr.	6-3	210	HS	Paxton, Mass. (Avon Old Farms HS)
32	Chaz Chambliss						Carrollton, Ga. (Carrollton HS)	46	Luke Raab	SN	Fr.				Brentwood, Tenn. (Brentwood Academy)
18	Chris Cole						Salem, Va. (Salem HS)	10	Jaden Rashada						Pittsburg, Calif. (Arizona State/Pittsburg HS)
49 46	Luke Collins						Birmingham, Ala. (Birmingham Prep) Marietta, Ga. (Lassiter HS)	69 23	Tate Ratledge Jaden Reddell	OL TE					Rome, Ga. (Darlington School) Raymore, Mo. (Raymore-Peculiar HS)
40 79	Danny Curran Nyier Daniels						Newark, N.J. (Bergen Catholic HS)	23 37	Izayah Reeves						Long Island, N.Y. (Charleston/Monacan HS)
89	Henry Delp						Cumming, Ga. (West Forsyth HS)	61	Nic Reeves						Warner Robins, Ga. (Warner Robins HS)
4	Oscar Delp						Cumming, Ga. (West Forsyth HS)	9	Justyn Rhett						Las Vegas, Nev. (Bishop Gorman HS)
26	Collin Drake	QB	Jr.	6-1	195	SQ	Ennis, Texas (Ennis HS)	22	Branson Robinson	RB	RSo.	5-10	220	$1 \mathrm{VL}$	Canton, Miss. (Germantown HS)
58	Marques Easley						Peoria, Ill. (Kankakee HS)	1	Ellis Robinson IV						New Haven, Conn. (IMG Academy)
1	Trevor Etienne						Jennings, La. (Florida/Jennings HS)	0							San Diego, Calif. (Lincoln HS)
5	Anthony Evans III						Converse, Texas (Judson HS)	41	-						Atlanta, Ga. (Westminster School)
23 6	Ondre Evans Daylen Everette						Franklin, Tenn. (Christ Presbyterian Academy) Norfolk, Va. (IMG Academy))47 11	Sam Shurtleff Arian Smith						Watkinsville, Ga. (Nebraska/Oconee County HS) Bradley, Fla. (Lakeland HS)
53	Dylan Fairchild						Cumming, Ga. (West Forsyth HS)	51	Will Snellings						Fayetteville, Ga. (Whitewater HS)
35	Jacob Fleming						Atlanta, Ga. (Westminster School)	83	Cole Speer						Calhoun, Ga. (Calhoun HS)
30	Terrell Foster	ILB	RSo.	. 6-1	220	1VL	Kennesaw, Ga. (IMG Academy)	78	Nazir Stackhouse	DL	Sr.	6-3	320	4VL	Stone Mountain, Ga. (Columbia HS)
3	Nate Frazier	RB	Fr.	5-10	205	HS	Compton, Calif. (Mater Dei)	24	Malaki Starks	DB	Jr.	6-1	205	2VL	Jefferson, Ga. (Jefferson HS)
57	Monroe Freeling						Isle of Palms, S.C. (Oceanside Collegiate Academy)	14	Gunner Stockton						Tiger, Ga. (Rabun County HS)
60 25	Beau Gardner						San Francisco, Calif. (UCLA/St. Ignatius College Prep)	47	Will Taylor						Milton, Ga. (Cambridge HS)
25 17	Collin Gill Colter Ginn						Fort Washington, Md. (Oregon/St. John's College HS) Perry, Ga. (Perry HS)	20 92	JaCorey Thomas Jordan Thomas						Orlando, Fla. (Boone HS) Hackensack, N.J. (Don Bosco Prep HS)
71	Earnest Greene III						Los Angeles, Calif. (St. John Bosco HS)	39	Miles Thornton						Tyrone, Ga. (Sandy Creek HS)
91	Justin Greene						Dacula, Ga. (Mountain View HS)	92	Brett Thorson	Р					Melbourne, Australia (ProKick Australia)
43	Ali Hall	DB	Jr.	6-1	201	SQ	Jacksonville, Fla. (GMC/Westside HS)	51	Malachi Toliver	OL	Fr.	6-5	320	HS	Cartersville, Ga. (Cartersville HS)
44	Jordan Hall						Jacksonville, Fla. (Westside HS)	35	Kavon Townsend	WR	Jr.	6-1	215	TR	Conroe, Texas (El Camino College/Oak Ridge HS)
95	Charlie Ham						Atlanta, Ga. (Duke/Westminster School)	73	Xavier Truss						West Warwick, R.I. (Bishop Hendricken HS)
45 7	Jacob Hardie						Olney, Md. (Our Lady of Good Counsel) Miami, Fla. (Gulliver Prep HS)	2	Nitro Tuggle						Goshen, Ind. (Northwood HS)
29	Daniel Harris Gabe Harris, Jr.						Thomasville, Ga. (IMG Academy)	52 11	Michael Uini Jalon Walker						Kempner, Texas (Copperas Cove HS) Salisbury, N.C. (Salisbury HS)
76	Marcus Harrison						Buffalo, N.Y. (St. Francis HS)		Henry Waller						Evans, Ga. (Westminster Schools of Augusta)
16	Maurice Hayes	CB	Fr.	6-0	180	HS	Perry, Ga. (Perry HS)	66	-						Ringgold, Ga. (Heritage HS)
30	Gannon Hearst	RB	RSc	0.6-0	200	TR	Johns Creek, Ga. (Limestone Univ/Greater Atlanta Christian School)	87	Jordan White					-	Carrollton, Ga. (Carrollton HS)
82	Colton Heinrich						Coral Springs, Fla. (Cardinal Gibbons HS)	18	Sacovie White	WR	Fr.	5-9	180	HS	Cartersville, Ga. (Cass HS)
44	Patrick Hester						Johns Creek, Ga. (Army/Northview HS)	19	Justin Williams	ILB	Fr.	6-2	220	HS	Conroe, Texas (Oak Ridge HS)
59 12	Bo Hughley Julian Humphrey						Fairburn, Ga. (Langston Hughes HS) Webster, Texas (Clear Lake HS)	13	Mykel Williams						Columbus, Ga. (Hardaway HS)
12	London Humphreys						Nashville, Tenn. (Vanderbilt/Christ Presbyterian Academy)	10							Nokomis, Fla. (Venice HS) Winston Solom, N.C. (West Forsyth HS)
93	Tyrion Ingram-Dawkins	DL	RJr.	6-5	280	3VL	Gaffney, S.C. (Gaffney HS)	5	Jared Wilson Raylen Wilson						Winston-Salem, N.C. (West Forsyth HS) Tallahassee, Fla. (Lincoln HS)
17	Dan Jackson						Gainesville, Ga. (North Hall HS)	5 91	Peyton Woodring						Lafayette, La. (Ascension Episcopal HS)
64	Jahzare Jackson						San Diego, Calif. (Overtime Elite)	84	Ben Yurosek						Bakersfield, Calif. (Stanford/Bakersfield Christian)
13							Las Vegas, Nev. (USC/Desert Pines HS)	8	Colbie Young						Binghamton, N.Y. (Miami/Binghamton HS)
55	Jamaal Jarrett						Greensboro, N.C. (Grimsley HS)		U						
48 56	Cooper Johnson Nasir Johnson					-	Cumming, Ga. (West Forsyth HS) Dublin, Ga. (Dublin HS)					Pr	onu	ncia	tions
33							Atlanta, Ga. (Mays HS)	Jo	enel AgueroJ	oe-ne	ll uh-	gwar	e-rol	n N	namdi OgbokoNamuh-dee Oboko
99							Shenandoah, Texas (Oak Ridge HS)	Jos	seph Jonah-Ajonye J	OAN	uh A.	ŎĦŊ	-yeah	n R	yan Puglisipug-GLEECE-ee
32	Cash Jones						Brock, Texas (Brock HS)		oy Bowles 1az Chambliss						ayah ReevesEYE-zay-uh oderick Robinson IIRod-er-rick
15	Demello Jones						Swainsboro, Ga. (Swainsboro HS)	Tr	evor Etienne			E-	tee-N	I D	enton ShamburgerSham-burger
28	Kris Jones						Stafford, Va. (Fairfax HS)		ylen Everette rrell Foster					i Sa	am ShurtleffShirt-luff azir Stackhousenah-ZEER
31	Kyron Jones						Charlotte, N.C. (Charlotte Christian HS)		olton Heinrich						Ialaki StarksMAL-uh-KAI
98 39	Noah Jones Parker Jones						Cairo, Ga. (Cairo HS) Albany, Ga. (Deerfield-Windsor School)		Hughley rion Ingram-Dawkin					e Ja	acorey ThomasJuh-corey
39 41	David Lalaian						Monroe, Ga. (Monroe Area HS)		maal Jarrett						lichael UiniYUNE-ee alon WalkerJAY-lun
6	Dominic Lovett						Belleville, III. (Missouri/East St. Louis HS)	Ky	ron Jones			ŀ	Kyrur	n M	Iykel Williamsmy-KELL
									wid Lalaian nael Mondon Jr						amon Wilson IIDay-muhn aylen WilsonRay-lynn
									m M'Pemba						en Yurosek YOU-rah-sek

university of georgia* home of the bulldogs* athens, ga 30602

2024 GEORGIA FOOTBALL STATS

F	RECO	DRD: 7-1 (HOME	: 3-0; R	DAD:	2-1; N	EUTRA	AL: 2-0) • SE	С: 5-1 (номе: 2	2-0; ROAD: 2-1;	NEUTRAL: 1-0)
Date	Rank	Opponent	TV	W-L	Score	Attend.	Top Rusher	Top Passer	Top Receiver	Top Tackler
8/31	1/1	& vs. 14/14 Clemson	ABC	W	34-3	78,827	Frazier (11-83)	Beck (23-33-278)	Smith (5-56)	Walker (6)
9/7	1/1	Tennessee Tech	SECN+	W	48-3	93,033	Etienne (5-78)	Beck (18-25-242)	Smith (4-73)	Allen (5)
9/14	1/1	* at Kentucky	ABC	W	13-12	61,663	Etienne (19-79)	Beck (15-24-160)	Lovett (6-89)	Everette (8)
9/28	2/1	* at 4/4 Alabama	ABC	L	34-41	100,077	Etienne (12-55)	Beck (27-50-439)	Smith (6-132)	D. Jackson (10)
10/5	5/5	* Auburn	ABC	W	31-13	93,033	Etienne (16-88)	Beck (23-29-240)	Etienne (6-36)	D. Jackson (7)
10/12	5/4	* Mississippi State	SECN	W	41-31	93,033	Evans (1-52)	Beck (36-48-459)	Etienne (6-35)	Starks (7)
10/19	5/4	* at 1/1 Texas	ABC	W	30-15	105,215	Etienne (19-87)	Beck (23-41-175)	Smith (6-32)	Everette/Walker (7)
11/2	2/2	* vs. Florida	ABC	W	34-20	76,307	Frazier (19-82)	Beck (25-40-309)	Lovett (7-52)	Allen (8)
11/9	2/2	* at 16/12 Ole Miss	ABC		3:30					
11/16		* Tennessee			TBD					
11/23		Massachusetts	SECN		12:45					
11/29		Ga. Tech	ABC		7:30					
		If two rankings liste	A AD/INA TO	day: If t	hree CED	ADUISA TO	day A vs Clemson /	flac Kickoff Came at Merce	des Benz Stadium in Atlan	ta

If two rankings listed AP/USA Today; If three, CFP/AP/USA Today 👌 vs. Clemson Aflac Kickoff Game at Mercedes Benz Stadium in Atlanta * - SEC Games 👌 vs. Florida at EverBank Stadium in Jacksonville, Fla.

TEAM STATISTICS GA	OPP
Scoring	138
Points per game	17.3
Points Off Turnovers	34
First Downs	133 47
Rushing	47 65
Penalty	21
Rushing Yardage	865
Yards gained rushing	1124
Yards lost rushing	259
Rushing attempts	262
Average per rush4.5	3.3
Average per game	108.1
TDs Rushing	6
Passing Yardage	1497
Comp-Att-Int	137-241-5 6.2
Average per pass	10.9
Average per catch	187.1
TDs Passing	8
Total offense	2362
Total plays	503
Average per play6.4	4.7
Average per game	295.3
Kick returns: #-Yards7-109	15-262
Kick return average15.6	17.5
Punt returns: #-Yards17-139	410
Punt return average8.2	-2.5
Int returns: #-Yards5-8	11-129
Int return average1.6	11.7
Fumbles-Lost	11-6
Penalties-Yards55-555	48-352
Average per game	44.0
Punts-Yards27-1273	45-1942
Average per punt	43.2
Net punt average	37.8
Kickoffs-Yards	33-2027
Average per kick	61.4 39.0
Net kičk average	
Time of possession / game	29:18
3rd-down conversion	30/106 (28%)
4rd-down conversion 11/13 (85%)	9/19 (47%)
Sacks by-Yards20-167	10-67
Misc Yards0	0
Touchdowns scored32	14
Field goals - attempts14-15	12-13
On-Side kicks0-0	0-1
Red-zone scores	(16-19) 84%
Red-zone touchdowns	(9-19) 47%
PAT-attempts	(12-12) 100%
2-point conversion-attempts	(2-2) 100%
Attendance	266955
Games / Avg per game	3/88985
Neutral site games	2/77567
· · · · · · · · · · · · · · · · · · ·	
SCORING 15T 2ND 3RD 4TH	OT TOTAL

1ST	2ND	3RD	4тн	ОТ	TOTAL
41	69	74	81	0	265
30	32	45	31	0	138
ON 1	IST 2	2ND	3RD	4тн	TOTAL
	7:30	8:05	7:06	7:40	30:42
	7:30	6:55	7:54	7:20	39:18
	41 30 ON 1	41 69 30 32	41 69 74 30 32 45 ON 1st 2ND 7:30 8:05	41 69 74 81 30 32 45 31 ON 1ST 2ND 3RD 7:30 8:05 7:06	41 69 74 81 0 30 32 45 31 0 ON 1st 2ND 3RD 4TH 7:30 8:05 7:06 7:40

RUSHING	GP-GS	ATT	GAIN	LOSS	NET	AVG	TD	LONG	AVG/G
Trevor Etienne	7-7	89	465	12	453	5.1	7	45 TTU	64.7
Nate Frazier	7-0	60	295	9	286	4.8	2	40 CU	40.9
Dillon Bell	8-8	6	92	0	92	15.3	1	33 UF	11.5
Branson Robinson	6-1	25	76	3	73	2.9	3	13 TTU	12.2
Carson Beck		30	126	67	59	2.0	0	13 CU	7.4
Anthony Evans III	7-0	1	52	0	52	52.0	0	52 MSU	7.4
Chauncey Bowens	2-0	6	22	2	20	3.3	0	8 TTU	10.0
Cash Jones		4	20	2	18	4.5	1	15 CU	2.3
Arian Smith		2	11	0	11	5.5	0	7 CU	1.4
Dwight Phillips Jr	2-0	1	4	0	4	4.0	1	4 UF	2.0
Gunner Stockton	2-0	3	9	7	2	0.7	0	8 TTU	1.0
Team	8-0	9	0	12	-12	-1.3	0	0	-1.5
Total Opponents		236 262	1172 1124	114 259	1058 865	4.5 3.3	15 6	52 MSU 38 AU	132.3 108.1
PASSING	GP-GS	EFFI	C CM	IP/ATT/INT	РСТ	YDS	TD	LONG	AVG/G

PASSING	CP'QS	EFFIC		PUI	TVS	"	LONG	D\DVA
Carson Beck	8-8	144.0	190-290-11	65.5	2302	17	67 UA	287.8
Gunner Stockton	2-0	146.3	10-12-0	83.3	90	0	21 TTU	45.0
Total	8	144.0	200-302-11	66.2	2392	17	67 UA	299.0
Opponents	8	115.8	137-241-5	56.8	1497	8	75 UA	187.1
DECEIVING	CD_CC	NO	VDC	AVC	TD		ONC	AVCC

RECEIVING	GP-GS	NO.	YDS	AVG	TD	LONG	AVG/G
Dominic Lovett	8-3	38	389	10.2	3	33 UK	48.6
Arian Smith		31	503	16.2	3	55 MSU	62.9
Dillon Bell	8-8	30	360	12.0	4	67 UA	45.0
Trevor Etienne		20	130	6.5	0	14 MSU	18.6
Lawson Luckie	8-4	13	183	14.1	3	37 TTU	22.9
Colbie Young	5-2	11	149	13.5	2	34 UA	29.8
Cash Jones.	8-0	10	121	12.1	1	30 UA	15.1
Oscar Delp		9	119	13.2	0	43 TEX	14.9
Anthony Evans III		9	88	9.8	0	21 UA	12.6
London Humphreys		8	151	18.9	1	40 CU	21.6
Branson Robinson		6	33	5.5	0	14 TTU	5.5
Nate Frazier		4	26	6.5	0	24 CU	3.7
Ben Yurosek		3	68	22.7	0	31 UF	8.5
Sacovie White		2	22	11.0	0	21 TTU	11.0
Cole Speer		2	17	8.5	0	14 MSU	2.1
Michael Jackson III		1	10	10.0	0	10 TTU	10.0
Dwight Phillips Jr		1	9	9.0	0	9 TTU	4.5
Nitro Tuggle	3-0	1	9	9.0	0	9 TTU	3.0
Jaden Reddell	2-0	1	5	5.0	0	5 TTU	2.5
Total Opponents		200 137	2392 1497	12.0 10.9	17 8	67 UA 75 UA	299.0 187.1

TOTAL OFFENSE	GP-GS	PLAYS	RUSH	PASS	TOTAL	AVG/P	AVG/G
Carson Beck	8-9	320	59	2302	2361	7.4	295.1
Trevor Etienne	7-7	89	453	0	453	5.1	64.7
Nate Frazier	7-0	60	286	0	286	4.8	40.9
Gunner Stockton	2-0	15	2	90	92	6.1	46.0
Dillon Bell	8-8	6	92	0	92	15.3	11.5
Branson Robinson	6-1	25	73	0	73	2.9	12.2
Anthony Evans III	7-0	1	52	0	52	52.0	7.4
Chauncey Bowens	2-0	6	20	0	20	3.3	10.0
Cash Jones	8-0	4	18	0	18	4.5	2.3
Arian Smith	8-5	2	11	0	11	5.5	1.4
Dwight Phillips Jr	2-0	1	4	0	4	4.0	2.0
Team	8-0	9	-12	0	-12	-1.3	-1.5
Total		538	1058	2392	3450	6.4	431.3
Opponents	8	503	865	1497	2362	4.7	295.3

2024 GEORGIA FOOTBALL STATS

YDS	AVG	TD	LONG
118	8.4	0	46 TTU
21	7.0	0	11 UF
139	8.2	0	46 TTU
-10	-2.5	0	-1 UF
YD5	AVG	TD	LONG
8			8 UF
Õ	0.0	ŏ	0 MSU
0	0.0	0	0 TEX
0	0.0	0	0 UA
0	0.0	0	0 CU
8	1.6	0	8
129	11.7	0	36 TEX
	21 139 -10 YDS 8 0 0 0 0 0 8	118 8.4 21 7.0 139 8.2 -10 -2.5 YDS AVG 8 8.0 0 0.0 0 0.0 0 0.0 0 0.0 0 0.0 0 8 1.6 1.6	118 8.4 0 21 7.0 0 139 8.2 0 -10 -2.5 0 YDS AVG TD 8 8.0 0 0 0.0 0 0 0.0 0 0 0.0 0 0 0.0 0 0 0.0 0 0 0.0 0 0 1.6 0

Gan win Bulldbuys

 \bigcirc

KICK RETURNS	NO.	YDS	AVG	TD	LONG
Anthony Evans III	6	105	17.5	0	28 UA
Chaz Chambliss	1	4	4.0	0	4 UF
Total	7	109	15.6	0	28 UA
Opponents	15	262	17.5	0	29 AU

FUMBLE RETURNS NO.	YDS	AVG	TD	LONG
Jalon Walker2	0	0.0	0	0 TEX/UF
Damon Wilson II2	0	0.0	0	0 UK/TEX
Dan Jackson1	0	0.0	0	0 TTU
Daylen Everette 1	0	0.0	0	0 TEX
Total 6	0	0.0	0	0
Opponents1	Ó	0.0	Ó	0

ALL PURPOSE	GP	RUSH	REC	RET	TOT	AVG/G
Trevor Etienne	7	453	130	0	583	83.3
Arian Smith	8	11	503	0	514	64.3
Dillon Bell	8	92	360	0	452	56.5
Dominic Lovett	8	0	389	0	389	48.6
Anthony Evans III	7	52	88	223	363	51.9
Nate Frazier		286	26	0	312	44.6
Lawson Luckie	8	0	183	0	183	22.9
London Humphreys	7	0	151	0	151	21.6
Colbie Young	5	0	149	0	149	29.8
Cash Jones.	8	18	121	0	139	
Oscar Delp	8	0	119	0	119	14.9
Branson Robinson		73	33	0	106	17.7
Ben Yurosek		0	68	0	68	8.5
Carson Beck		59	0	0	59	7.4
Sacovie White		0	22	0	22	11.0
Malaki Starks	8	0	0	21	21	2.6
Chauncey Bowens		20	0	0	20	10.0
Cole Speer	8	0	17	0	17	2.1
Dwight Phillips Jr.	2	4	9	0	13	6.5
Michael Jackson III		0	10	0	10	10.0
Nitro Tuggle	3	0	9	0	9	3.0
CJ Allen	8	0	0	8	8	1.0
Jaden Reddell		0	5	0	5	2.5
Chaz Chambliss		0	0	4	4	0.5
Gunner Stockton		2	0	0	2	1.0
Team		-12	0	0	-12	-1.5
Total		1058	2392	156	3706	463.3
Opponents	8	865	1497	381	2743	342.9

PUNTING NO.	YDS	AVG	LONG	TB	FC	120	50+	BLK
Brett Thorson27	1273	47.1	58 UK/TE>	(4	9	15	11	0
Total								

KICKOFFS NO.	YDS	AVG	TB	OB	RETN	NET	YDLN
Peyton Woodring 50	3170	63.4	27	1			
Charlie Ham3	184	61.3	1	0			
Total 53	3354	63.3	28	1	14	41.4	23
Opponents33	2027	61.4	21	1	8	39	25

DEFENSE	GP-GS	50L0	AST	тот	TFL- YDS	SACK- YDS	INT	PBU	QBP
Malaki Starks	8-8	27	16	43	3-11		1-0	1	3
CJ Allen	8-8	23	18	41	1-3		1-8		8
Dan Jackson	8-7	31	8	39	1.5-1		1-0	3	
Jalon Walker	8-6	18	16	34	5.5-37	4.5-36		1	24
Daylen Everette	8-8	27	6	33	2-18	1-15	1-0	1	1
Raylen Wilson	8-0	15	17	32	3-34	1.5-29		1	5
KJ Bolden	8-1	20	9	29	1-8	1-8	1-0	1	2
Chaz Chambliss		13	10	23	5-19	3-17			6
Joenel Aguero Smael Mondon Jr	7-3	14	6	20	1.5-5				4
Smael Mondon Jr	4-4	6	11	17	0.5-0			2	5
Nazir Stackhouse	8-7	4	11	15	1-2				5
Christen Miller		6	8	14	3-9	1-7			11
Damon Wilson II	8-2	6	8	14	3.5-16	1-11			19
Tyrion Ingram-Dawkins	8-7	9	4	13	8-28	3-18		1	18
Daniel Harris	7-0	7	4	11	0.5-1			1	
Chris Cole		7	2	9	1-2			1	
Mykel Williams	6-2	6	3	9	5.5-19	2-10		1	12
Gabe Harris Jr.	8-1	4	5	9	1.5-9	1-8			9
Julian Humphrey	8-8	7	1	8				4	
Warren Brinson	6-1	4	1	5	1.5-1				6
Kyron Jones	6-0	3	2	5					
Xzavier McLeod	5-0	3	2	5	0.5-1			2	
Jordan Thomas		3		3	1-8	1-8			2
JaCorey Thomas	8-2	2 2 2	1	3				2	1
Quintavius Johnson	6-0	2		2					
Justyn Rhett		2		2					
Justin Williams		2		2	1-1				
Jamaal Jarrett	6-0	1	1	2					3
Terrell Foster	7-0		2	2					
Ellis Robinson IV	3-0		2	2					
Demello Jones		1		1					
Joseph Jonah-Ajonye	4-0		1	1					2
Chris Peal	3-0		1	1					
Totals	8	273	176	449	52-233	20-167	5-8	22	146

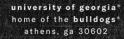
QB pressures compiled from coaches' film

CAUSED FUMBLES (6): Everette (2); Harris (1); R. Wilson (1); M. Williams (1); D. Wilson (1). FUMBLE RECOVERIES (6): J. Walker (2); D. Wilson (2); Everette (1); D. Jackson (1). BLOCKED KICKS (1): D. Jackson (1 FG vs. AU).

	PATS										
SCORING	TD	FGS	KICK	RUSH	RCV	PASS	DXP	SAF	PTS		
Peyton Woodring		14-15	29-29	-	-	-	-	-	71		
Trevor Etienne	7	-	-	-	-	-	-	-	42		
Dillon Bell		-	-	-	-	-	-	-	30		
Dominic Lovett		-	-	-	-	-	-	-	18		
Lawson Luckie	3	-	-	-	1	-	-	-	20		
Arian Smith	3	-	-	-	-	-	-	-	18		
Branson Robinson	3	-	-	-	-	-	-	-	18		
Nate Frazier	2	-	-	-	-	-	-	-	12		
Cash Jones	2	-	-	-	-	-	-	-	12		
Colbie Young	2	-	-	-	-	-	-	-	12		
London Humphreys	1	-	-	-	-	-	-	-	6		
Dwight Phillips Jr.	1	-	-	-	-	-	-	-	6		
Total	32	14-15	29-29	0	1	1	0	0	265		
Opponents	14	12-13	12-12	0	2	2	0	1	138		

CONSECUTIVE PAT KICKS MADE: Georgia, 99 (Woodring 99); Opponents, 72.

FIELD GOALS FGM-FGA	РСТ	01-19	20-29	30-39	40-49	50-99	LG	BLK
Peyton Woodring 14-15	93.3	0-0	2-2	6-6	4-4	2-3	55 CU	0
Peyton Woodring14-15	93.3	0-0	2-2	6-6	4-4	2-3	55 CU	0
Opponents 12-13	92.3	0-0	4-4	3-3	2-2	3-4	55 UK	1



2024 GEORGIA FOOTBALL STATS GAME-BY-GAME INDIVIDUAL OFFENSIVE STATISTICS

RUSHING I	NO-YDS/TD	CU	TTU	UK	UA	AU	MSU	TEX	UF	ОМ	TENN	UMASS	GT
Trevor Etienne	89-453/7	DNP	5-78/0	19-79/0	12-55/1	16-88/2	11-35/1	19-87/3	7-31/0	0		UMAJJ	
Nate Frazier	60-286/2	11-83/1	6-28/0	3-2/0	DNP	7-38/0	10-43/0	4-10/0	19-82/1				
Carson Beck	30-59/0	3-19/0	3-18/0	5-18/0	8-9/0	315/0	1-8/0	4-8/0	36/0				
Branson Robinson	25-73/3	7-12/0	3-22/1	2-5/1	2-8/0	8-14/0	3-12/1	DNP	DNP				
Dillon Bell	6-92/1	1-27/0	-	-	2-9/1	1-18/0	-	1-5/0	1-33/0				
Chauncey Bowens	6-20/0	3-6/0	3-14/0	DNP	DNP	DNP	DNP	DNP	DNP				
Cash Jones	4-18/1	1-15/1	1-4/0	-	21/0	-							
Gunner Stockton	3-2/0		3-2/0	DNP	DNP	DNP	DNP	DNP	DNP				
Arian Smith	2-11/0	1-7/0	-	-	-	-	-	-	1-4/0				
Anthony Evans III	1-52/0	-	-	-	-	-	1-52/0	-	DNP				
Dwight Phillips Jr.	1-4/1	DNP	-	DNP	DNP	DNP	DNP	DNP	1-4/1				
RECEIVING	NO-YDS/TD	CU	TTU	UK	UA	AU	MSU	TEX	UF	ОМ	TENN	UMASS	GT
Dominic Lovett	38-389/3	3-33/0	3-33/1	6-89/0	6-59/0	4-38/1	5-50/0	4-35/0	7-52/1				
Arian Smith	31-503/3	5-56/0	4-73/1	2-13/0	6-132/1	1-4/0	5-134/1	6-32/0	2-59/0				
Dillon Bell	30-360/4	4-32/0	4-46/1	1-20/0	5-100/1	4-18/1	5-82/1	3-12/0	4-50/0				
Trevor Etienne	20-130/0	DNP	2-14/0	1-11/0	2-11/0	6-36/0	6-35/0	3-23/0	-				
Lawson Luckie	13-183/3	2-37/0	2-43/1	-	2-22/1	1-33/0	3-9/1	2-18/0	1-21/0				
Colbie Young	11-149/2	2-15/1	1-6/1	2-20/0	3-57/0	3-51/0	DNP	DNP	DNP				
Cash Jones	10-121/1	2-14/0	-	-	1-30/0	1-17/0	2-21/0	1-2/0	3-37/1				
Oscar Delp	9-119/0	-	1-13/0	2-12/0	-	-	2-28/0	2-45/0	2-21/0				
Anthony Evans III	9-88/0	_	1-11/0	-	2-28/0	_	4-41/0	2-8/0	DNP				
London Humphreys	8-151/1	2-63/1	-	-	DNP	2-40/0	2-25/0	2-0/0	2-23/0				
Branson Robinson	6-33/0	2-4/0	2-21/0	_	-	1-3/0	1-5/0	DNP	DNP				
Nate Frazier	4-26/0	1-24/0	2-21/0	- 15/0	DNP				2-7/0				
Ben Yurosek	4-20/0 3-68/0	1-24/0	-	15/0		-	- 1-29/0	-	2-39/0				
Sacovie White	2-22/0	DNP	- 2-22/0	- DNP	DNP	DNP	DNP	DNP	2-39/0				
Cole Speer	2-22/0	DINF	2-22/0	DINF	DINF	DINF	DINF	DINF	-				
Michael Jackson III	1-10/0	DNP	1-10/0	DNP	DNP	DNP	DNP	DNP	DNP				
		DNP	1-9/0	DNP	DNP	DNP	DNP	DNP	DINF				
Dwight Phillips Jr.	1-9/0						DINF	DINF					
Nitro Tuggle	1-9/0	DNP	1-9/0	DNP	DNP	DNP			DNP				
Jaden Reddell	1-5/0	-	1-5/0	DNP	DNP	DNP	DNP	DNP	DNP				
PUNT RETURNS	NO-YDS	CU	TTU	UK	UA	AU	MSU	TEX	UF	ОМ	TENN	UMASS	GT
Anthony Evans III	14-118	3-23	5-62	-	2-1	1-5	1-6	2-21	DNP				
Malaki Starks	3-21	-	-	-	-	-	-	-	3-21				
	NO-YDS	CU	TTU	UK	UA	AU	MSU	TEX		OM	TENN	UMASS	GT
Anthony Evans III	6-105	-	-	-	3-69	2-25	-	1-11	DNP				
Chaz Chambliss	1-4	-	-	-	-	-	-	-	1-4				
INT RETURNS	NO-YD5	CU	TTU	UK	UA	AU	MSU	TEX	UF	ОМ	TENN	UMASS	GT
	-								-	V 10	1 21414		
CJ Allen	1-8	-	-	-	-	-	-	-	1-8				
KJ Bolden	1-0	-	-	-	-	-	1-0	-	-				
Daylen Everette	1-0	-	-	-	1.0	-	-	1-0	-				
Dan Jackson	1-0	-	-	-	1-0	-	-	-	-				
Malaki Starks	1-0	1-0	-	-	-	-	-	-	-				
FUMBLE RETURNS	NO-YDS	CU	TTU	UK	UA	AU	MSU	TEX	UF	ОМ	TENN	UMASS	GT
Jalon Walker	2-0	-	-	-	-	-	-	1-0	1-0	4111	- =1414		
Damon Wilson II	2-0	-	-	1-0	-	-	-	1-0	-				
	1-0	-	_	-	_	_	-	1-0	-				
Davlen Everette			1-0	-	-	-	-	-	-				
	1-0	-											
		-	1-0										
Dan Jackson	1-0	- PCT YDS		G SACK Y	DS EFFIC	<u> </u>							
Dan Jackson PASSING ATT Carson Beck	1-0 CMP INT		TD LON			-							
Dan Jackson PASSING ATT Carson Beck Clemson 23	1-0 CMP INT 3 33 0	69.7 278	TD LON	40 1	4 160.5	5							
Dań Jackson PASSING ATT Carson Beck Clemson 23 Tennessee Tech 18	1-0 CMP INT 333 0 325 0	69.727872.0242	TD LON	40 1 50 0	4 160.5 0 219.3	- 5 3							
Dań Jackson PASSING ATT Carson Beck Clemson 23 Tennessee Tech 18	1-0 CMP INT 333 0 325 0	69.7 278	TD LON	40 1	4 160.5	- 5 3							
Dań Jackson PASSING ATT Carson Beck Clemson 23 Tennessee Tech 18 Kentucky 15	1-0 CMP INT 3 33 0 3 25 0 5 24 0	69.727872.0242	TD LON 2 4 5 5 0 3	40 1 50 0	4 160.5 0 219.3	5							
Dań Jackson PASSING ATT Carson Beck Clemson 23 Tennessee Tech 18 Kentucky 15 Alabama 27	1-0 CMP INT 3 33 0 3 25 0 5 24 0 7 50 3	69.727872.024262.516054.0439	TD LON 2 2 5 5 0 3 3 6	40 1 50 0 33 0 57 3	4 160.5 0 219.3 0 118.5 22 135.6	5							
Dań Jackson PASSING ATT Carson Beck Clemson 23 Tennessee Tech 18 Kentucky 15 Alabama 27 Auburn 23	1-0 CMP INT 3 33 0 3 25 0 5 24 0 5 3 3 29 0	69.7 278 72.0 242 62.5 160 54.0 439 79.3 240	TD LON 2 4 5 5 0 3 3 6 2 3	40 1 50 0 33 0 57 3 33 2	4 160.5 0 219.3 0 118.5 22 135.6 16 171.6	5							
Dań Jackson PASSING ATT Carson Beck Clemson 23 Tennessee Tech 18 Kentucky 15 Alabama 27 Auburn 23 Mississippi St. 36	1-0 CMP INT 3 33 0 3 25 0 5 24 0 5 24 0 5 3 3 29 0 5 48 2	69.727872.024262.516054.043979.324075.0459	TD LON 2 2 5 5 0 3 3 6 2 3 3 5	40 1 50 0 33 0 57 3 33 2 55 0	4 160.5 0 219.3 0 118.5 22 135.6 16 171.6 0 167.6								
Carson BeckClemson23Tennessee Tech18Kentucky15Alabama27Auburn23Mississippi St.36Texas23	1-0 CMP INT 3 33 0 3 25 0 5 24 0 7 50 3 3 29 0 6 48 2 6 41 3	69.727872.024262.516054.043979.324075.045956.1175	TD LON 2 2 5 5 0 3 2 3 3 6 3 6 0 2 3 5 0 2	40 1 50 0 33 0 57 3 33 2 55 0 43 1	4 160.5 0 219.3 0 118.5 22 135.6 16 171.6 0 167.6 2 77.3								
Dań Jackson PASSING ATT Carson Beck Clemson 23 Tennessee Tech 18 Kentucky 15 Alabama 27 Auburn 23 Mississippi St. 36	1-0 CMP INT 3 33 0 3 25 0 5 24 0 7 50 3 3 29 0 6 48 2 6 41 3	69.727872.024262.516054.043979.324075.0459	TD LON 2 2 5 5 0 3 2 3 3 6 3 6 0 2 3 5 0 2	40 1 50 0 33 0 57 3 33 2 55 0	4 160.5 0 219.3 0 118.5 22 135.6 16 171.6 0 167.6								

Gunner Stockton

Tennessee Tech	10	12	0	83.3	90	0	21	1	7	146.3
Totals	10	12	0	83.3	90	0	21	1	7	146.3

2024 GEORGIA FOOTBALL STATS GAME-BY-GAME INDIVIDUAL DEFENSIVE STATISTICS

Georgia Bulldogs

TACKIEC			<i>.</i>	~~			_	Men	TEV			VENN		67
TACKLES Malaki Starks	5-A 27-16	TOT 43	CU 2-0	0-1	UK 4-4	UA 5-3	AU 3-3	MSU 7-0	TEX 5-2	UF 1-3	OM	TENN	UMASS	GT
CJ Allen	27-10		2-0 3-1	3-2	4-4 3-3	5-3 4-2	3-3 2-3	7-0 1-0	5-2 4-2	3-5				
Dan Jackson	31-8	39	3-0	2-0	2-2	6-4	7-0	5-0	6-0	0-2				
Jalon Walker	18-16	34	3-3	0-3	1-1	1-3	1-2	4-0	7-0	1-4				
Daylen Everette	27-6	33	4-0		6-2	5-1	1-0	2-1	7-0	2-2				
Raylen Wilson	15-17		2-2	2-1	4-1	2-1	4-1	0-1	0-4	1-6				
KJ Bolden Chaz Chambliss	20-9 13-10	29 23	4-0 0-2	1-1	3-2 4-2	3-2 1-1	1-2 1-1	2-0 3-0	3-0 0-2	3-2 4-2				
Joenel Aguero	14-6	20	DNP	2-0	3-2	2-0	1-0	3-1	3-2	0-1				
Smael Mondon Jr.	6-11	17	1-3	2-1	2-3	1-4	DNP	DNP	DNP	DNP				
Nazir Stackhouse	4-11	15	1-1	1-0	2-2	0-1	0-1	-	0-3	0-3				
Damon Wilson II Christen Miller	6-8 6-8	14 14	- 1-0	1-0 2-2	0-4 1-2	- 1-0	1-2 0-1	2-0 0-1	1-0 1-1	1-2 0-1				
Tyrion Ingram-Dawkins	9-4	13	0-1	3-1	2-1	-	2-0	2-0	-	0-1				
Daniel Harris	7-4	11	1-1	2-0	DNP	0-1	2-0	1-0	-	1-2				
Chris Cole	7-2	9	-	1-1	-	-	1-0	-	2-0	3-1				
Mykel Williams Gabe Harris Jr.	6-3 4-5	9 9	2-0 0-1	DNP	DNP 2-0	0-3	1-0 2-0	-	3-0 0-1	0-3				
Julian Humphrey	7-1	8	1-0	- 0-1	1-0	2-0	1-0	1-0	1-0	-				
Warren Brinson	4-1	5	-	DNP	DNP	2-0	-	-	1-1	1-0				
Kyron Jones	3-2	5	-	2-1	-	1-0	DNP	DNP	-	0-1				
Xzavier McLeod	3-2	5	DNP	DNP	0-2		1-0	2-0	DNP	-				
Jordan Thomas JaCorey Thomas	3-0 2-1	3 3	1-0	2-0 0-1	DNP	DNP 1-0	DNP	DNP -	DNP -	DNP 1-0				
Quintavius Johnson	2-0	2	-	1-0	DNP	DNP	_	-	_	1-0				
Justyn Rhett	2-0	2	1-0	1-0	DNP	DNP	DNP	DNP	DNP	DNP				
Justin Williams	2-0	2	1-0	1-0	DNP	DNP	-	-	-	-				
Jamaal Jarrett Terrell Foster	1-1 0-2	2 2	-0-2	1-0	-	DNP	-	-	DNP DNP	0-1				
Ellis Robinson IV	0-2	2	0-2	- 0-1	DNP	DNP	DNP	-	DNP	DNP				
Demello Jones	1-0	1	DNP	1-0	DNP	DNP	DNP	-	DNP	DNP				
Joseph Jonah-Ajonye	0-1	1	-	-	0-1	DNP	-	DNP	DNP	DNP				
Chris Peal	0-1	1	-	0-1	-	DNP	DNP	DNP	DNP	DNP				
TFLs	S-A	TOT	CU	TTU	UK	UA	AU	MSU	TEX	UF	OM	TENN	UMASS	GT
Tyrion Ingram-Dawkins	8-0	8.0		3.0-3	2.0-8		2.0-12	1.0-5		-				
Jalon Walker Mykel Williams	5-1 5-1	5.5 5.5	1.5-13 2.0-8	- DNP	- DNP	1.0-1	- 1.0-1	-	3.0-23 2.0-10	0.5-0				
Chaz Chambliss	4-2	5.0	2.0-0	DNP -	DNP -	-	1.0-1	1.0-1	0.5-1	2.5-10				
Damon Wilson II	3-1	3.5	-	-	0.5-0	-	-	1.0-2	1.0-11	1.0-3				
Raylen Wilson	2-2	3.0	0.5-1	-	1.0-28		1.0-4	-		0.5-1				
Malaki Starks	3-0 3-0	3.0	-	107	-	2.0-10	-	-	1.0-1	-				
Christen Miller Daylen Everette	2-0	3.0 2.0	1.0-1	1.0-7	-	1.0-1	-	-	1.0-15	1.0-3				
Gabe Harris Jr.	1-1	1.5	-	-	1.0-8	0.5-1	-	-	-	-				
Joenel Aguero	1-1	1.5	DNP	1.0-4	-	-	-	-	0.5-1	-				
Warren Brinson	1-1	1.5	-	DNP	DNP	1.0-1	-	-	0.5-0	-				
Dan Jackson KJ Bolden	1-1 1-0	1.5 1.0	-	1.0-1 1.0-8	-	0.5-0	-	-	-	-				
Jordan Thomas	1-0	1.0	-	1.0-8	DNP	DNP	DNP	DNP	DNP	DNP				
CJ Allen	1-0	1.0	-	1.0-3	-	-	-	-	-	-				
Chris Cole	1-0	1.0	-	1.0-2	-	-	-	-	-	-				
Nazir Stackhouse Justin Williams	0-2 1-0	1.0 1.0	- 1.0-1	-	- DNP	- DNP	-	-	0.5-1	0.5-1				
Daniel Harris	0-1	0.5	-	-	DNP	0.5-1	-	-	-	-				
Xzavier McLeod	0-1	0.5	DNP	DNP	0.5-1	-	-	-	DNP	-				
Smael Mondon Jr.	0-1	0.5	-	-	-	0.5-0	DNP	DNP	DNP	DNP				
CACKE			<i>.</i>						TEV		0 11	TENN		CT
SACKs Jalon Walker	5-A 4-1	TOT 4.5	CU 1.5-13	TTU	UK	UA -	AU	MSU	TEX 3-23	UF	OM	TENN	UMASS	GT
Tyrion Ingram-Dawkins	3-0	4.5 3.0	-	-	- 1-6	-	- 2-12	-		-				
Chaz Chambliss	3-0	3.0	-	-	-	-	1-7	-	-	2-10				
Mykel Williams	2-0	2.0	-	DNP	DNP	-	-	-	2-10	-				
Ráylen Wilson	1-1	1.5	0.5-1	-	1-28	-	-	-	-	-				
		1.0	-	-	-	-	-	-	1-15	-				
Daylen Everette	1-0													
Daylen Everette Damon Wilson II	1-0	1.0	-	- 1 0	-	-	-	-	1-11	-				
Daylen Everette Damon Wilson II KJ Bolden	1-0 1-0	1.0 1.0	-	1-8	-	-	-	-	1-11 -	-				
Daylen Everette Damon Wilson II KJ Bolden Gabe Harris Jr.	1-0 1-0 1-0	1.0 1.0 1.0	-	1-8 -	- 1-8	-	-	-	-	-				
Daylen Everette Damon Wilson II KJ Bolden	1-0 1-0	1.0 1.0	-	1-8	-					- - DNP -				

university of georgia* home of the bulldogs* athens, ga 30602

 (\mathbf{C})

2024 GEORGIA FOOTBALL STATS GAME-BY-GAME INDIVIDUAL PARTICIPATION

P	LAYER	GP/GS	CU	TTU	UK	UA	AU	MSU	TEX	UF	ОМ	TENN	UMASS	GT
0	Troy Bowles	2/0	XXX	XXX										
1	Trevor Etienne	7/7		START	START	START	START	START	START	START				
1 2	Ellis Robinson IV Smael Mondon Jr		XXX START	XXX START	START	START		XXX						
2	Nitro Tuggle		JIAN	XXX	51AN	51AN		XXX	XXX					
3	CJ Allen	8/8	START	START	START	START	START	START	START	START				
3	Nate Frazier		XXX	XXX	XXX	 0 T A D T	XXX	XXX	XXX	XXX				
4 4	Oscar Delp KJ Bolden		START XXX	START XXX	START XXX	START XXX	START XXX	START XXX	START XXX	XXX START				
5	Raylen Wilson		XXX	XXX	XXX	XXX	XXX	XXX	XXX	XXX				
5	Anthony Evans III	7/0	XXX	XXX	XXX	XXX	XXX	XXX	XXX					
6	Dominic Lovett		XXX	XXX	XXX	START	XXX	XXX	START	START				
6 7	Daylen Everette Lawson Luckie		START START	START START	START XXX	START XXX	START XXX	START START	START XXX	START START				
7	Daniel Harris		XXX	XXX		XXX	XXX	XXX	XXX	XXX				
8	Colbie Young	5/2	XXX	START	START	XXX	XXX							
8	Joenel Aguero	7/3	 VVV	START	XXX	XXX	START	XXX	START	XXX				
9 10	Justyn Rhett Damon Wilson II		XXX XXX	XXX XXX	START	XXX	XXX	START	XXX	XXX				
	Arian Smith		START	XXX	XXX	START	START	START	START	XXX				
11	Jalon Walker	8/6	XXX	START	XXX	START	START	START	START	START				
	Julian Humphrey		START	START	START	START	START	START	START	START				
	Michael Jackson III Mykel Williams		START	XXX		START	XXX	XXX	XXX	XXX				
	Gunner Stockton		XXX	XXX										
	Carson Beck		START	START	START	START	START	START	START	START				
15	Demello Jones	2/0	XXX	XXX	отлот		XXX	XXX XXX	 VVV	~~~~				
10	London Humphreys		START	XXX START	START START	START	START	START	XXX START	XXX XXX				
	Chris Cole		XXX	XXX	XXX	XXX	XXX	XXX	XXX	XXX				
	Sacovie White			XXX						XXX				
	Justin Williams		XXX START	XXX XXX	XXX	 VVV	XXX XXX	XXX	XXX	XXX START				
20	JaCorey Thomas Dwight Phillips Jr.	0/2 2/0	START	XXX	~~~	XXX	~~~	XXX	XXX 	XXX				
22	Branson Robinson	6/1	START	XXX	XXX	XXX	XXX	XXX						
22	Jake Pope	3/0		XXX				XXX		XXX				
	Jaden Reddell		XXX	XXX	отлот	etadt	отлот	etadt	STADT	STADT				
	Malaki Starks Sam M'Pemba		START XXX	START XXX	START XXX	START XXX	START	START	START	START				
	Chris Peal		XXX	XXX	XXX									
	Walter Blanchard			XXX										
	Luke Bennett Gabe Harris Jr.		XXX	XXX START	XXX	XXX	XXX	XXX	XXX	XXX				
	Terrell Foster		XXX	XXX	XXX	XXX	XXX	XXX	~~~	XXX				
	Kyron Jones		XXX	XXX	XXX	XXX			XXX	XXX				
	Chaz Chambliss		START	XXX	START	XXX	START	START	START	START				
	Cash Jones Chauncey Bowens		XXX XXX	XXX XXX	XXX	XXX	XXX	XXX	XXX	XXX				
	Quintavius Johnson		XXX	XXX			XXX	XXX	XXX	XXX				
49	Luke Collins	1/0		XXX										
51	Will Snellings	1/0	0TADT	XXX	0TADT	0TADT	0TADT	0TADT	0TADT	0TADT				
	Christen Miller Michael Uini		START	XXX XXX	START	START	START	START	START	START				
	Dylan Fairchild		START	START	START	START	START	START	START	START				
55	Jared Wilson	6/6	START	START	START	START			START	START				
	Jamaal Jarrett		XXX	XXX	XXX	etadt	XXX	XXX	STADT	XXX				
= 0	Micah Morris Nasir Johnson	4.10	XXX	XXX XXX	XXX	START	START	START	START	START				
	Monroe Freeling		XXX	XXX	XXX	XXX	XXX	XXX	XXX	XXX				
58	Marques Easley	1/0		XXX										
	Bo Hughley Beau Gardner		XXX XXX	XXX XXX	XXX	XXX	XXX	XXX	XXX	XXX				
	Jahzare Jackson		XXX	XXX	XXX	XXX	XXX	XXX	XXX	XXX				
69	Tate Ratledge	4/3	START	START	START					XXX				
	Daniel Calhoun		XXX	XXX	0TADT	0TADT	0TADT	0TADT	0TADT	0TADT				
	Earnest Greene III Jamal Meriweather		START XXX	START XXX	START	START	START	START	START	START				
	Xavier Truss		START	START	START	START	START	START	START	START				
74	Drew Bobo	8/2	XXX	XXX	XXX	XXX	START	START	XXX	XXX				
	Nazir Stackhouse		START	START	START	START	START	START	START	XXX				
	Nyier Daniels Jeremy Bell			XXX XXX										
	Colton Heinrich		XXX	XXX						XXX				
83	Cole Speer	8/0	XXX	XXX	XXX	XXX	XXX	XXX	XXX	XXX				
	Ben Yurosek		XXX	XXX	XXX	XXX	START	XXX	XXX	START				
	Dillon Bell Peyton Woodring		START XXX	START XXX	START XXX	START XXX	START XXX	START XXX	START XXX	START XXX				
91	Justin Greene	1/0		XXX										
92	Brett Thorson	8/0	XXX	XXX	XXX	XXX	XXX	XXX	XXX	XXX				
	Jordan Thomas		XXX	XXX START	START	START	START	START	START	START				
	Tyrion Ingram-Dawkins Xzavier McLeod		XXX 	START	XXX	XXX	XXX	XXX	START	XXX				
95	Charlie Ham	2/0		XXX				XXX						
95	Nnamdi Ogboko	1/0		XXX										
	Warren Brinson Joseph Jonah-Ajonye		XXX XXX	XXX	XXX	XXX	XXX XXX	XXX	XXX	START				
53		. †/U	~~~~	~~~	~~~		~~~							

2024 GEORGIA FOOTBALL STATS GAME-BY-GAME TEAM STATISTICS

Georgia Bulldogs

		RUSH	ING		F	RECE	IVING	ING PASSING		KICK RETURNS				FUNT RETURNS TO						
OFFENSE	NO.	YDS '	TD	LG	NO.	YDS '	TD LG	CMP-ATT-INT	YDS	TD	LG	NO. 1	DS 1	٢D	LG	NO. Y	DS '	٢D	LG	OFF
GEORGIA	27	169	2	40	23	278	2 40	23-33-0	278	2	40	0	0	0	0	3	23	0	14	447
vs. Clemson	23	46	0	9	18	142	0 36	18-29-1	142	0	36	1	19	0	19	0	0	0	0	188
GEORGIA	24	166	1	45	28	332	5 50	28-37-0	332	5	50	0	0	0	0	5	62	0	46	498
vs. Tennessee Tech	40	116	0	26	5	18	0 12	5-8-0	18	0	12	0	0	0	0	0	0	0	0	134
GEORGIA	30	102	1	17	24	160	0 33	15-24-0	160	0	33	0	0	0	0	0	0	0	0	262
at Kentucky	45	170	0	17	25	114	0 18	14-27-0	114	0	18	1	17	0	17	0	0	0	0	284
GEORGIA	26	80	2	12	27	439	3 67	27-50-3	439	3	67	3	69	0	28	2	1	0	1	519
at Alabama	32	183	3	36	27	374	2 75	27-33-1	374	2	75	4	54	0	25	1	-4	0	0	547
GEORGIA	37	141	2	23	23	240	2 33	23-29-0	240	2	33	2	25	0	17	1	5	0	5	381
vs Auburn	31	137	1	38	16	200	0 23	16-27-0	200	0	23	5	102	0	29	0	0	0	0	337
GEORGIA	29	146	2	52	36	459	3 55	36-48-2	459	3	55	0	0	0	0	1	6	0	6	605
vs Mississippi Sta	ate26	6 79	1	19	20	306	3 72	20-37-1	306	3	72	0	0	0	0	0	0	0	0	385
GEORGIA	30	108	3	18	23	175	0 43	23-41-3	175	0	43	1	11	0	11	2	21	0	19	283
atTexas	27	29	0	21	28	230	2 34	28-49-1	230	2	34	2	36	0	20	2	-5	0	0	259
GEORGIA	33	146	2	33	25	309	2 34	25-40-3	309	2	34	1	4	0	4	3	21	0	11	455
vs Florida	38	115	1	18	9	113	1 43	9-30-1	113	1	43	2	34	0	18	1	-1	0	0	228
GEORGIA																				
at Ole Miss																				
GEORGIA																				
vs. Tennessee																				
GEORGIA																				
vs. UMass																				
GEORGIA																				
vs. Georgia Tech																				

					FR- INT- BLK/				PATS						
DEFENSE	SOLO	AST	TOTAL	TFL-YDS S	ACKS-YDS	FF YD	5 YDS	QBH	PBU	KICK	ATT-MADE	RU	RC	SAF	PTS
GEORGIA	32	18	50	6-24	2-14	0 0-0	1-0	16	2	0	4-4	0	0	0	34
vs. Clemson	47	17	64	5-13	1-4	0 0-0	0-0	2	4	0	0-0	0	0	0	3
GEORGIA	31	18	49	10-36	3-23	0 1-0	0-0	8	0	0	6-6	0	0	0	48
vs. Tennessee Tech	39	14	53	3-11	1-7	0 0-0	0-0	2	1	0	0-0	0	0	0	3
GEORGIA	41	34	75	5-45	3-42	3 1-0	0-0	36	4	0	1-1	0	0	0	13
at Kentucky	28	22	50	3-14	0-0	1 0-0	0-0	3	3	0	0-0	0	0	0	12
GEORGIA	40	26	66	7-15	0-0	0 0-0	1-0	12	3	0	2-2	0	0	1	34
at Alabama	34	34	68	6-28	3-22	2 1-0	3-31	2	9	0	4-4	0	0	0	41
GEORGIA	34	16	50	5-24	3-19	0 0-0	0-0	18	2	1	4-4	0	0	0	31
vs Auburn	51	8	59	3-17	2-16	0 0-0	0-0	3	0	0	1-1	0	0	0	13
GEORGIA	35	4	39	3-8	0-0	0 0-0	1-0	19	2	0	5-5	0	0	0	41
vs Mississippi State	49	12	61	5-11	0-0	1 0-0	2-0	2	2	0	4-4	0	0	0	31
GEORGIA	48	18	66	10-63	7-59	3 3-0	1-0	28	6	0	3-3	0	0	0	30
atTexas	36	26	62	4-13	1-2	0 0-0	3-36	5	4	0	1-1	0	0	0	15
GEORGIA	26	42	68	6-18	2-10	0 1-0	1-8	8	3	0	4-4	0	0	0	34
vs Florida	32	40	72	4-20	2-16	0 0-0	3-62	4	3	0	2-2	0	0	0	20
GEORGIA															
at Ole Miss															
GEORGIA															
vs. Tennessee															
GEORGIA															
vs. UMass															
GEORGIA															
vs. GeorgiaTech															



LONGEST RUN FROM SCRIMMAGE: 52 yards by Anthony Evans III vs. MSU LONGEST TD RUN: 15 yards by C. Jones vs. Clemson & T. Etienne vs. Texas LONGEST PUNT RETURN: 46 yards by Anthony Evans III vs. TTU LONGEST INT. RETURN: 8 yards by CJ Allen LONGEST PUNT: 58 yards by Brett Thorson vs. Kentucky & vs. Texas MOST RUSHING ATTEMPTS: 19 by T. Etienne vs. UK, Texas & N. Frazier vs. UF MOST YARDS RUSHING: 87 by Trevor Etienne vs. Texas MOST PASS COMPLETIONS: 36 by Carson Beck vs. MSU

LONGEST PASS PLAY: 67 yards, Carson Beck to Dillon Bell vs. Alabama LONGEST TD PASS: 67 yards, Carson Beck to Dillon Bell vs. Alabama LONGEST KICKOFF RETURN: 28 yards by Anthony Evans III LONGEST FUMBLE RETURN: N/A

LONGEST FIELD GOAL: 55 yards by Peyton Woodring vs. Clemson

MOST TOUCHDOWN PASSES THROWN: 5 by Carson Beck vs. TTU MOST TOUCHDOWN PASSES CAUGHT: 1 by L. Humphreys, C. Young vs. Clemson & D. Bell, D. Lovett, L. Luckie, A. Smith, C. Young vs. TTU & D. Bell, L. Luckie, A. Smith vs. Alabama & D. Bell, D. Lovett vs. Auburn & D. Bell, L. Luckie, A. Smith vs. MSU & C. Jones, D. Lovett vs. Florida

MOST PASSES CAUGHT: 7 by Dominic Lovett vs. Florida

MOST YARDS PASSING: 459 by Carson Beck vs. MSU

MOST YARDS RECEIVING: 134 yards by Arian Smith vs. MSU

MOST POINTS SCORED BY NON-KICKER: 18 Trevor Etienne vs. Texas

MOST POINTS SCORED BY KICKING: 12 by Peyton Woodring vs. TTU & vs. Texas

MOST TOTAL TACKLES: 10 by Dan Jackson vs. Alabama

MOST SOLO TACKLES: 8 by Jalon Walker vs. Texas

MOST SACKS: 3 by Jalon Walker vs. Texas

MOST TACKLES FOR LOSS: 3 by Tyrion Ingram-Dawkins vs. TTU & Jalon Walker vs. Texas

MOST INTERCEPTIONS: 1 by Malaki Starks vs. Clemson & Dan Jackson vs. Alabama & KJ Bolden vs. MSU & Daylen Everette vs. Texas & CJ Allen vs. Florida MOST FUMBLES RECOVERED: 1 by D. Jackson vs. TTU & D. Wilson II vs. Kentucky & D. Everette, J. Walker, D. Wilson II vs. Texas & J. Walker vs. Florida MOST EXTRA POINTS/FIELD GOALS BLOCKED: 1 by Dan Jackson vs. Auburn

MOST PUNTS: 6 by Brett Thorson vs. Kentucky

BEST PUNTING AVERAGE: 55.0 yards by Brett Thorson vs. TTU

	UGA High	UGA Low	Opponent High	Opponent Low
POINTS SCORED:	48 vs. TTU	13 vs. Kentucky	41 by Alabama	3 by Clemson, TTU
FIRST DOWNS:	28 vs. MSU	12 vs. Kentucky	23 by Kentucky	9 by TTU
by Rushing	10 vs. TTU	4 vs. Texas	12 by Kentucky	3 by MSU
by Passing	21 vs. MSU	7 vs. Kentucky	15 by Alabama	1 by TTU
by Penalty	2 vs. 4x (last Florida)	0 vs. Clemson, Kentucky	6 by Texas	0 by Alabama
RUSHING YARDS:	169 vs. Clemson	80 vs. Alabama	173 by Alabama	29 by Texas
PASSING YARDS:	459 vs. MSU	160 vs. Kentucky	374 by Alabama	18 by TTU
TOTAL OFFENSE:	605 vs. MSU	262 vs. Kentucky	547 by Alabama	134 by TTU
TOTAL PLAYS:	77 vs. MSU	54 vs. Kentucky	76 by Texas	48 by TTU
RUSHING ATTEMPTS:	37 vs. Auburn	24 vs. TTU	45 by Kentucky	23 by Clemson
PASSING ATTEMPTS:	50 vs. Alabama	24 vs. Kentucky	49 by Texas	8 by TTU
PASSES COMPLETED:	36 vs. MSU	15 vs. Kentucky	28 by Texas	5 by TTU
PASSES INTERCEPTED:	3 vs. 3x (last Florida)	0 vs. 4x (last Auburn)	1, 5x (last Florida)	0, 3x (last Auburn)
FUMBLES:	3 vs. Kentucky, Alabama	0 vs. 5x (last Florida)	3 by Kentucky, Texas	0 by 3x (last MSU)
FUMBLES LOST:	1 vs. Alabama	0 vs. 7x (last Florida)	3 by Texas	0 by 4x (last MSU)
TURNOVERS FORCED:	4 vs. Texas	0 vs. Auburn	4 by Alabama	0 by 4x (last Auburn)
QUARTERBACK SACKS:	7 vs. Texas	0 vs. Alabama, MSU	3 by Alabama	0 by Kentucky, MSU
TACKLES FOR LOSS:	10 vs. TTU, Texas	3 vs. MSU	6 by Alabama	2 by Auburn

SEASON KICKING STATISTICS

KICKOFFS	No.	Yds	Avg	тв	ОВ	Ret.	Yds	Lng
P. Woodring	50	3,170	63.4	27	1	15	262	29
Charlie Ham	3	184	61.3	1	-	-	-	-
Totals	53	3,354	63.3	23	1	15	262	29
FG Sequence	(make	es in par	enthes	es)				
Clemson	(30), (55)						
Tennesse Tech	(27	'), (32)						
Kentucky	(34), (30)						
Alabama	N//	A						
Auburn	(47)						
Mississippit St.	(45), (32), 5	5					
Texas), (48), (4						
Florida), (53)	,					
		, , ,						

CAREER KICKING STATISTICS

FIELD GOALS		FGM-	FGA	Pc	t ()-19	20-29	30-3	19 4	0-49	50-	59	Long	Blk
Peyton Woodring	g													
2023	-	1	9-22	86.3	3	0-0	3-5	14-1	4	4-5	()-1	48	0
2024		1	4-15	93.3	3	0-0	2-2	6	-6	4-4	2	2-3	55	0
Total		3	3-37	89.2	2	0-0	5-7	20-2	20	8-9	2	2-4	55	0
				No	Ret	Ret	t Pct		Net			Pc	t	
NET PUNTING	No.	Yds	Avg							Blk	120) Long	j 50 +
NET PUNTING Brett Thorson	No.	Yds	Avg								120		-	g 50+
		Yds 2,975	Ũ	Ret			Ret	тв		Blk) Long	3 50+ 15
Brett Thorson	67		44.4	Ret 6	Yds	Avg 18.3	Ret 8 8.9	тв 3	Avg	Blk -	31	120	Long 2 75	
Brett Thorson 2023	67 27	2,975	44.4 47.1	Ret 6	Yds 110	Avg 18.3 -2.5	Ret 8 8.9 5 14.8	TB 3 4	Avg 41.8 44.6	Blk -	31 15	120 46.2	Long 2 75 5 58	15



🕒 Georgia Ballalas

No. 2 **GEORGIA** No. 19 **OLE MISS** 2024 SEASON - WEEK ELEVEN VAUGHT-HEMINGWAY STADIUM



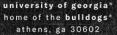
Oxford, Miss. // Nov. 9, 2024 // 3:30 p.m. ET

SCORE BY QUARTER	1ST	2ND	3RD	4TH	ОТ	TOTAL
GEORGIA	41	69	74	81	_	265
OLE MISS	113	110	106	47	3	379

OFFENSE	GEORGIA BULLDOGS	OLE MISS
Average Points Per Game	33.1	42.1
First Downs	172	231
RUSHING YARDS	1058	1605
Number of Rushing Plays	236	345
Average Yards Per Rush	4.5	4.7
Average Rushing Yards Per Game	132.3	178.3
PASSING YARDS	2392	3394
Number of Passing Plays	302	303
Average Yards Per Completion	12	16.1
Average Passing Yards Per Game	299	377.1
TOTAL OFFENSIVE YARDS	3450	4999
AVERAGE YARDS PER GAME	431.3	555.4
Average Kickoff Return	15.6	20.1
Average Punt Return	8.2	7.4
Third Down Conversions	38 of 100 (38%)	50 of 113 (44%)

DEFENSE	GEORGIA BULLDOGS	OLE MISS
Average Points Per Game	17.3	13.2
First Downs Allowed	133	174
RUSHING YARDS ALLOWED	865	740
Number of Rushing Plays	262	325
Average Yards Per Rush	3.3	2.3
Average Rushing Yards Per Game	108.1	82.2
PASSING YARDS ALLOWED	1497	2107
Number of Passing Plays	241	320
Average Yards Per Completion	10.9	10.9
Average Passing Yards Per Game	187.1	234.1
OPPONENTTOTAL OFFENSIVE	2362	2847
OPPONENT AVERAGE YARDS PER GAME	295.3	316.3
Opponent Average Kickoff Return	17.5	17
Opponent Average Punt Return	-2.5	6.7
Opponent Third Down Conversions	30 of 106 (28%)	42 of 144 (29%)

MISCELLANEOUS	GEORGIA BULLDOGS	OLE MISS
Time of Possession	30:42 (29:18 Opp.)	27:43 (32:17 Opp.)
Penalties	55 – 555 Yards	77 – 776 Yards
Fumbles – Lost	7 – 1	11 – 5
Opponent Fumbles — Lost	11 - 6	13 – 8
Interceptions Caught	5	7
Interceptions Thrown	11	3
TURNOVER MARGIN	-1	+1



No. 1 GEORGIA 34, No. 14 CLEMSON 3 Aug. 31, 2024 • Mercedes-Benz Stadium • Atlanta

ATLANTA, Ga. — Led by a stifling performance from its defense, the top-ranked Georgia football team opened its 2024 season Saturday with a dominant 34-3 win over No. 14 Clemson in the Aflac Kickoff Game in front of a sellout crowd of 78,827 inside Mercedes-Benz Stadium and a national audience on ABC.

The Bulldogs (1-0) were leading 20-3 in the fourth quarter when quarterback Carson Beck hit sophomore wide receiver London Humphreys for a 40-yard touchdown to lift much of the crowd of 78,827 to its feet and blow the game open with 9:57 remaining. Beck finished 23 of 33 passing for 278 yards and two touchdowns, the Georgia offense racked up 447 yards, and the Bulldog defense, which got an interception from safety Malaki Starks in the fourth quarter, held the Tigers (0-1) to just 188 yards.

The Bulldogs opened their season with a win for the 11th year in a row. In 2021, the Bulldogs pulled out a 10-3 win over the Tigers in Charlotte, N.C., to open the season. Not unlike that defense-dominated matchup, neither offense got much going early in this year's meeting, and the game was scoreless after the opening quarter. In the second, Georgia's offense continued what became a methodical, 12-play drive that ended with a 30-yard Peyton Woodring field goal and a 3-0 lead.

Later in the second, Woodring blasted a career-long 55-yard field goal to make it 6-0 Georgia with 4:16 to play in the quarter.

Georgia got the ball to start the second half and quickly went to work. Receiver Arian Smith ran the ball for seven yards on first down and then had a 32-yard reception on the next play. Wideout Dillon Bell ran for 27 yards up the left side, and soon after, Beck hit receiver Colbie Young for a seven-yard touchdown and a 13-0 lead with 12:01 to play in the third.

Clemson put together its best drive on the ensuing possession and had a first down at the Georgia 7. But the Bulldogs held the Tigers to a 26-yard Nolan Hauser field goal that cut the Georgia lead to 13-3 with 6:34 to go in the third quarter.

The Bulldogs responded with another touchdown drive. This one began with a short pass from Beck to tailback Nate Frazier that led to a 24yard gain — and ended with a 1-yard Frazier run for the score and a 20-3 lead with 3:15 remaining in the quarter. Georgia also got a 23-yard completion from Beck to wideout London Humphrey on third-and-10 to keep the drive going.

Early in the fourth, Beck found Humphrey for the 40-yard score that made it 27-3. Later in the period, after Starks' interception, Cash Jones ran the ball in from the 15 to push the lead to 34-3. Linebacker Jalon Walker led the defense with six tackles, including 1.5 sacks.

Coach Kirby Smart said...

"Anytime you play in Atlanta in this facility and it's part of a title-sponsor game where you're playing another top-15, top-20 (team), to me it feels like a playoff game. It's a great way to try to assess where you are as a team."



Freshman Nate Frazier ran for 83 yards and scored on a 1-yard run.

SCORING SUMMARY

Clemson (0-1)	0	0	3	0	=	3
Georgia (1-0)	0	6	14	14	=	34

UGA - Woodring 30 field goal, 8:49, 2Q

UGA - Woodring 55 field goal, 4:16, 2Q

UGA - Young 7 pass from Beck (Woodring kick), 12:01, 3Q

CLEM - Hauser 26 field goal, 6:34, 3Q

UGA - Frazier 1 run (Woodring kick), 3:15, 3Q

UGA - Humphreys 40 pass from Beck (Woodring kick), 9:57, 4Q

UGA - Jones 15 rush (Woodring kick), 6:09, 4Q

Weather: Indoors

GAME STATISTICS

			(CLEM	UGA
First Downs				13	19
Rushing: AttYards				23-46	27-169
Passing: CompAttYds-I	nt		18-29-	142-1	
23-33-278-0					
Total Plays-Total Net Yards	5		5	2-188	60-447
Fumbles: Number-Lost				0-0	0-0
Penalties: Number-Yards				3-15	7-70
Punts: Number-Yards (Avg	g.)		7-302	(43.1) 4-1	92 (48.0)
Kickoff Returns: Number-Y	ards (Avg	g.)	1-1	9 (19)	0-0 (0)
Time of Possession				27:18	32:42
Third Down Conversions			4	of 13	4 of 11
Fourth Down Conversions				0 of 1	0-0
Sacks By: Number-Yards				1-4	2-14
INDI	/IDU/	AL LE	ADEF	25	
Rushing	Att.	Yds.	TD	Long	
CLEM - Phil Mafah	16	59	0	9	
UGA - Nate Frazier	11	82	1	40	
Passing	Cmp.	Att.	Yds.	TD	
CLEM - Cade Klubnik	18	29	142	0	
UGA - Carson Beck	23	33	278	2	
Receiving	Rec.	Yds.	TD	Long	
CLEM - Antonio Williams	6	76	0	36	
UGA - Arian Smith	5	56	0	32	
Punting	No.	Yds.	Avg.	Long	
CLEM - Aidan Swanson	7	302	43.1	54	
UGA - Brett Thorson	4	192	48.0	57	
Tackles	UT	AT	Tot.		
CLEM - Wade Woodaz	7	1	8		
UGA - Jalon Walker	3	3	6		

- With the win, Georgia has won 11 straight season-openers and 40 consecutive regular-season games, a run that began in 2020. The Bulldogs have won 47 of their last 49 games.
- Linebacker Jalon Walker's six tackles led a group of 13 Bulldogs with at least two stops. Walker also led the defense with 1.5 sacks, while linebacker Mykel Williams had a team-high 2.0 tackles for loss.
- Malaki Starks' leaping fourth-quarter interception was the sixth of his career and looked almost exactly like his interception against Oregon in the 2021 Aflac Kickoff Game at Mercedes-Benz Stadium.
- Arian Smith led a large group of pass-catchers with a career-high five receptions for 56 yards. Nine different Bulldogs had at least one catch and eight caught at least two.
- Running back Brandon Robinson, in his first game since the 2022 College Football Playoff National Championship Game on Jan. 9, 2023, got the start in the backfield for Georgia. Robinson suffered a season-ending ruptured patella tendon less than two weeks before the 2023 opener. In his return, Robinson had seven carries for 12 yards.
- The captains for the Clemson game were quarterback Carson Beck, offensive lineman Tate Ratledge, Starks and Williams. All four were among Georgia's conference-leading 15 preseason All-SEC selections.
- Former Georgia coach Mark Richt gave the invocation on the field prior to kickoff Saturday, while legendary kicker Kevin Butler was the Bulldogs' honorary captain.

No. 1 GEORGIA 48, TENNESSEE TECH 3 Sept. 7, 2024 • Dooley Field at Sanford Stadium • Athens

ATHENS, Ga. — Led by five touchdown passes from quarterback Carson Beck, the top-ranked Georgia football team earned its 26th consecutive win at Sanford Stadium on Saturday, routing Tennessee Tech 48-3 in the Bulldogs' home opener. The victory, in front of a crowd of 93,033 and a national audience on SEC Network+.

Beck completed his first 11 passes, for 111 yards, and threw three touchdown passes in the first half. Beck sat out much of the second half after the game was a runaway, ending up 18 of 25 passing for 242 yards and five touchdowns. Beck is the eighth Georgia passer to throw five TD passes in a game.

While the Georgia (2-0) offense piled up 498 yards, averaging 8.2 yards per play, the Bulldog defense held the Golden Eagles (0-2) to 134 yards of total offense and just 2.8 yards per play. Tech's only points came on a 32-yard field goal on the game's final play.

On Tech's first play from scrimmage, the Golden Eagles were stopped for a four-yard loss. The first time a Georgia player got his hands on the ball was when Anthony Evans III returned the Golden Eagles' first punt, going 46 yards down to the Tech 22-yard line. On the Bulldogs' first offensive play, Beck hit wide receiver Dillon Bell on the left edge of the end zone for a touchdown and a 7-0 lead less than three minutes into the game.

After the Bulldog defense forced another punt, the Georgia offense kept rolling. On third-and-11 at the UGA 41, Beck hit Oscar Delp for 13 yards. On the next play, Beck hit Dominic Lovett for 12, followed by a 14-yard completion to Arian Smith. A short pass to Brandon Robinson on the next play resulted in a 14-yard gain, and on first-and-goal at the 6, Beck connected with Colbie Young for a six-yard touchdown and a 14-0 lead.

The Bulldogs later got a 27-yard Peyton Woodring to push their lead to 17-0 with 11:45 to play in the half. And just before halftime, Georgia took a 24-0 lead after Beck hit Lovett for a 10-yard touchdown.

Georgia got the ball to open the second half, and soon another Beck pass was in the air for a touchdown. This time, on first down at the 50, Beck lofted one deep to Smith for the 50-yard score and a 31-0 lead.

Tech fumbled on its next drive, the game's first turnover, and safety Dan Jackson recovered the loose ball at the 27. Soon after, following a penalty, Beck lofted an easy pass to an open Lawson Luckie on the left side for a 37-yard touchdown and a 37-0 lead.

Gunner Stockton took over at quarterback midway through the third quarter and led the Bulldogs on another touchdown drive, with Branson Robinson scoring on a 13-yard rush. Stockton finished the game 10 of 12 passing for 90 yards. Woodring kicked a 32-yard field goal with 3:07 remaining in the game to make it 48-0 Bulldogs.

Coach Kirby Smart said...

"It's awesome being home. Every time you walk into Sanford Stadium and see it packed — I give our fans credit, they were in the heat, they fought the heat and came and were loud, especially early. I think it was good entertainment; we scored on that first play on offense and got things rolling in the first half. I was proud of our fans."



Carson Beck threw five touchdown passes against Tennessee Tech.

SCORING SUMMARY

Tennessee Tech (0-2)	0	0	0	3	=	3
Georgia (2-0)	14	10	21	3	=	48

UGA - Bell 22 pass from Beck (Woodring kick), 12:27, 1Q

UGA - Young 6 pass from Beck (Woodring kick),6:37,1Q

UGA - Woodring 27 field goal, 11:45, 2Q

UGA - Lovett 10 pass from Beck (Woodring kick), 1:11, 2Q

UGA - Smith 50 pass from Beck (Woodring kick), 12:54, 3Q

UGA - Robinson 13 rush (Woodring kick), 6:46, 3Q

UGA - Woodring 32 field goal, 3:09, 4Q

TECH - Olsen 32 field goal, 0:00, 4Q

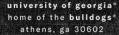
Weather: Sunny, 86 degrees, wind 4 W

GAME STATISTICS

	TECH	UGA
First Downs	9	27
Rushing: AttYards	40-116	24-166
Passing: CompAttYds-Int	5-8-18-0	28-37-332-0
Total Plays-Total Net Yards	48-134	61-498
Fumbles: Number-Lost	2-1	0-0
Penalties: Number-Yards	5-51	8-85
Punts: Number-Yards (Avg.)	8-315 (39.4)	1-55 (55.0)
Kickoff Returns: Number-Yards (Ave	g.) 0-0 (0)	0-0 (0)
Time of Possession	28:35	31:25
Third Down Conversions	3 of 12	4 of 9
Fourth Down Conversions	1 of 1	1 of 2
Sacks By: Number-Yards	1-7	3-23

INDI	VIDU	AL LE	ADER	25
Rushing	Att.	Yds.	TD	Long
TECH - Aidan Littles	6	45	0	26
UGA - Trevor Etienne	5	78	0	45
Passing	Cmp.	Att.	Yds.	TD
TECH - Jordyn Potts	5	8	18	0
UGA - Carson Beck	18	25	242	5
Receiving	Rec.	Yds.	TD	Long
TECH - Tremel Jones	2	5	0	9
UGA - Arian Smith	4	73	1	50
Punting	No.	Yds.	Avg.	Long
TECH - Spencer Ashby	8	315	39.4	46
UGA - Brett Thorson	1	55	55.0	55
Tackles	UT	AT	Tot.	
TECH - Kalvyn Crummie	4	2	6	
UGA - CJ Allen	3	2	5	

- The win was Georgia's 26th in a row at Sanford Stadium and the Bulldogs' 41st straight regular-season victory — both are the most in program history and are the longest active streaks among all FBS teams. Georgia has now won 48 of its last 50 games.
- Georgia's 2024 senior class is now 44-2, including a 38-0 record in the regular season. This year's seniors are chasing the all-time mark set by the Class of 2023, which went 50-4 overall, won two national titles, an SEC crown, and went 6-0 in bowl/CFP games.
- In his first appearance as a Bulldog, running back Trevor Etienne rushed for 78 yards on five carries, including a 45-yarder, and caught two passes for 14 yards. As a group, Georgia's backs rushed for 166 yards on 24 attempts.
- This was Georgia's third win over Tennessee Tech in three meetings. The Bulldogs won 67-0 in 1943 and 38-0 in 2009.
- During a timeout in the opening quarter, longtime Georgia Director of Sports Communications Claude Felton, who retired in January after 45 years on the job, was recognized on the field. Saturday also marked the debut of the Dooley Field at Sanford Stadium Press Box, which has a floor honoring Felton and one honoring his predecessor, Dan Magill.
- The captains were offensive lineman Xavier Truss, running back Cash Jones, nose guard Nazir Stackhouse and linebacker Chaz Chambliss.
 The Bulldogs won the toss and elected to defer to the second half.



No. 1 GEORGIA 13, KENTUCKY 12 Sept. 14, 2024 • Kroger Field • Lexington, Ky.

LEXINGTON, Ky. — The top-ranked Georgia football team scratched and clawed its way to a 13-12 win over Kentucky in the Bulldogs' SEC opener Saturday night in front of a crowd of 61,663 at Kroger Field and a national television audience on ABC. Down 9-3 in the third quarter of a game dominated by the defenses, the Bulldogs got a 30-yard Peyton Woodring field goal and a three-yard Branson Robinson touchdown to take the lead for good.

The win is Georgia's 42nd in a row during the regular season, 28th straight in SEC regular-season games, and the program's 15th straight over Kentucky. Georgia had just 63 yards of offense in the first half before finding some rhythm and hitting some big plays in the second to finish with 262.

Georgia's defense held Kentucky to 284 yards, 3.9 yards per play, and forced a turnover that led to a Bulldog field goal. Cornerback Daylen Everette led the defense with eight tackles, including six solo. Eleven Bulldogs had at least four stops.

Kentucky took a 3-0 lead on a school-record 55-yard Alex Raynor field goal with 2:45 left in the opening quarter. The field goal marked the first first-half points that the Bulldogs had allowed this season.

In the second quarter, consecutive 15-yard penalties on Georgia's defense, plus a 15-yard Brock Vandagriff run on third-and-12, put the Wildcats in Georgia territory. A Tyrion Ingram-Dawkins sack led to a six-yard loss. On the next play, Raylen Wilson sacked and stripped Vandagriff, and Damon Wilson II recovered the ball for Georgia at the Kentucky 23.

The turnover led to a 34-yard Woodring field goal, tying the game 3-3 with 3:48 to play in the half. The Wildcats answered with a drive inside the Georgia 20 and another Raynor field goal, this one a 32-yarder that put Kentucky ahead 6-3 at the half.

The Wildcats got the ball to start the second half and drove down to the Bulldog 22 before having to settle for a 40-yard Raynor field goal that pushed the Kentucky lead to 9-3.


Georgia's offense had its best drive of the game on the ensuing possession, with Beck completing a 33-yard pass to Lovett, followed soon after by a 20-yard completion to Dillon Bell. However, the Bulldogs eventually had to settle for a 30-yard Woodring field goal.

The Bulldog defense forced a three-and-out on Kentucky's next drive, and the offense took over at the Georgia 32. Trevor Etienne touched the ball on five straight plays on the drive, resulting in 49 yards, and Robinson ran the ball in from the 3 for a touchdown and the Bulldogs' first lead of the game, 13-9, with 12:20 to play.

Kentucky answered with an 11-play drive that resulted in a 51-yard Raynor field goal, cutting the Bulldog lead to 13-12 with 8:01 remaining. Neither team was able to produce any points after that.

Coach Kirby Smart said...

"I don't know that we can rest and recover (next week). I mean, that's what people think bye weeks mean. We've got to find a way to improve and get better. You know, we were really beat up coming into this game, specifically at one position (defensive line), and it was a really tough week for us."



Damon Wilson II recovered a fumble in the second quarter of the Bulldogs' 15th straight win over Kentucky. (Conor Dillon/UGAAA)

SCORING SUMMARY

Georgia (3-0, 1-0)	0	3	3	7	=	13
Kentucky (1-2, 0-2)	3	3	3	3	=	12

UK - Raynor 55 field goal, 2:45, 1Q UGA - Woodring 34 field goal, 3:48, 2Q UK - Raynor 32 field goal, :05, 2Q UK - Raynor 40 field goal, 9:03, 3Q UGA - Woodring 30 field goal, 3:52, 3Q UGA - Robinson 3 rush (Woodring kick), 12:20, 4Q UK - Raynor 51 field goall, 8:01, 4Q

Weather: 79 degrees, clear, wind East 6 mph

GAME STATISTICS

	UGA	UK
First Downs	12	23
Rushing: AttYards	30-102	45-170
Passing: CompAttYds-Int	15-24-160-0	14-27-114-0
Total Plays-Total Net Yards	54-262	73-284
Fumbles: Number-Lost	3-0	3-1
Penalties: Number-Yards	9-85	4-23
Punts: Number-Yards (Avg.)	6-297 (49.5)	4-154 (38.5)
Kickoff Returns: Number-Yards (A	Avg.) 0-0 (0)	1-17 (17.0)
Time of Possession	24:58	35:02
Third Down Conversions	5-13	9-16
Fourth Down Conversions	0-0	0-0
Sacks By: Number-Yards	3-42	0-0

INDIA	/IDU	AL LE	ADER	15
Rushing	Att.	Yds.	TD	Long
UGA - Trevor Etienne	19	79	0	17
UK - D. Sumo-Karngbaye	22	98	0	12
Passing	Cmp.	Att.	Yds.	TD
UGA - Carson Beck	15	24	160	0
UK - Brock Vandagriff	14	27	114	0
Receiving	Rec.	Yds.	TD	Long
UGA - Dominic Lovett	6	89	0	33
UK - Barion Brown	3	34	0	18
Punting	No.	Yds.	Avg.	Long
UGA - Brett Thorson	6	297	49.5	58
UK - Wilson Berry	4	154	38.5	41
Tackles	UT	AT	Tot.	
UGA - Daylen Everette	6	2	8	
UK - Zion Childress	5	1	6	

- The Bulldogs were held to three first downs and 63 total yards in the first half, their lowest yardage output in an opening half since 2009. The offense produced some big plays (and 199 yards) in the second half, including a pair of 33-yard completions to Dominic Lovett. Lovett led all receivers with six catches for 89 yards.
- Facing off against his former (and hometown) team, Kentucky quarterback Brock Vandagriff threw for 114 yards and ran for 26. Georgia sacked Vandagriff three times and forced a fumble on two of them, one of which the Bulldogs recovered and led to a field goal in the second quarter.
- Eight Bulldogs had at least five tackles, led by cornerback Daylen Everett and safety Malaki Starks with eight each. Georgia's defense has yet to allow a touchdown through three games.
- After punting a total of five times in Georgia's first two games, Brett Thorson punted six times against Kentucky. He averaged 49.5 yards per boot, with a long a 58. Seven of Thorson's 11 punts this season have been downed inside the opponent's 20-yard line.
- Not only has Georgia won 15 straight games against Kentucky, the Bulldogs have also won eight in a row in the Wildcats' stadium. Georgia is 22-4 all-time at Kroger Field.
- The captains against Kentucky were linebacker Smael Mondon Jr., safety Malaki Starks, running back Trevor Etienne and offensive lineman Tate Ratledge. Kentucky won the toss and deferred to the second half.

No. 4 ALABAMA 41, No. 2 GEORGIA 34 Sept. 28, 2024 • Bryant-Denny Stadium • Tuscaloosa, Ala.

TUSCALOOSA, Ala. — The No. 2-ranked Georgia football team suffered its first regular-season defeat since 2020 on Saturday night, falling 41-34 to No. 4 Alabama in a wild game in front of a crowd of 100,077 at Bryant-Denny Stadium and a national audience on ABC.

The Crimson Tide jumped out in front early with three first-quarter touchdowns, forcing the Bulldogs to play catch-up. Despite outscoring the Tide 27-11 in the second half, and briefly taking the lead late in the fourth quarter, the Bulldogs came up short in the end.

In a game with more than 1,000 yards of offense, Alabama finished with 547, while Georgia gained 519. Georgia's defense had allowed just 18 points on six field goals coming into the game, and the offense had zero turnovers through three games before committing four Saturday.

Quarterback Jalen Milroe scored on a seven-yard run for a Tide 7-0 lead with 10:11 left in the first quarter. Alabama went ahead 14-0 on a Milroe 16-yard touchdown pass to Jamarion Miller.

The Bulldogs' next drive ended when Domani Jackson intercepted a Carson Beck pass in Georgia territory and returned it to the UGA 22. Three plays later, Germie Bernard ran for a seven-yard touchdown and a 21-0 lead. Alabama scored again on its next drive when Milroe got free on fourth-and-1 and ran 36 yards for the touchdown and a 28-0 lead.

The Bulldog offense got going on its next possession, scoring on Trevor Etienne's seven-yard run to cut the lead to 28-7 with 6:43 left in the half. Alabama's final points of the half came on a safety, pushing the lead to 30-7 at halftime.

The Bulldogs cut Alabama's lead to 30-15 with 5:06 left in the third on a 12-yard touchdown catch by Arian Smith. Georgia converted two fourthdown plays on the drive and drew a penalty on Alabama on a third attempt. Beck hit Lawson Luckie in the end zone to convert the two-point attempt.

Alabama's Graham Nicholson kicked a 28-yard field goal with 1:23 to play in the third to push the Tide's lead to 33-15. Georgia cut the lead to 33-21 with 9:46 left in the game when Beck hit Luckie for an eight-yard touchdown.

Two big completions got the Bulldogs to the Tide 1 on their next drive. Beck connected with Cash Jones for a 30-yard gain, followed immediately by a 47-yard strike to Smith. Two plays later, Dillon Bell ran the ball in for a three-yard touchdown, trimming Alabama's lead to 33-27 with 5:39 to go.

Georgia's defense forced Alabama to punt on its next drive and the Bulldogs got the ball back at their 33 with a chance for the lead with 2:42 remaining. And on the first play, Beck hit Bell down the middle for a 67-yard touchdown to take a 34-33 lead with 2:31 remaining.

But the lead was short-lived. On the first play of Alabama's ensuing drive, Milroe connected with Ryan Williams for a 75-yard touchdown, and a successful two-point conversion made it 41-34 Tide with 2:18 to play.

Georgia had one last possession and drove into Alabama territory. On fourth-and-8 at the Tide 34, Beck hit Luckie for 14 yards to the 22. Beck's next pass was intercepted in the end zone with 43 seconds left.

Coach Kirby Smart said...

"In the second half, we played some tighter coverage. We made some stops. We possessed the ball on offense. When you make stops, you give yourself a chance."



Dan Jackson had a career-high 10 tackles and an interception.

SCORING SUMMARY

Georgia (3-1, 1-1)	0	7	8	19	=	34
Alabama (4-0, 1-0)	21	9	3	8	=	41

BAMA - Milroe 7 rush (Nicholson kick), 10:11, 1Q

BAMA - Miller 16 pass from Milroe (Nicholson kick), 4:39, 1Q

BAMA - Bernard 7 rush (Nicholson kick), 2:21, 1Q

BAMA - Milroe 36 rush (Nicholson kick), 12:24, 2Q

UGA - Etienne 7 rush (Woodring kick), 6:43, 2Q

BAMA - Safety, 1:39, 2Q

UGA - Smith 12 pass from Beck (Luckie pass from Beck), 5:06, 3Q

BAMA - Nicholson 28 field goal, 1:23, 3Q

UGA - Luckie 8 pass from Beck (pass failed), 9:46, 4Q

UGA - Bell 3 rush (Woodring kick), 5:39, 4Q

UGA - Bell 67 pass from Beck (run failed), 2:31, 4Q

BAMA - Williams 75 pass from Milroe (Bernard pass from Milroe), 2:18, 4Q

Weather: 71 degrees, clear and calm

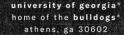
GAME STATISTICS

	UGA	BAMA
First Downs	25	21
Rushing: AttYards	26-80	32-173
Passing: CompAttYds-Int	27-50-439-3	27-33-374-1
Total Plays-Total Net Yards	76-519	65-547
Fumbles: Number-Lost	3-1	1-0
Penalties: Number-Yards	6-50	10-90
Punts: Number-Yards (Avg.)	3-140 (46.7)	5-217 (43.4)
Kickoff Returns: Number-Yards (Av	/g.) 3-69 (23.0)	4-54 (13.5)
Time of Possession	27:26	32:34
Third Down Conversions	3 of 15	3 of 11
Fourth Down Conversions	5 of 5	1 of 2
Sacks By: Number-Yards	0-0	3-22

INDIVIDUAL LEADERS

			ADEL	
Rushing	Att.	Yds.	TD	Long
UGA - Trevor Etienne	12	55	1	12
BAMA - Jalen Milroe	16	117	2	36
Passing	Cmp.	Att.	Yds.	TD
UGA - Carson Beck	27	50	439	3
BAMA - Jalen Milroe	27	33	374	2
Receiving	Rec.	Yds.	TD	Long
UGA - Arian Smith	6	132	1	47
BAMA - Ryan Williams	6	177	1	75
Punting	No.	Yds.	Avg.	Long
UGA - Brett Thorson	3	140	46.7	56
BAMA - James Burnip	5	217	43.4	48
Tackles	UT	AT	Tot.	
UGA - Dan Jackson	6	4	10	
BAMA - Deontae Lawson	7	3	10	

- The loss snapped a run of 42 consecutive regular-season wins, as well as 28 straight in SEC regular-season games, for the Bulldogs. Georgia's last regular-season loss came against Florida on Nov. 7, 2020. The game was the first regular-season loss for Georgia's 2024 senior class, which is now 45-3 overall and 39-1 in the regular season.
- After getting behind 28-0 and trailing 30-7 at halftime, the Bulldogs outscored Alabama 27-11 in the second half.
- Georgia and Alabama combined for more than 1,000 yards of offense, with the Tide gaining 547 and Georgia getting 519 after being held to just 153 in the first half.
- The Bulldogs had two receivers finish with at least 100 yards: Arian Smith caught six passes for a career-high 132 and Dillon Bell had five receptions for a career-high 100.
- Six Georgia defenders had at least five tackles, led by Dan Jackson's career-high 10 and Malaki Starks' eight. Jackson also intercepted the third pass of his career.
- The captains for the game were quarterback Carson Beck, running back Trevor Etienne, linebacker Jalon Walker and safety Malaki Starks. Georgia won the toss and deferred to the second half.



No. 5 GEORGIA 31, AUBURN 13 Oct. 5, 2024 • Dooley Field at Sanford Stadium • Athens

ATHENS, Ga. — Trevor Etienne rushed for two touchdowns, Carson Beck threw for two more, and the No. 5-ranked Georgia football team earned its eighth straight win over Auburn, 31-13, in front of a sellout, homecoming crowd of 93,033 at Sanford Stadium and a national audience on ABC.

Georgia finished with 381 yards, while the Tigers gained 337. Georgia now leads the all-time series with Auburn 65-56-8. Beck completed 23 of 29 passes for 240 yards and the two touchdowns, while Etienne did it all, rushing 16 times for 88 yards and the two TDs and catching six passes for 36. Defensive end Tyrion Ingram-Dawkins had a pair of sacks to help pace the strong showing from the defense.

The Bulldog offense got the scoring started with an 11-play, 75-yard drive that ended with an Etienne two-yard rush up the middle for a touchdown and a 7-0 lead with 6:24 remaining in the first quarter. Etienne had three rushes and two receptions on the drive, including a nine-yarder on a screen pass down to the 1-yard line.

The Tigers drove deep into Georgia territory on their next possession and had a first down at the 12. On third-and-6 at the 8, defensive end Mykel Williams tackled Thorne for a 1-yard loss. Auburn's Towns McGough kicked a 27-yard field goal to cut the Georgia lead to 7-3.

The second quarter was scoreless until the Bulldogs got the ball back with 1:02 on the clock. On first down at the Auburn 49, Beck hit Dominic Lovett for eight yards, followed by a one-yard completion to Etienne. On the next play, Etienne got loose on the right side for a 23-yard gain to the Tiger 17. Two plays later, Beck found Lovett on the left hash for an 11-yard touchdown, and a 14-3 lead.

Auburn managed to complete a couple of passes to get into field-goal range before halftime, and McGough's 54-yard attempt as time expired was blocked by safety Dan Jackson.

With 9:45 left in the third, Tigers running back Jarquez Hunter got free around the right side and went 38 yards for a touchdown, cutting the UGA lead to 14-10. But the game got no closer.

Georgia ran the ball on nine of 12 plays on the ensuing drive and scored a touchdown on Etienne's one-yard plunge. The back's second TD of the game pushed the Bulldogs' lead to 21-10 with 3:50 to play in the third.

Auburn got aggressive on its next possession and went for it on fourth and-1 at its 44-yard line. A Thorne run play was blown up from the start and linebacker Raylen Wilson got the tackle for a loss of four at the 40. Georgia took advantage of the great field position and later scored on a three-yard pass from Beck to Bell, making it a 28-10 game with 12:34 remaining.

The Tigers cut the lead to 28-13 with 7:38 left on McGough's 26-yard field goal. Auburn had a first-and-goal at the 10 but the Bulldog defense kept them out of the end zone. Kicker Peyton Woodring added a bit of insurance with a 47-yard field goal with 1:50 to make it 31-13.

Coach Kirby Smart said...

"I thought the run game was good for us. I thought we were really close to hitting those explosives, and I feel like we left more out there. We have good backs. ... A couple of those times I thought we could cash them in, but we did make a lot of plays in the run game."



Dillon Bell (86) caught a 3-yard touchdown in the fourth quarter.

SCORING SUMMARY

Auburn (2-4, 0-3)	3	0	7	3	=	13
Georgia (4-1, 2-1)	7	7	7	10	=	31

- UGA Etienne 2 rush (Woodring kick), 6:24, 1Q
- AUB McGough 27 field goal, :56, 1Q

UGA - Lovett 11 pass from Beck (Woodring kick), :17, 2Q

AUB - Hunter 38 rush (McGough kick), 9:45, 3Q

UGA - Etienne 1 rush (Woodring kick),3:50, 3Q

UGA - Bell 3 pass from Beck (Woodring kick), 12:34, 4Q

AUB - McGough 26 field goal, 7:38, 4Q

UGA - Woodring 47 field goal, 1:50, 4Q

Weather: 82 degrees, sunny, wind 7 mph NE

GAME STATISTICS

	AUB	UGA
First Downs	18	21
Rushing: AttYards	31-137	37-141
Passing: CompAttYds-Int	16-27-200-0	23-29-240-0
Total Plays-Total Net Yards	58-337	66-381
Fumbles: Number-Lost	0-0	0-0
Penalties: Number-Yards	5-25	7-85
Punts: Number-Yards (Avg.)	3-119 (39.7)	3-127 (42.3)
Kickoff Returns: Number-Yards (A	vg.)5-102 (20.4)	2-25 (12.5)
Time of Possession	28:32	31:28
Third Down Conversions	4 of 13	7 of 13
Fourth Down Conversions	1 of 3	2 of 2
Sacks By: Number-Yards	2-16	3-19

INDI	VIDU	AL LE	ADER	15
Rushing	Att.	Yds.	TD	Long
AUB - Jarquez Hunter	13	91	1	38
UGA - Trevor Etienne	16	88	2	23
Passing	Cmp.	Att.	Yds.	TD
AUB - Payton Thorne	16	27	200	0
UGA - Carson Beck	23	29	240	2
Receiving	Rec.	Yds.	TD	Long
AUB - K. Lambert-Smith	7	95	0	23
UGA - Trevor Etienne	6	36	0	9
Punting	No.	Yds.	Avg.	Long
AUB - Oscar Chapman	3	119	39.7	46
UGA - Brett Thorson	3	127	42.3	44
Tackles	UT	AT	Tot.	
AUB - Dorian Mausi	6	2	8	
UGA - Dan Jackson	7	0	7	

- Trevor Etienne led the Bulldogs in rushing and receptions. On the ground, the running back had 16 carries for 88 yards and two touchdowns. Through the air, he caught six passes for 36 yards.
- Twenty Bulldogs had at least one tackle, including seven with three or more stops each. Safeties Dan Jackson and Malaki Starks led the way with seven and six, respectively. Jackson also blocked a 54-yard fieldgoal attempt on the final play of the first half. Georgia's defense held Auburn to a season-low 13 points.
- Saturday's win extended the Bulldogs run of consective wins between the hedges to 27 games, the longest streak in the FBS. It was also Georgia's eighth win in a row over the Tigers.
- With 1:50 to play in the game, kicker Peyton Woodring connected on a 47-yard field goal. The sophomore is 7-for-7 on field-goal attempts this season.
- The Bulldogs had one first-time starter against Auburn, redshirt sophomore center Drew Bobo, the son of John and Alice Sands Offensive Coordinator Mike Bobo.
- Defensive end Tyrion Ingam-Dawkins got the defense off to a good start with a five-yard sack on Auburn's first offensive play. He added another sack later in the first quarter.
- Georgia's captains against Auburn were linebacker CJ Allen, Jackson, offensive lineman Earnest Greene III and wide receiver Dillon Bell. Georgia won the toss and elected to defer to the second half.

No. 5 GEORGIA 41, MISS STATE 31 Oct. 12, 2024 • Dooley Field at Sanford Stadium • Athens

ATHENS, Ga. — Fifth-ranked Georgia amassed 605 yards of offense in a 41-31 win over Mississippi State in front of a sellout crowd of 93,033 at Sanford Stadium and a national audience on SEC Network.

Quarterback Carson Beck threw for a career-high 459 yards and three touchdowns, completing passes to 11 different receivers. Five different Bulldogs caught four or more passes; wideout Arian Smith had five for a career-high 134 yards and a touchdown.

On Georgia's second offensive play, a Beck pass was tipped and intercepted by cornerback Brice Pollock at the UGA 26-yard line. State's Kyle Ferrie later kicked a 47-yard field goal to put MSU ahead 3-0.

Georgia answered with a 10-play drive that ended with a 45-yard Peyton Woodring field goal to tie the game. Woodring later added a 32-yarder in the second quarter.

After the defense got another quick stop — State had a total of seven yards after three possessions — Georgia's offense drove 81 yards for the game's first touchdown. Branson Robinson put Georgia up 10-3 with a 5-yard run with 2:13 left in the quarter.

State cut the lead to 13-10 on a 24-yard touchdown pass from Michael Van Buren Jr. to Kelly Akharaiyi. Georgia produced some big plays of its own on the ensuing possession, and Beck hit Dillon Bell in the back of the end zone for a 31-yard score and a 20-10 lead.

Later in the second, Beck found Smith down the left hash for a 55-yard gain to the MSU 25. A few plays later, running back Cash Jones caught a direct snap in the backfield, handed the ball off to Beck, and the quarterback then lofted a pass to tight end Oscar Delp for a 17-yard gain to the 1. Tight end Lawson Luckie caught a 1-yard TD pass for a 27-10 lead.

Safety KJ Bolden picked off the first pass of his career on State's final drive of the half, giving UGA the ball at its 19 with 27 seconds left. Woodring attempted a 55-yard field goal as time expired but was wide left.

During the Bulldogs' first drive of the third, Beck hit tight end Ben Yurosek up the left side for a 29-yard gain, and on the next play, Beck found Smith for a 42-yard touchdown and a 34-10 lead.

State answered with a 19-yard rushing touchdown by Johnnie Daniels, cutting Georgia's lead to 34-17 with 8:27 left in the third. After another Beck interception, Van Buren hit running back Davon Booth for a touchdown on fourth-and-goal from the 2.

At the end of the 16-play, 81-yard drive that took 7:26 off the clock, running back Trevor Etienne plowed into the end zone from the 1 to give Georgia a 41-24 lead with 3:33 to play. Beck's 36th completion of the game, a 21-yarder to Bell on the left side to the MSU 4, gave the quarterback a new career-high in passing yardage and tied the school single-game record for completions.

State's final touchdown was a 35-yard completion to Akharaiyi with 1:47 remaining that made it a 41-31 game.

Coach Kirby Smart said...

"We started fast and did some good things. ... I thought we gave them 14 points on defense, and if you take those 14 points away, I feel pretty good about the game. But we absolutely just handed them 14."



Branson Robinson scored on a 5-yard run in the second quarter.

SCORING SUMMARY

Mississippi St. (1-5, 0	-3) 3	7	14	7	=	31
Georgia (5-1, 3-1)	10	17	7	7	=	41

MSU - Ferrie 47 field goal, 12:05, 1Q

UGA - Woodring 45 field goal,7:09, 1Q

UGA - Robinson 5 rush (Woodring kick), 2:13, 1Q

UGA - Woodring 32 field goal, 10:51, 2Q

MSU - Akharaiyi 24 pass from Van Buren (Ferrie kick), 8:46, 2Q

UGA - Bell 31 pass from Beck (Woodring kick), 6:32, 2Q

UGA - Luckie 1 pass from Beck (Woodring kick), 1:56, 2Q

MSU - Daniels 19 rush (Ferrie kick), 8:27, 3Q

MSU - Booth 2 pass from Van Buren (Ferrie kick), 2:40, 3Q

UGA - Etienne 1 rush (Woodring kick), 3:33, 4Q MSU - Akharaiyi 35 pass from Van Buren (Ferrie kick), xx, 4Q

Weather: Sunny, 77 degrees, wind 3 west


GAME STATISTICS

	MSU	UGA			
First Downs	17	28			
Rushing: AttYards	26-79	29-146			
Passing: CompAttYds-Int	20-37-306-1	36-48-459-2			
Total Plays-Total Net Yards	63-385	77-605			
Fumbles: Number-Lost	0-0	1-0			
Penalties: Number-Yards	8-65	5-54			
Punts: Number-Yards (Avg.)	5-223 (44.6)	1-36 (36.0)			
Kickoff Returns: Number-Yards (Avg	J.) 0-0	0-0			
Time of Possession	26:22	33:38			
Third Down Conversions	2-12	5-11			
Fourth Down Conversions	3-3	2-2			
Sacks By: Number-Yards	0-0	0-0			

INDIVIDUAL LEADERS

Rushing	Att.	Yds.	TD	Long
MSU - Davon Booth	10	32	0	18
UGA - Anthony Evans	1	52	0	52
Passing	Cmp.	Att.	Yds.	TD
MSU - Michael Van Buren	20	37	306	3
UGA - Carson Beck	36	48	459	3
Receiving	Rec.	Yds.	TD	Long
MSU - Kevin Coleman Jr.	8	103	0	42
UGA - Arian Smith	5	134	1	55
Punting	No.	Yds.	Avg.	Long
MSU - Nick Barr-Mira	5	223	44.6	56
UGA - Brett Thorson	1	36	36.0	36
Tackles	UT	AT	Tot.	
MSU - Stone Blanton	8	1	9	
UGA - Malaki Starks	7	0	7	

- With the win, Georgia extended its school-record win streak on Dooley Field to 28 games. The Bulldogs haven't lost between the hedges since 2019.
- Not only did Carson Beck throw for a career-high 459 yards, topping the 439 he threw for at Alabama this season, he also tied the Georgia single-game record for completions with 36.
- Kicker Peyton Woodring connected on attempts of 45 and 32 yards, making him 9-for-9 this season, before missing wide left on a 55-yard attempt at the end of the first half.
- This was the 27th meeting between Georgia and Mississippi State, and Georgia's 21st win. Georgia is now 13-2 in the battle of the Bulldogs in Athens, and has won five straight overall in the series.
- The Bulldogs wore green ribbon decals on their helmets to raise awareness that Mental Health Matters in conjunction with Hilinski's Hope, a national organization whose mission is to promote mental health support and suicide prevention for student-athletes.
- Georgia's captains were defensive lineman Nazir Stackhouse, linebacker Chaz Chambliss, running back Cash Jones and wide receiver Arian Smith. Georgia won the toss and deferred to the second half.



No. 5 GEORGIA 30, No. 1 TEXAS 15 Oct. 19, 2024 • DKR-Texas Memorial Stadium • Austin, Texas

AUSTIN, Texas — The fifth-ranked Georgia football team went on the road and knocked off top-ranked Texas, 30-15, in front of a sellout crowd of 105,215 at Darrell K Royal-Texas Memorial Stadium and a national audience on ABC.

The Bulldogs overcame three interceptions by Carson Beck thanks in large part to a defensive effort that largely held one of college football's top offenses — 43.2 points per game coming into the game — in check. Georgia finished with 10 tackles for loss and seven sacks, with linebacker Jalon Walker getting three sacks and a fumble recovery.

Georgia was held to 283 yards of offense and converted just 6 of 17 third-down attempts, but it made enough plays when it had to, including running back Trevor Etienne's three touchdown runs. And kicker Peyton Woodring connected on field goals from 33, 48 and 44 yards. Texas, which was held to 38 yards in the first half, finished with 259.

The win was No. 100 for Kirby Smart, who improved to 100-17 in his ninth season as Georgia's head coach.

Two of Beck's interceptions came in the first quarter, but the UGA defense didn't allow Texas to capitalize. Meanwhile, the Bulldogs forced their own turnover when cornerback Daylen Everette blitzed, sacked quarterback Quinn Ewers, forced a fumble, and recovered it at the Texas 13.

Georgia made the most of the turnover, scoring on a two-yard run by Etienne to take a 7-0 lead with six seconds left in the quarter. Etienne had 33 yards rushing and 23 receiving on seven touches in the opening quarter. Woodring's 33-yard field goal pushed the Bulldogs' lead to 10-0 with 10:46 left in the half.

Everette produced another turnover on Texas' next drive, intercepting Ewers at the Longhorn 34. Three plays later, after a 17-yard completion to Dominic Lovett, Etienne ran the ball in for a 15-yard touchdown. After another defensive stop, Woodring booted a 48-yard field goal to push the lead to 20-0.

Later in the half, Damon Wilson II sacked Arch Manning and forced a fumble that Walker recovered at the Texas 30 with 25 seconds left. Georgia then closed out the half with a 44-yard Woodring field goal to go up 23-0.

The Longhorns' first drive of the second half ended with a two-yard touchdown pass to Isaiah Bond, followed by a successful two-point attempt, cutting the Georgia lead to 23-8. Late in the third, after a controversial UT interception, Ewers hit Jaydon Blue for a 17-yard touchdown, cutting the lead to 23-15.

Georgia's final touchdown came on fourth down at the 1, when Etienne scored to make it 30-15 with 12:04 remaining. The Bulldog defense held off the Longhorns the rest of the way.

Coach Kirby Smart said...

"It's pretty cool to hit that number (100 wins) because when I started I thought that was unreachable, unattainable. Now in 10 years, 9 years, I don't know how many years it is, we get there. It's a credit to this university and the support we have that we've been able to do that."



Jalon Walker led the defense with three sacks and a fumble recovery.

SCORING SUMMARY

Georgia (6-1, 4-1)	7	16	0	7	=	30
Texas (6-1, 2-1)	0	0	15	0	=	15

- UGA Etienne 2 rush (Woodring kick), :06, 1Q
- UGA Woodring 33 field goal,20:46, 2Q

UGA - Etienne 15 rush (Woodring kick), 8:30, 2Q

UGA - Woodring 48 field goal, 4:43, 2Q

UGA - Woodring 44 field goal, :00, 2Q

UT - Bond 2 pass from Ewers (Bond pass from Ewers), 10:57, 3Q

UT - Blue 17 pass from Ewers (Auburn kick), 2:12, 3Q

UGA - Etienne 1 rush (Woodring kick), 12:04, 4Q

Weather: Clear, 81 degrees

GAME STATISTICS

	UGA	UT
First Downs	14	19
Rushing: AttYards	30-108	27-29
Passing: CompAttYds-Int	23-41-175-3	28-49-230-1
Total Plays-Total Net Yards	71-283	76-259
Fumbles: Number-Lost	0-0	3-3
Penalties: Number-Yards	7-78	8-40
Punts: Number-Yards (Avg.)	4-216 (54.0)	5-219 (43.8)
Kickoff Returns: Number-Yards (Avg.) 1-11 (11.0)	2-36 (18.0)
Time of Possession	30:26	29:34
Third Down Conversions	6-17	2-15
Fourth Down Conversions	1-2	1-5
Sacks By: Number-Yards	7-59	1-2

INDI	VIDU	AL LE	ADER	25
Rushing	Att.	Yds.	TD	Long
UGA - Trevor Etienne	19	87	3	18
UT - Quintrevion Wisner	15	52	0	10
Passing	Cmp.	Att.	Yds.	TD
UGA - Carson Beck	23	41	175	0
UT - Quinn Ewers	25	43	211	2
Receiving	Rec.	Yds.	TD	Long
UGA - Arian Smith	6	32	0	21
UT - Jaydon Blue	7	48	1	17
Punting	No.	Yds.	Avg.	Long
UGA - Brett Thorson	4	216	54.0	58
UT - Ian Ratliff	5	219	43.8	52
Tackles	UT	AT	Tot.	
UGA - Jalon Walker	7	0	7	
UT - Michael Taafe	7	2	9	

- Georgia's defense spent a lot of time in Texas' backfield, sacking the quarterback seven times and finishing with 10 tackles for loss. Linebacker Jalon Walker led the way with three sacks, four QB hurries and seven tackles. Defensive lineman Mykel Williams added two sacks and a forced fumble. Cornerback Daylen Everette added a sack, a forced fumble, a fumble recovery, seven tackles and an interception.
- Running back Trevor Etienne paced the Bulldog offense with 110 yards of total offense and three touchdowns. He left his mark on the game early with 33 yards rushing and 23 receiving on seven touches in the opening quarter.
- At halftime, Georgia had 170 yards of offense to just 38 for Texas. The Bulldogs held UT to just 1.1 yards per play in the half and got stops for loss on seven of the Longhorns' 34 offensive plays, with five sacks.
- Georgia has now won 45 of its past 46 games including 31 of its past 32 SEC regular season games. The Bulldogs are 52-3 in their last 55 games. With the latest victory, Georgia's 2024 senior class improves to 48-3 overall and 42-1 in the regular season.
- Punter Brett Thorson averaged 54 yards on four punts, with two returned for minus-9 yards. Georgia has not allowed a positive yard on a return this season.
- Georgia's captains were quarterback Carson Beck, safety Malaki Starks, Walker and Etienne. The Longhorns won the toss and elected to defer to the second half.

No. 2 GEORGIA 34, FLORIDA 20 Nov. 2, 2024 • EverBank Stadium • Jacksonville, Fla.

JACKSONVILLE, Fla. — The No. 2-ranked Georgia football came up with several big plays late in the game to knock off Florida, 34-20, on Saturday afternoon in front of a crowd of 73,607 at EverBank Stadium and a national audience on ABC.

With the game tied 20-20, Georgia quarterback Carson Beck connected with wide receiver Dominic Lovett for a 10-yard touchdown with 4:01 to go. That was followed soon after by an interception by linebacker CJ Allen, and Dwight Phillips, Jr. later scored on a 4-yard run to seal the victory.

The Bulldogs moved the ball all the way down to the Florida 5-yard line on their second drive of the game before having to settle for a 23-yard Peyton Woodring field goal and a 3-0 lead with 2:10 left in the first guarter.

Florida produced the first turnover of the game early in the second quarter, intercepting a Beck pass at the Georgia 43. On the next play, Gator quarterback DJ Lagway hit wideout Aidan Mizell for a 43-yard touchdown and a 7-3 Florida lead with 13:42 left in the half.

The Gators picked off another Beck pass on Georgia's next drive, taking over at the Florida 49. The Gators drove inside the 15 before the Bulldog defense forced them to settle for a 32-yard Trey Smack field goal.

With 43 seconds left in the half, Woodring kicked a 53-yard field goal to cut the Florida lead to 10-6. The Gators, playing with backup quarterback Aidan Warner after Lagway left the game earlier in the quarter with an injury, answered with a 53-yarder from Smack to make it 13-6 Florida at halftime.

The Gators forced another turnover over on Georgia's first drive of the third, intercepting Beck, who was hit as he threw, for the third time. The Bulldog defense forced a quick three-and-out, with cornerback Daylen Everette tackling Warner for a 3-yard loss on third down, to get the ball back.

Georgia then tied things up 13-13 with 7:01 left in the third. Beck completed passes of 9 and 17 yards to Lovett, Dillon Bell ran 33 yards to the Florida 15 and later caught an 11-yard pass to the 2, and Frazier capped the drive with a 2-yard touchdown run.

Florida's next drive ended with a bad snap on a long field-goal attempt, with the Gators losing 31 yards on the play and Georgia taking over at the Florida 36. The Bulldogs then went ahead 20-13 on a 22-yard touchdown catch by Cash Jones out of the backfield.

The Gators tied the game on a 15-yard Ja'Kobi Jackson touchdown run, making it 20-20 with 7:29 remaining. Georgia then drove 75 yards in seven plays and scored on the 10-yard touchdown pass from Beck to Lovett. Earlier in the drive, facing a third-and-7 at the Bulldog 28, Beck connected with Arian Smith for a 34-yard gain to the Gator 38. That was followed by a 21-yard completion to Lawson Luckie down to the 17.

Allen picked off Warner on Florida's next drive, and Phillips ran the ball in soon after to put the game away with 3:03 remaining.

Coach Kirby Smart said...

"The difference in the game was our fans gave us some momentum, gave us some energy there, (and we) had some big defensive stops. Obviously you cannot turn the ball over and beat good teams. And make no mistake about it, Florida's a much improved team."



Dominic Lovett had seven catches for 52 yards and a touchdown.

SCORING SUMMARY

Florida (4-4, 2-3)	0	13	0	7	=	20
Georgia (7-1, 5-1)	3	3	14	14	=	34

UGA - Woodring 23 field goal, 2:10, 1Q

UF - Mizell 43 pass from Lagway (Smack kick), 13:42, 2Q UF - Smack 32 field goal, 7:22, 2Q

UGA - Woodring 53 field goal, :43, 2Q

UF - Smack 53 field goal, :03, 2Q

UGA - Frazier 2 rush (Woodring kick), 7:01, 3Q

UGA - Jones 22 pass from Beck (Woodring kick), 1:20, 3Q

UF - Jackson 15 rush (Smack kick), 7:29, 4Q

UGA - Lovett 10 pass from Beck (Woodring kick), 4:01, 4Q

UGA - Phillips 4 rush (Woodring kick), 3:03, 4Q

Weather: 82 degrees, sunny, wind SW 11 mph

GAME STATISTICS

	UF	UGA
First Downs	13	26
Rushing: AttYards	38-115	33-146
Passing: CompAttYds-Int	9-30-113-1	25-40-309-3
Total Plays-Total Net Yards	68-228	73-455
Fumbles: Number-Lost	2-1	0-0
Penalties: Number-Yards	5-42	5-48
Punts: Number-Yards (Avg.)	8-393 (49.1)	5-210 (42.0)
Kickoff Returns: Number-Yards (A	Avg.) 2-34 (17.0)	1-4 (4.0)
Time of Possession	26:25	33:30
Third Down Conversions	3-16	4-11
Fourth Down Conversions	2-4	0-0
Sacks By: Number-Yards	2-16	2-10

INDIVIDUAL LEADERS

Rushing	Att.	Yds.	TD	Long
UF - Ja'Kobi Jackson	12	74	1	18
UGA - Nate Frazier	19	82	1	11
Passing	Cmp.	Att.	Yds.	TD
UF - Aidan Warner	7	22	66	0
UGA - Carson Beck	25	40	309	2
Receiving	Rec.	Yds.	TD	Long
UF - Aidan Mizell	4	66	1	43
UGA - Dominic Lovett	7	52	1	17
Punting	No.	Yds.	Avg.	Long
UF - Jeremy Crawshaw	8	393	49.1	59
UGA - Brett Thorson	5	210	42.0	51
Tackles	UT	AT	Tot.	
UF - Trikweze Bridges	4	4	8	
UGA - CJ Allen	3	5	8	

- Georgia has now won 46 of its past 47 games, including 32 of its past 33 SEC regular-season games. The Bulldogs are 53-3 in their last 56 games. With the latest victory, Georgia's 2024 senior class improves to 49-3 overall and 43-1 in the regular season.
- Linebacker CJ Allen led the Bulldogs with eight tackles and picked off the first pass of the sophomore's career. Allen's late INT set up two firsts for freshman running back Dwight Phillips, Jr., who soon after scored his first touchdown, a 4-yarder, on the first carry of his career.
- Another freshman, Nate Frazier, carried the bulk of the load in the rushing attack, gaining 82 yards on 19 carries and scoring on a 2-yard rush to tie the game at 13 in the third quarter.
- This game was the third time this season at the Bulldogs were held to just two field goals in the first half. It also happened in the opener against Clemson and against Kentucky. Georgia won all three games.
- Peyton Woodring is now 14 of 15 on field-goal attempts this season.
- Georgia now leads the all-time series with Florida 57-44-2, including 50-41-2 in Jacksonville. Along with winning four straight in the series, the Bulldogs have won seven of the last eight.
- Georgia's captains against the Gators were quarterback Carson Beck, offensive lineman Tate Ratledge, Allen and outside linebacker Chaz Chambliss. Florida won the coin toss and deferred to the second half.