

2024 GEORGIA SCHEDULE/RESULTS

Date	Rank	Copponent (AP Ranking)	Time
Aug. 31	#1	#14 ^Clemson (ABC)	W, 34-3
Sept. 7	#1	Tennessee Tech (ESPN+)	W, 48-3
Sept. 14	#1	@ *Kentucky (ABC)	W, 13-12
Sept. 28	#2	@ #4 *Alabama (ABC)	L, 41-34
Oct. 5	#5	*Auburn (ABC)	3:45 pm
Oct. 12		*Mississippi State	FLEX
Oct. 19		@ #2 *Texas	FLEX
Nov. 2		vs. !*Florida (ABC)	3:30 pm
Nov. 9		@ #12 *Ole Miss	FLEX
Nov. 16		#4 *Tennessee	FLEX
Nov. 23		UMass (SECN)	12:45 pm
Nov. 29		Ga. Tech (ABC)	7:30 pm

Home games in **BOLD**; *SEC games; All times ET; ^Aflac Kickoff Game -Mercedes-Benz Stadium (Atlanta); !EverBank Stadium (Jacksonville, Fla.); FLEX = kick off at either 3:30-4:30 p.m. or 6-8 p.m.

The Deep South's Oldest Rivalry Continues Between The Hedges

After two SEC road games sandwiched around an open date, Georgia returns to Dooley Field at Sanford Stadium Saturday for the first time since Sept. 7 when it plays host to Auburn (2-3, 0-2 SEC). This will be only Georgia's second home game of the year.

The Deep South's oldest rivalry continues when the Bulldogs tangle with the Tigers. This will be the 129th meeting, which ranks second in NCAA history for "Most Played Rivalries," trailing only Wisconsin-Minnesota (133 times). Georgia leads the AU series 64-56-8. The all-time series results with the Tigers can be found on page four of these notes.

Last year, Georgia edged Auburn 27-20 on the Plains. The Bulldogs are 8-1 against the Tigers under **Kirby Smart** and have won the past seven meetings. During the regular season in 2017, then No. 10 Auburn upset No. 2 Georgia 40-17 on the Plains. The Bulldogs responded a few weeks later in the SEC Championship Game with a 28-7 victory over the Tigers.

Both teams enter this game looking to respond after a tough loss. Last Saturday in Tuscaloosa, No. 2 Georgia fell behind 28-0, rallied to take a brief 34-33 lead only to see the No. 4 Crimson Tide answer to post a 41-34 win. Georgia gained 519 yards on 76 plays but had four turnovers plus surrendered 547 yards on 65 plays.

On the Plains, the Tigers saw an 11-point fourth-quarter lead evaporate capped by a 61-yard pick-six by Kip Lewis to give No. 21 Oklahoma a 27-21 SEC road win.

GEORGIA FB CONTACTS (706) 542-1621

Steven Drummond, Exec. Assoc. AD, Strategic Comm. Leland Barrow, Asst. AD (FB Contact) *leland@sports.uga.edu* Christopher Lakos, Asst. AD (Secondary FB Contact) Jake Stanley, Asst. Dir. (Tertiary FB Contact) Tray Littlefield, Asst. AD; Karra Gentry, Assoc. Dir. (Credentials)

AU CONTACTS (334) 707-4910

Shelly Poe (FB Contact): *slp0019@auburn.edu* Secondary Contacts: Kirk Sampson (kirk@auburn.edu), Kendra Willard, Wes Todd and George Nunnelley, Taylor Shirey

#5/#5 Georgia (3-1, 1-1 SEC) vs. Auburn (2-3, 0-2 SEC)

Dooley Field at Sanford Stadium (93,033)

Oct. 5, 2024, 3:45 PM ET - ABC (Sean McDonough, Greg McElroy & Molly McGrath) UGA Head Coach: Kirby Smart (97-17, 9th year); AU: Hugh Freeze (111-57, 2nd at AU/14th year) National Radio: Westwood One (TBA)

Local Radio: Georgia Bulldog Sports Network (Learfield): Scott Howard (PxP), Eric Zeier (Analyst), D.J. Shockley (Sideline); Satellite Radio: SiriusXM (138 or 190) & on the SiriusXM App SEC Network Re-Air: TBA; Series History: UGA leads 64-56-8; UGA won last seven meetings First Meeting: 1892 in Atlanta, AU won 10-0; Last: 2023 in Auburn, Ala., UGA won 27-20

Bounce Back

footbal

In the **Kirby Smart** era, the Bulldogs are 13-3 after a loss and haven't lost back-to-back games in the regular season since 2016, his first year at the helm. The last seven times Georgia has lost a game, it has won its next contest. Back in 2016, Georgia fell to Vanderbilt in Athens on Oct. 15 and then to Florida in Jacksonville on Oct. 29. Georgia dropped its final two games of the 2018 postseason, falling to No. 1 Alabama in the SEC Championship Game and then were upset by No. 15 Texas in the Sugar Bowl.

The Standard Is The Standard

The more things change the more they stay the same. Through the first three games of the season, the Bulldogs were the only FBS team that did not allow a TD as opponents combined for six field goals. Georgia limited then 14th-ranked Clemson to three points, Tenn. Tech kicked a field goal on the final play of the game and UK made four field goals. However last Saturday in Tuscaloosa, Ala., fourth-ranked Alabama built a 28-0 lead on the Bulldogs and hung on for a 41-34 win.

Going into the game with the Crimson Tide, the Bulldogs were one of just three teams in FBS that did not have a turnover on the season. Then, the Bulldogs had four in the loss. They now are even in Turnover Margin this season. Meanwhile, Auburn is minus 11 in Turnover Margin after five games.

Georgia enters this week's game against Auburn ranked 18th nationally in Scoring Defense (14.8 ppg) and 52nd in Scoring Offense (32.3 ppg). The Tigers are 38th nationally in Scoring Defense (18.8 ppg) and 42nd in Scoring Offense (33.4 ppg).

Did You Know? The Bulldogs were the only FBS team to finish the 2023 season nationally ranked in the top five in both Scoring Offense (40.1 ppg/5th) and Scoring Defense (15.6 ppg/5th).

Aiming To Be Elite Against One Tough Slate

The Bulldogs opened the 2024 season ranked No. 1 in the AP and US LBM Coaches poll for the third time in school history (2008, 2023). Georgia dropped to No. 2 in the AP poll after its 13-12 road win over Kentucky on Sept. 14 and remained there for another week before falling to No. 4 Alabama on Sept 28. In this week's AP poll, the Bulldogs check in at No. 5. Georgia was No. 1 in the US LBM Coaches poll until its first loss, and this week, they are No. 5.

The Bulldogs have the longest active streak of being ranked in the AP top 10 (55 straight polls). Georgia's schedule features five teams that were preseason ranked in the top 15 including three of those matchups on the road in Alabama, Texas and Ole Miss plus a fourth at a neutral site (Clemson in Atlanta) while Tennessee visits Athens too.

SMART Football: Streaks 'n Stuff

*Georgia is riding a school record 26-game home winning streak, which leads in FBS.

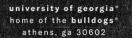
*The 2024 Senior Class is an FBS-leading 45-3 (39-1 in the regular season) since 2021. The next best marks in this span belong to Michigan (44-4) and Alabama (40-6). Georgia's only three losses since 2021 have come to Alabama. Georgia's 2023 Senior Class set the school record at 50-4 with two national titles, an SEC crown plus went 6-0 in bowl/CFP games.

*Georgia owns the nation's longest active bowl streak at 27 seasons and has won its last seven matchups. *Georgia is 49-3 in last 52 games. However, it saw its school record streak of 42 consecutive regular season victories end last Saturday with a 41-34 defeat at No. 4 Alabama.

*Georgia had an SEC and school record streak of 28 consecutive SEC regular season wins end at No. 4 Alabama. Also, Georgia had a 16-game winning streak in an opponent's home stadium snap.

*Head coach **Kirby Smart** is unbeaten against all active head coaches over the past five years except Kalen DeBoer (Alabama). Georgia is 65-7 in that span. The coaches no longer active who have wins over Georgia during this stretch: Nick Saban (3) along with **Will Muschamp**, Ed Orgeron and Dan Mullen. *In the Smart era, the Georgia defense has ended the year ranked in the top five nationally in Scoring Defense five times including leading the nation twice (2019 at 12.6 ppg & 2021 at 10.2 ppg). Also, Georgia has been ranked in the final top 10 in Scoring Offense from 2021-23.

*Georgia is the only team to have finished in the top seven of the final AP poll in each of the past seven seasons.



Beck At The Controls

Fifth-year senior **Carson Beck**, a 6-4, 220-pound native of Jacksonville, Fla., owns a 16-2 record as a starter. Led Georgia to 13-1 mark in '23.

*On the 2024 watch list for numerous national awards. He was a 2023 *Manning Award* finalist and a *Maxwell Award / Davey O'Brien Award* semifinalist * 6-2 versus top-20 opponents with a 69.4 Completion Percentage (175-252) for 2,410 yards, 18 TDs, 5 INTs in those contests.

* SEC Offensive Player of the Week after 34-3 win over #14 Clemson this year

* Set Career Highs in road loss at #4 Alabama, 50 att., 439 yards, 3 INTs

*439 passing yard @ #4 UA ranked 4th most in school history, most since '94 (Eric Zeier, 441 vs. VU, going 23-for-54)

* School record 72.4 Completion% in 2023 (5th nationally).

* 302 completions in 2023 ranked 2nd in UGA single season history, trailing only Stetson Bennett (310 in '22 when the Bulldogs went 15-0); 3,941 passing yards ranked 2nd in school history (Bennett, 4,127 in '22)

* Georgia's quarterback room also includes redshirt sophomore **Gunner Stock**ton, freshman **Ryan Puglisi** and redshirt freshman transfer **Jaden Rashada** (Arizona State). Stockton saw action in four games last year and completed 63% of his passes (12-for-19) for 148 yards and two TDs. This year, Stockton is 10-for-12 for 90 yards, 0 TDs, 0 INT.

Beck's Career Highs						
*Completions: 29 @ VU, '23	*Attempts: 50 @ #4 UA, '24					
*TD Passes: 5 vs. TT, '24	*Passing Yards: 439 @ #4 UA, '24					
*Longest Pass & TD Pass: 67 yds @ #4 UA, '24						
*Longest Rush: 20 vs. USC, '22	*INTs: 3 @ #4 UA, '24					

Beck's Career Passing Statistics G/GS Cmp. Att. Pct. Vds. INT TD Eff

0/05	Cmp.	Au.	ru.	rus.	1111	ID	EH.	LG
1/0	0	0		0	0	0		
4/0	10	23	43.5	176	2	2	119.1	32 UAB
7/0	26	35	74.3	310	0	4	186.4	28TD SC
14/14	302	417	72.4	3,941	6	24	167.9	55 UF
4/4	83	132	62.9	1,119	3	10	154.5	67TD UA
30/18	421	607	69.4	5,546	11	40	164.2	67TD UA
	1/0 4/0 7/0 14/14 4/4	$\begin{array}{ccc} 1/0 & 0 \\ 4/0 & 10 \\ 7/0 & 26 \\ 14/14 & 302 \\ 4/4 & 83 \end{array}$	$\begin{array}{cccccccccccccccccccccccccccccccccccc$	$\begin{array}{cccccccccccccccccccccccccccccccccccc$	$\begin{array}{cccccccccccccccccccccccccccccccccccc$	$\begin{array}{cccccccccccccccccccccccccccccccccccc$	$\begin{array}{cccccccccccccccccccccccccccccccccccc$	$\begin{array}{cccccccccccccccccccccccccccccccccccc$

Beck's Career Game-By-Game										
Year	Game	Cmp.	Att.	Pct.	Yds.	INT	TD	SK	EFF	LG
2020	MZ	0	0		0	0	0	0		
2021	UAB	4	10	40.0	88	1	1	0	126.9	32
	@VU	1	3	33.3	11	0	0	0	64.1	11
	CS	5	10	50.0	77	1	1	0	127.7	30
	@GT	0	0		0	0	0	0		
2022	vs#11OR	5	6	83.3	71	0	1	0	237.7	23
	SAM	5	7	71.4	52	0	0	0	133.8	16
	@SC	5	6	83.3	55	0	1	0	215.3	28TD
	AU	0	0		0	0	0	0		
	VU	8	11	72.7	98	0	2	0	207.6	24TD
	GT	1	2	50.0	3	0	0	0	62.6	3
	vs#3TCU	2	3	66.7	31	0	0	0	153.5	20
2023	UTM(W)	21	31	67.7	294	0	1	0	158.1	54TD
	BSU (W)	23	30	76.7	283	1	2	0	171.2	41
	USC (W)	27	35	77.1	269	0	0	2	141.7	36
	UAB (W)	22	32	68.8	338	0	3	1	188.4	50
	@ AU (W)	23	33	69.7	313	1	1	0	153.3	40TD
	#20 UK (W)	28	35	80.0	389	1	4	0	205.4	49
	@ VU (W)	29	39	73.4	261	1 0	1	2	133.9	31
	*vs. UF (W)	19	28	67.9	315	-	2	0 3	185.9	55 34
	#12 MIZ (W)	21 18	32 25	65.6	254	0	2 2	3 0	152.9	54 44
	#9 OM (W)	18 24	25 30	72.0 80.0	306 298	1 0	2	0	193.2	44 34
	@ #18 UT (W) @ GT (W)	24 13	30 20	80.0 65.0	298 175	1	5 1	0	196.4 145.0	54 29TD
OF CO						-	-	-		
	G: #8 UA (L)	21	29	72.4	243	0	0	2	142.8	51
	TSU (W)	13	18	72.2	203	0	2	1	203.6	35
2024	vs#14CU (W)	23	33	66.7	278	0	2	1	160.5	40TD
	TT (W)	18	25	72.0	242	0	5	0	219.3	50TD
	@UK (W)	15	24	62.5	160	0	0	0	118.5	33
	@ #4 UA(L)	27	50	54.0	439	3	3	3	135.6	67TD
Caree	r Total	421	607	69.4	5,546	11	40	15	164.2	67TD

(Starter: W=win; L=Loss); *Jacksonville, Fla.; %Capital One Orange Bowl, Miami

SEC Career Record Watch: Completion % (Min. 300 comp.)

- 1. 74.3% Mac Jones, Alabama (413 of 556), 2017-20
- 2. 70.2% Jayden Daniels, LSU (502 of 715), 2022-23
- 69.4% Carson Beck, Georgia (421 of 607), 2020-curr.

NCAA Career Record Watch: Completion % (Min. 875 atts.):

1. 70.4% Colt Brennan, Hawaii, 2005-07 (1,115 of 1,584)

2024 Offensive Numbers At A Glance

- * Averaging 32.3 points/game (52nd nationally)
- * Outscored opponents 129-59 (40-36 in the 1st Half & 89-23 in the 2nd Half)
- * 16-for-17 (94 percent) in the Red Zone with 11 TDs, 5 FGs, 1 TO

Explosive	Play	Review	(12-yd	Rush,	16-yd	Comp.)
-----------	------	--------	--------	-------	-------	--------

Game	Georgia	Opp.	Final (AP rank then CFP)
vs. #14 CU	10 (4R, 6P)	3 (0R, 3P)	#1 Georgia, 34-3
TT	7 (3R, 4P)	2 (2R)	#1 Georgia 48-3
@ UK	5 (2R, 3P)	4 (3R, 1P)	#1 Georgia 13-12
@ #4 UA	9 (1R, 8P)	11 (4R, 7P)	#4 UA 41-34
Longest Rush h	v Georgia: 45-vd by	/ Trevor Etienne v	s. TT

Longest Rush by Opp.: 36-yd TD by Jalen Milroe (#4 UA)

Longest Completion by Georgia: 67-yd TD (Beck to Bell @ #4 UA)

Longest Completion by Opp.: 75-yd TD (Milroe to Williams, @ #4 UA)

Seasoned Line Keeps The Chains Moving

Georgia's starting unit has featured **Earnest Greene III**, **Dylan Fairchild**, **Jared Wilson**, **Tate Ratledge** and **Xavier Truss** while **Micah Morris** and **Monroe Freeling** have been the next men up. Truss has 32 career starts while Ratledge, who had 31, is now out after an ankle injury against UK. Morris made his first career start in place of Ratledge at #4 UA last week.

*Georgia is averaging 6.88 yards per play and 431.5 yards per game in 2024. * The 2023 Georgia offense set a school record averaging 7.26 yards per play while the 496.5 yards per game average ranked second all-time.

Recap of The Running Backs

Georgia's top running backs to date include **Trevor Etienne**, **Branson Robinson**, who was sidelined in 2023 due to a knee injury, **Cash Jones** and freshmen **Nate Frazier**. Etienne has a team-high 212 yards (5.9 avg.).

*Robinson made his first career start in the season-opening win over #14 Clemson. He was one of seven Bulldogs who combined for 169 yards and two touchdowns. Frazier led the attack with 83 yards on 11 carries including a 40-yard scamper and his first TD. Jones' lone carry was a 15-yard TD that featured an impressive stiff arm plus he was a key contributor on punt returns. * Etienne, who did not play in the season opener, had a team-best 78 yards on five carries in the win over Tennessee Tech. The Bulldogs fell behind 28-0 at #4 UA and leaned on their passing game. Etienne had a team-best 55 rushing yards and one TD on 12 carries plus two catches for 11 yards at #4 UA.

I Like It, I Lovett

IC

Senior QB **Carson Beck's** top targets have been **Dominic Lovett** (18-for-214 yards, 1 TD) **Arian Smith** (17-for-274 yards, 2 TDs) and **Dillon Bell** (14-for-198 yards, 2 TDs plus a rushing TD).

*In the thriller at #4 UA, Georgia had a pair of receivers with 100 yards for the first time since 2013 when Chris Conley and Tavarres King did it against Nebraska in the Gator Bowl. Smith had a career-high 132 yards on six catches and a score while Bell had five for 100 yards including a 67-yard TD. Bell's bomb put the Bulldogs ahead 34-33 with 2:31 left before the Tide answered. Earlier against the Crimson Tide, he had his third career rushing TD to become the first Bulldog to score rushing and receiving in the same game since 2022 (Ladd McConkey at Miss. State).

*Against Tennessee Tech, a school record 15 different Bulldogs caught a pass. *Nine Bulldogs registered a reception in the win over #14 Clemson including a career-high five by Smith for 56 yards. Smith and Bell are options to run the ball too. Bell tallied four catches for 32 yards against the Tigers. Last year, Bell had 25 carries for 157 yards and two touchdowns and threw an 18-yard touchdown in the 38-10 road win over No. 18 Tennessee.

* London Humphreys (Vanderbilt), Michael Jackson III (USC) and Colbie Young (Miami) transferred to UGA in January. Young and Humphreys' scored touchdowns in their Bulldog debut, both coming on their second catch against #14 Clemson. Young's 7-yarder was Georgia's first TD of the season while Humphreys' covered 40 yards.

Luckie To Have You

*Sophomore **Lawson Luckie** and junior **Oscar Delp** headline the tight ends. Luckie leads the room with 102 yards receiving on six catches and two TDs. Luckie is a second generation Bulldog as his father Mike (LB) was part of Bulldog triplets from 1996-98 with uncles Dustin (LB) and Miles (OL).

Are We Punting? Nope.

Faced with a 30-7 halftime deficit at No. 4 Alabama, Georgia attacked every drive in the second half with a four-down mentality. After going 1-for-1 on 4th down in the first half, Georgia went 4-for-4 in the second half to finish 5-for-5, the best ever in the **Kirby Smart** era. The Bulldogs came into the game 1-for-2 on 4th Downs. Under Smart, the Bulldogs have a 63% success rate in 4th Down Conversions (69-for-109) with 10 TDs. This year, the Bulldogs rank 5th nationally in 4th Down Conversions at 86% (6-for-7).

STOLING AN BRITINGS

Defensive Playmakers At Each Level

Georgia has had 42 players drafted over the past four seasons, including 23 on defense and eight of those defenders have gone in the first round.

* The 2024 unit ranks 18th in Scoring Defense (14.8 ppg) and has allowed just 23 points in the second half this season.

* Did not allow a TD until the fourth game of the year.

* The 2023 unit ranked fifth nationally in Scoring Defense (15.6 ppg).

* Allowed only 93 points in the second half in 2023 for a 6.6 average and allowed a touchdown or less in the second half in eight of 14 contests.

Stark(s) Reality Of Throwing It Near #24

The defensive backfield returns All-America safety **Malaki Starks** and **Daylen Everette**, who each started all 14 games last year. Starks' first career interception (vs. #11 Oregon - Bo Nix in 2022) and most recent pick (vs. #14 Clemson - Cade Klubnik in 2024), both in Mercedes-Benz Stadium in Atlanta, are worth checking out. Everette had a career-high eight stops versus UK while Starks tallied eight at #4 UA. The leading tackler versus #4 UA was senior **Dan Jackson** with a career-high 10 plus an INT.

*Jackson and Starks rank tied for second on the squad with 19 tackles.

* Starks has six career interceptions. When asked about Starks' latest pick against the Tigers, head coach **Kirby Smart** said, "I do think the play I saw him make today may be one of the best defensive football plays I've ever seen live in person." Starks is on the watch list for several national awards and following the win over Clemson, he was named the Jim Thorpe Award National DB of the Week. In 2023, he was a *Bronko Nagurski Trophy* and *Jim Thorpe Award* finalist and a *Chuck Bednarik Award* semifinalist.

Meet Me At The Ball

Mykel Williams, Nazir Stackhouse, Warren Brinson, Christen Miller, and Tyrion Ingram-Dawkins anchor the front while several freshmen have seen action too. Williams and Brinson missed two games due to ankle injuries and returned against #4 UA. Ingram-Dawkins made his first career start against TT and responded with a career-high four tackles including 3 TFL. Against UK, Ingram-Dawkins had three tackles, a sack and seven QB pressures to earn SEC DL of the Week.

* The veteran linebackers are **Smael Mondon Jr., Jalon Walker**, **CJ Allen**, **Raylen Wilson, Damon Wilson II** and **Chaz Chambliss**. Raylen Wilson had a career-high five tackles, a forced fumble and sack for a loss of 28 yards that led to a change of possession and Georgia's first score in the road win over UK. He was named SEC Defensive Player of the Week.

* Walker, a 6-2, 245-pounder is a self-described "hybrid linebacker" for his ability to play on the edge and in the box. He led the team with five sacks last year including a pair in the SEC Championship Game. Walker enjoyed a solid showing in the 2024 season opener, leading the Bulldogs with six tackles and 1.5 sacks in a 34-3 win over #14 Clemson to earn Reese's Senior Bowl Defensive Player of the Week honors. He was credited with 10 QB pressures at UK. * A few freshmen contributing include **KJ Bolden** and **Ellis Robinson IV** in the secondary, **Justin Williams** and **Chris Cole** at linebacker, **Joseph Jonah-Ajonye** and **Jordan Thomas** on the line. Bolden finished second on

Career Punting For Brett Thorson

<u>Year</u>	Punts 1	Yards	Avg.	120	<u>50+</u>	<u>60+</u>	<u>FC</u>	<u>BL</u>	LG
2022	36	1,620	45.0	19	9	1	18	0	75 UT
2023	32	1,403	43.8	14	6	1	21	0	60UA
2024	14	684	48.9	8	7	0	4	0	58UK
Total	82	3.707	45.2	41	22	2	43	0	75 UT

Single Game Career Highs For Thorson Punts: 6 (UK24) *Avg.: 50.2 on four punts (UT22, vs. UA23) Long: 75 (UT22) *at least two punts

Career FG/PATs For Peyton Woodring Pct. Year PAT FG Pct. LG Pts 2023 71-71 1.000 21-25 .840 48 134 2024 13-13 1.000 6-6 1.000 55 31 Total 84-84 1.000 27-31 .871 55 165 20-29 30-39 40-49 50-99 LG Year 2023 3-5 14-14 4-5 0-1 48 2024 1-1 4-4 0-0 1-1 55 Total 4-6 18-18 4-5 1-2 55

the team with four tackles in the win over #14 Clemson. Bolden and Thomas notched their first career sacks versus TT.

G'day Mate

Georgia welcomes back a two-year starter in P **Brett Thorson** and sophomore PK **Peyton Woodring** after both shined in 2023.

* Thorson, a native of Melbourne, Australia is averaging 48.9 yards on 14 punts, placing 8 inside the 20 with four fair catches and one return for minus 4 yards. * Thorson is known for his comedic slant about his lack of playing time because the Bulldogs punted a record low 32 times in 2023 after just 36 punts in 2022 (15 games), the two lowest totals dating back to at least 1948.

* In 2024, Thorson punted four times against #14 Clemson for a 48.0 average with three placed inside the 20, two for 50+ yards and none were returned. He came up big at Kentucky with a career-high six punts for a 49.5 average.

* Thanks in part to Thorson's punts and the entire punt coverage team including gunners **Arian Smith** and **Dominic Lovett**, Georgia was the only team in the FBS that did not allow a punt return in 2023, the first school to do that since 2020 when COVID limited the amount of games teams played. Georgia has not allowed a yard on a punt return in 23 games. The last one came in a 45-19 road win over Miss. State on Nov. 12, 2022 when Zavion Thomas took one 63 yards for a score.

Geaux Dawgs

Peyton Woodring, who hails from Lafayette, La., was a *Lou Groza Award* semifinalist as a freshman. This year, he has a team-high 31 points and is handling most of the kickoffs too (25 of 27 overall with 14 touchbacks and one out of bounds).

*He earned 2024 SEC Special Teams Player of the Week in the opening win over #14 Clemson. He accounted for 10 points including the first six points of the season on field goals of 30 yards and a career-long 55-yarder -- the longest by a Bulldog since the 2018 Rose Bowl (Rodrigo Blankenship vs. Oklahoma). * In 2023, Woodring scored a team-high 134 points, going 21-for-25 on field goals and 71-for-71 on PATs. He ranked sixth nationally in Scoring and third among kickers, and his 134 points ranked third best in school history for a kicker and most for a Bulldog freshman kicker.

* The snapping duties are handled primarily by **Beau Gardner**, a graduate transfer from UCLA who is from San Francisco.

* Graduate transfer **Charlie Ham**, a native of Atlanta, Ga., is back in the Peach State to provide depth. This year, he has two kickoffs with one touchback. He had a successful undergraduate career at Duke (2019-23). He appeared in 46 games, going 36-for-50 on field goals (LG-50), 91-for-93 on PATs and tallied 193 kickoffs with a 61.2 average and 98 touchbacks.

The Return Game

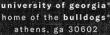
Sophomore **Anthony Evans III** has 10 punt returns for 86 yards (8.6 avg.). He had a career-long 46-yarder versus TT. Against #14 Clemson, he had three returns for 23 yards. Evans has three KOR for 69 yards (23.0 avg.) with all three coming at #4 UA.

Block That Punt...Block That Kick

Currently, four Bulldogs have blocked a kick or punt in their career. * DB Joenel Aguero blocked a Florida punt in 2023 that resulted in a safety. In 2022, DL Nazir Stackhouse blocked a field goal that was returned 96 yards for a touchdown by teammate Chris Smith in the opening quarter of the SEC Championship Game versus No. 14 LSU. OLB Jalon Walker blocked a punt that resulted in a safety versus Kent State in 2022. S Dan Jackson blocked a punt against No. 8 Arkansas in 2021.

	<u>Ca</u>	reer Ki	ckoffs	For W	Voodring
Year	#	Yards	Avg.	TB	OB
2023	2	135	67.5	1	0
2024	25	1,578	63.1	14	1
Total	27	1,713	63.4	15	1

Single Game Career Highs For Woodring Points: 15 (UK23) PATs: 9 (vs. FSU23) FGA: 3 (USC23, UK23, @VU23, MIZ23) FGM: 3 (UK23, @VU23, MIZ23) LG: 55 (vs. CU24)



Trifecta Of Undefeated SEC Regular Seasons

*Georgia saw its school record streak of 28 consecutive regular season wins in league play end this year at #4 UA. In the all-SEC 2020 schedule due to the COVID-19 pandemic, the Bulldogs won their final three SEC regular season games and then went on a run that ended Sept. 28, 2024 in Tuscaloosa.

* In 2021, Georgia posted its first perfect 8-0 mark in league play in school history. The SEC went to eight games when it split into divisions in 1992.

* The 2022 Bulldogs followed it up with another 8-0 SEC mark, and the average margin of victory in those games was 25.5.

* The 2023 Bulldogs made it three straight 8-0 league seasons (the only SEC school ever to accomplish that feat).

* The 2024 Bulldogs won their first SEC game, edging Kentucky in Lexington before falling at #4 UA. This year's slate also features trips to Texas and Ole Miss plus the neutral site game with Florida in Jacksonville. Along with Auburn this Saturday, the SEC home games will be with Miss. State and Tennessee. * In school history, Georgia has gone undefeated in league play 10 times.

Kudos To These Dawgs

*Carson Beck: SEC Offensive Player of the Week (Sept. 2), Manning Award Star of the Week (Sept. 2)

*Tyrion Ingram-Dawkins: SEC Defensive Lineman of the Week (Sept. 16) *Malaki Starks: Jim Thorpe Award National DB of the Week (Sept. 4); Allstate AFCA Good Works Team/Wuerffel Trophy semifinalist (Sept. 17) *Jalon Walker: Senior Bowl Defensive Player of the Week (Sept. 2) *Raylen Wilson: SEC Defensive Player of the Week (Sept. 16) *Peyton Woodring: SEC Special Teams Player of the Week (Sept. 2)

2024 Bulldogs On National Award Watch Lists

Shaun Alexander Freshman Player of the Year: KJ Bolden, DB, Ellis Robinson IV, DB

Chuck Bednarik Award: Smael Mondon, LB; Malaki Starks, DB, Mykel Williams, DE Dick Butkus Award: Smael Mondon, LB Walter Camp Award: Carson Beck, RB; Malaki Starks, DB Earl Campbell Tyler Rose Award: Dillon Bell, WR Comeback Player of the Year: Branson Robinson, RB Lou Groza Award: Peyton Woodring, PK Ray Guy Award: Brett Thorson, P Paul Hornung Award: Trevor Etienne, RB Lott IMPACT Trophy: Malki Starks, DB, Jalon Walker, LB John Mackey Award: Oscar Delp, TE; Ben Yurosek, TE Patrick Mannelly Award: Beau Gardner, SN Manning Award: Carson Beck, OB Maxwell Award: Carson Beck, OB; Trevor Etienne, RB Bronko Nagurski Trophy: Smael Mondon, LB; Malaki Starks, DB; Mykel Williams, DL Davey O'Brien Award: Carson Beck, QB Outland Trophy: Dylan Fairchild, OL; Tate Ratledge, OL; Nazir Stackhouse, DL; Xavier Truss, OL Rimington Trophy: Jared Wilson, OL Jim Thorpe Award: Malaki Starks, DB; Daylen Everette, DB Johnny Unitas Golden Arm Award: Carson Beck, QB Doak Walker Award: Trevor Etienne, RB Jason Witten Collegiate Man of the Year Award: Jalon Walker, LB Allstate Wuerffel Trophy/Good Works Team Nominee: Malaki Starks, DB

Coaching Staff Moves

* The Bulldogs welcome back **James Coley** (wide receivers), who is in his second stint at UGA (first was 2016-19) during the **Kirby Smart** era. Also, **Josh Crawford** (run game coordinator/running backs), **Travaris Johnson** (co-defensive coordinator, safeties) and **Donte Williams** (defensive backs) are fresh additions.

*Also, **Kirk Benedict** has been promoted from special teams quality control to special teams coordinator. Meanwhile, former co-defensive coordinator **Will Muschamp** has transitioned into an off-field analyst to spend more time with family. Muschamp's youngest son, Whit, is a freshman quarterback at Vanderbilt while his oldest son, Jackson, was a quarterback at Georgia, finishing in 2023.

Season Two For Uga XI, a.k.a "Boom"

Following the retirement of Uga X, 10-month old puppy Boom assumed the vaunted role of Georgia's on-field mascot in 2023. Currently, he is 16-2 *During a pregame ceremony at the annual "G Day" game, University of Georgia president Jere W. Morehead joined J. Reid Parker Director of Athletics Josh Brooks and his son, Davis, in the ceremonial collaring of Boom. *Boom is the 11th solid white English Bulldog to serve as Georgia's mascot since the line began in 1956 courtesy of the Seiler family of Savannah. In his first season, Boom saw the Bulldogs post their third-consecutive undefeated regular season, followed by a record-breaking 63-3 victory over FSU in the Orange Bowl. In the offseason, Boom resides with his family in Savannah.

AUBURN SERIES				1969	Lost	3	16Athens
			eads 64-56-8	1970	Won	31	17 Auburn
1892	Lost	0	10 Atlanta	1971	Lost	20	35Athens
1894	Won	10	8 Atlanta	1972	Lost	10	27 Auburn
1895	Lost	6	16 Atlanta	1973 1974	Won Lost	28 13	14Athens 17Auburn
1896	Won	12	6 Atlanta	1974	Won	28	13Athens
1898	Lost	17	18 Atlanta	1976	Won	28	0 Auburn
1899	Tie	0	0Atlanta	1977	Lost	14	33Athens
1900 1901	Lost Tie	0 0	44 Atlanta 0 Atlanta	1978	Tie	22	22Auburn
1901	Won	12	5 Atlanta	1979	Lost	13	33Athens
1903	Won	22	13 Atlanta	1980	Won	31	21Auburn
1904	Lost	6	17 Macon	1981	Won Won	24 19	13Athens 14Auburn
1905	Lost	0	20 Macon	1982 1983	Lost	7	13Athens
1906	Won	4	0 Macon	1984	Lost	12	21 Auburn
1907	Won	6	0Macon	1985	Lost	10	24Athens
1908 1909	Lost Lost	0 5	23 Montgomery 17 Montgomery	1986	Won	20	16Auburn
1909	Lost	0	26Savannah	1987	Lost	11	27Athens
1911	Tie	0	0Savannah	1988	Lost	10	20Auburn
1912	Won	12	6Athens	1989	Lost	3	20Athens
1913	Lost	7	21 Atlanta	1990 1991	Lost Won	10 37	33Auburn 27Athens
1914	Tie	0	0 Atlanta	1991	Won	14	10Auburn
1915	Lost	0	12Athens	1993	Lost	28	42Athens
1916	Lost	0	3Columbus	1994	Tie	23	23Auburn
1919 1920	Lost Won	0 7	7Columbus 0Columbus	1995	Lost	31	37Athens
1920	Won	7	0Columbus	1996	W (OT)	56	49Auburn
1922	Lost	3	7Columbus	1997	Lost	34	45Athens
1923	Won	7	0Columbus	1998	Won	28	17Auburn 38Athens
1924	Won	6	0Columbus	1999 2000	Lost L (OT)	21 26	29Auburn
1925	Won	34	0Columbus	2000	Lost	17	24Athens
1926	Won	16	6Columbus	2002	Won	24	21Auburn
1927 1928	Won Won	33 13	3Columbus 0Columbus	2003	Won	26	7Athens
1928	Won	24	0 Athens	2004	Lost	6	24Auburn
1930	Won	39	7Columbus	2005	Lost	30	31Athens
1931	Won	12	6Columbus	2006	Won	37	15 Auburn
1932	Lost	7	14Columbus	2007 2008	Won Won	45 17	20Athens 13Auburn
1933	Lost	6	14Columbus	2000	Won	31	24Athens
1934	Won	18	0Columbus	2010	Lost	31	49Auburn
1935 1936	Lost Lost	7 13	19Columbus 20Columbus	2011	Won	45	7Athens
1937	Tie	0	0Columbus	2012	Won	38	0Auburn
1938	Lost	14	23Columbus	2013	Lost	38	43 Auburn
1939	Lost	0	7Columbus	2014 2015	Won Won	34 13	7Athens 7Auburn
1940	Won	14	13Columbus	2015	Won	13	7Auburn 7Athens
1941	Won	7	0Columbus	2017	Lost	17	40Auburn
1942 1944	Lost Won	13 49	27Columbus 13Columbus	2017	Won	28	7 Atlanta
1944	Won	35	0Columbus	2018	Won	27	10Athens
1946	Won	41	0Columbus	2019	Won	21	14Auburn
1947	Won	28	6Columbus	2020 2021	Won Won	27 34	6Athens 10Auburn
1948	Won	42	14Columbus	2021	Won	42	10Athens
1949	Tie	20	20Columbus	2023	Won	27	20 Auburn
1950	Won Won	12 46	10Columbus 14Columbus	TOTA	ALS	2169	1952
1951 1952	Won Won	13	7Columbus				
1953	Lost	18	39Columbus		d at Home		
1954	Lost	0	35Columbus				dium: 16-17-0
1955	Lost	13	16Columbus		d at Aubui d at Iordai		-12-2 Stadium: 19-12-2
1956	Lost	0	20Columbus		d at Jordan d at Colun		
1957	Lost	0	6Columbus				s: 28-26-6
1958 1959	Lost Won	6 14	21Columbus 13Athens				points or less: 27-19-8
1959	Lost	6	9Auburn	Longe	st Winnin	g Stre	ak: 9 (1923-1931)
1961	Lost	7	10Athens				c: 6 (1953-58)
1962	Won	30	21Auburn		0 Meeting		
1963	Lost	0	14Athens		st Win: 41		
1964	Lost	7	14Auburn	Bigge	si Loss: 44	+ (44-() in 1900)
1965	Lost	19	21Athens				
1966	Won	21	13Auburn				
1967 1968	Won Won	17 17	0Athens 3Auburn				
1900	**011	1/	5Aubuill	I			

SCORING DRIVES IN 2024 Georgia TDs (16)

16 Offense: None by Defense or Special Teams

16-Offense; None by Defense or Special Teams						
	TD Drives					
TD	Scoring Play	Drive				
0-10 yards:	8	0				
11-20 yards:	3	1				
21-30 yards:	1	1				
31-40 yards:	2	0				
41-50 yards:	1	0				
51-60 yards:	0	2				
61-70 yards:	1					
71-80 yards:	0	9				
81-90 yards:	0	0				
91-99 yards:	0	0				
Average:	19.4	66.3				
Shortest:	1 (vs. CU)	22 (TT)				
Longest:	67 (@UA) 80 (3	x/TT/@UA)				

NUMBER OF PLAYS ON TD SCORING DRIVES

1:	
2:	0
3:	0
4:	1
5:	
6:	2
7:	2
8:	1
9:	0
10:	2
11:	1
15:	1
Ave	rage:6.4 plays

Fewest: 1 (3x/TT/@ UA)

Most: 15 (80 yards in 6:44 @ UA)

TD DRIVE POSS. TIMES

0:01-1:00						
1:01-2:00						
2:01-3:00						
3:01-4:00						
4:01-5:00						
5:01-6:00						
6:01-7:00						
7:01-8:000						
Average: 2:56						
Quickest: 0:06 (vs. TT, 1 play, 22 yards)						
Longest: 6:44 (@ UA, 15 plays, 80 yards)						

Georgia's Overtime Record (8-7)

Home: 1-2; Away: 4-2; Neutral: 3-3 Bowl Game/CFP: 3-2 *SEC Games: 3-4 *Includes CFP National Championship)

* The Bulldogs are 1-2 in overtime games under Kirby Smart. Georgia's complete overtime history can be found on page 108 of the media guide.

Jan. 1, 2018: #3 Georgia beat #2 Oklahoma 54-48 (2OT) in Pasadena, Calif. (CFP Semifinal: Rose Bowl Game) Jan. 8. 2018: #4 Alabama beat #3 Georgia 26-23 in Atlanta, Ga. (CFP National Championship, Mercedes-Benz Stadium)

Oct. 12, 2019: South Carolina beat #3 Georgia 20-17 (2OT) in Athens, Ga.

TD (Rush/Pass)

Inside 20 TD% UGA 17 times 65% 33% Opp. 9 times

Score% 94% 78%

11 (6R, 5P) 3 (2R, 1P)

5 1 (TO) 4 2 (TO, D) *No Points due to: MFG=Missed FG; TO=Turnover; D=Downs; C=Clock Expired (took a knee).

FG

Georgia's Red Zone Offense: The Bulldogs rank 22nd nationally in Red Zone Offense. vs. #14 CU: 4-for-4 (3 TDs, FG) TT: 5-for-5 (3 TDs, 2 FGs) @UK: 3-for-3 (TD, 2 FGs) @#4 UA: 4-for-5 (4 TDs, TO)

Opponent's Red Zone Offense: The Bulldogs are tied for 43rd nationally in Red Zone Defense. vs. #14 CU: 1-2 (FG, Downs) **TT:** 1-for-1 (FG) @UK: 1-for-1 (FG) @ #4 UA: 4-for-5 (3 TDs, FG, TO)

*No Points

Points Off Turnovers In 2024

*Georgia is Even in turnover margin (T66th nationally). *Georgia has 17 points off four turnovers. *Opponents have 7 points off four turnovers.

vs. #14 CU: UGA 7 pts. off 1 TO; UGA had no TOs **TT:** UGA 7 pts. off 1 TO; UGA had no TO @UK: UGA got 3 pts off 1 TO; UGA had no TO @ #4 UA: UGA got 0 pts. off 1 TO: UA got 7 off 4 TO

Big Plays In 2024

*Georgia has 17 plays of 25 yards or more this season while its opponents have nine.

Gm1 (LG): #1 UGA: 5 (40-yd TD pass, Beck to Humphreys; 40-yd rush Frazier); #14 CU: 1 (36-yd pass, Klubnik to Williams)

Gm2 (LG): #1 UGA: 4 (50-yd TD pass, Beck to Smith); TT: 1 (26-yd rush A. Littles)

Gm3 (LG): #1 UGA: 2 (33-yd pass, Beck to Lovett-2); **UK:** 0

Gm4 (LG): #2 UGA: 7 (67-yd TD pass, Beck to Bell); #4 UA: 7 (75-yd TD pass Milroe to Williams)

Bulldog Career INTs & Pick-Six

*Georgia has 2 INTs this year while opponents have 3.

Bulldog	INT	TD	Last INT
Malaki Starks, S	6	0	vs. CU24
Dan Jackson, S	3	0	@UA24
Chaz Chambliss, LB	1	0	BS23
Daylen Everette, CB	1	0	vs. FSU23
Kyron Jones, Star	1	1	UTM23
Smael Mondon, Jr., LB	1	0	vs. LSU22
Nazir Stackhouse, DL	1	0	MIZ23

Bulldog Career Fumble Recoveries

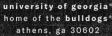
*Georgia has 2 FR this whil	e oppon	ents have one.
Bulldog	FR	Last FR
Dan Jackson, S	1	TT24
Damon Wilson II, LB	1	UK24
Cole Speer, WR	*1	vs. FSU23
Mykel Williams, DE	1	vs. FSU23
Warren Brinson, DL	1	vs. LSU22
T. Ingram-Dawkins, DE	1	TN22
*on Special Teams		

Bulldog Career Sacks

*Georgia has 8 sacks this year while it has allowed 5.							
Bulldog	24	'23	'22	'21	'20	Total	
Mykel Williams, DL	0	4.5	4.5	n/a	n/a	9	
Jalon Walker, LB	1.5	5	1	n/a	n/a	7.5	
Smael Mondon, Jr., LB	0	3	1	1	n/a	5	
Warren Brinson, DL	0	2	1	1	0	4	
Nazir Stackhouse, DL	0	2	0	1	0	3	
Chaz Chambliss, LB	0	0	2	0.5	n/a	2.5	
Christen Miller, DL	1	1	0	n/a	n/a	2	
Raylen Wilson, LB	1.5	0.5	n/a	n/a	n/a	2	
T. Ingram-Dawkins, DL	1	1	0	0	n/a	2	
CJ Allen, LB	0	1	n/a	n/a	n/a	1	
KJ Bolden, S	1	n/a	n/a	n/a	n/a	1	
Gabe Harris Jr., LB	1	0	n/a	n/a	n/a	1	
Jordan Thomas, DL	1	n/a	n/a	n/a	n/a	1	
Damon Wilson II, LB	0	0.5	n/a	n/a	n/a	0.5	

Putting Points On The Board

*Georgia ranks 3rd in NCAA history for consecutive games scoring and among schools with active streaks: 452 games (1988-present) Florida 396 games (1991-present) TCU Georgia 377 games (1995-present)





STARTING STREAKS

STARTING STREAT	KS	STARTING STREAKS							
OFFENSE	'24	'23	'22	'21	'20	TOT.	CONS.		
Carson Beck, QB	4	14	-	-	RS	18	18		
Dillon Bell, WR	4	8	5	n/a	n/a	17	7		
Oscar Delp, TE	4	10	-	n/a	n/a	14	5		
Trevor Etienne, RB	3	^1	-	n/a	n/a	4	3		
Dylan Fairchild, OG	4	10	-	RS	n/a	14	5		
Earnest Greene III, OT	4	14	RS	n/a	n/a	18	18		
London Humphreys, WR	1	+5	n/a	n/a	n/a	6	-		
Michael Jackson III, WR	-	&1	&2	-	n/a	3	-		
Dominic Lovett, WR	1	7	~6	~6	n/a	20	-		
Lawson Luckie, TE	2	-	n/a	n/a	n/a	2	1		
Micah Morris, OG	1	-	-	-	n/a	1	1		
Jaden Rashada, QB	-	`2	n/a	n/a	n/a	2	-		
Tate Ratledge, RG	3	13	14	1/Inj.	RS	31	-		
Branson Robinson, RB	1	Inj.	-	n/a	n/a	1	-		
Arian Smith, WR	2	2	-	-	RS	4	1		
*Xavier Truss, OT	4	13	14	-	1	32	7		
Jared Wilson, C	4	-	-	-	n/a	4	4		
Colbie Young, WR	2)11)6	n/a	n/a	19	-		
Ben Yurosek, TE	-	\$6	\$12	\$11	-	29	-		
							~~~~~		
DEFENSE	'24	'23	'22	'21	<b>'</b> 20		CONS.		
Joenel Aguero, Star	1	_	n/a	n/a	n/a	1	-		
Joenel Aguero, Star CJ Allen, ILB	1 4	_ 5			n/a n/a	1 9	<b>CONS.</b> - 9		
Joenel Aguero, Star CJ Allen, ILB Warren Brinson, DL	1 4 -	- 5 4	n/a n/a —	n/a n/a —	n/a n/a —	1 9 4	-		
Joenel Aguero, Star CJ Allen, ILB Warren Brinson, DL Chaz Chambliss, OLB	1 4 - 2	- 5 4 14	n/a n/a –	n/a n/a 	n/a n/a _ n/a	1 9 4 16	- 9 -		
Joenel Aguero, Star CJ Allen, ILB Warren Brinson, DL Chaz Chambliss, OLB Daylen Everette, DB	1 4 -	- 5 4	n/a n/a —	n/a n/a —	n/a n/a —	1 9 4	- 9 -		
Joenel Aguero, Star CJ Allen, ILB Warren Brinson, DL Chaz Chambliss, OLB Daylen Everette, DB Gabe Harris, LB	1 4 - 2 4 1	- 5 4 14	n/a n/a –	n/a n/a 	n/a n/a _ n/a	1 9 4 16 18 1	- 9 - 18 -		
Joenel Aguero, Star CJ Allen, ILB Warren Brinson, DL Chaz Chambliss, OLB Daylen Everette, DB Gabe Harris, LB Julian Humphrey, DB	1 4 - 2 4 1 4	- 5 4 14 14 -	n/a n/a - - n/a -	n/a n/a - n/a n/a n/a	n/a n/a - n/a n/a	1 9 4 16 18 1 4	- 9 - 18 - 3		
Joenel Aguero, Star CJ Allen, ILB Warren Brinson, DL Chaz Chambliss, OLB Daylen Everette, DB Gabe Harris, LB	1 4 - 2 4 1	5 4 14 14	n/a n/a - - n/a	n/a n/a - n/a n/a	n/a n/a n/a n/a n/a	1 9 4 16 18 1	- 9 - 18 - 3 3		
Joenel Aguero, Star CJ Allen, ILB Warren Brinson, DL Chaz Chambliss, OLB Daylen Everette, DB Gabe Harris, LB Julian Humphrey, DB	1 4 - 2 4 1 4 4	- 5 4 14 14 -	n/a n/a - - n/a -	n/a n/a - n/a n/a n/a	n/a n/a n/a n/a n/a n/a	1 9 4 16 18 1 4	- 9 - 18 - 3		
Joenel Aguero, Star CJ Allen, ILB Warren Brinson, DL Chaz Chambliss, OLB Daylen Everette, DB Gabe Harris, LB Julian Humphrey, DB *Dan Jackson, S	1 4 - 2 4 1 4 4	- 5 4 14 14 - 1	n/a n/a - - n/a - 1/Inj.	n/a n/a - n/a n/a 4	n/a n/a n/a n/a n/a n/a –	1 9 4 16 18 1 4 10	- 9 - 18 - 3 3		
Joenel Aguero, Star CJ Allen, ILB Warren Brinson, DL Chaz Chambliss, OLB Daylen Everette, DB Gabe Harris, LB Julian Humphrey, DB *Dan Jackson, S Tyrion Ingram-Dawkins, DE	$ \begin{array}{c} 1 \\ 4 \\ -2 \\ 4 \\ 1 \\ 4 \\ 4 \\ 3 \end{array} $	- 5 4 14 14 - - 1	n/a n/a - - n/a - 1/Inj.	n/a  n/a n/a n/a 4 -	n/a n/a n/a n/a n/a n/a - n/a	1 9 4 16 18 1 4 10 3	- 9 - 18 - 3 3 3 3		
Joenel Aguero, Star CJ Allen, ILB Warren Brinson, DL Chaz Chambliss, OLB Daylen Everette, DB Gabe Harris, LB Julian Humphrey, DB *Dan Jackson, S Tyrion Ingram-Dawkins, DE Christen Miller, DL	$     \begin{array}{c}       1 \\       4 \\       - 2 \\       4 \\       1 \\       4 \\       4 \\       3 \\       3     \end{array} $	- 5 4 14 14 - - 1 -	n/a n/a - - n/a - 1/Inj. -	n/a  n/a n/a n/a 4  n/a	n/a - n/a n/a n/a n/a - n/a n/a	1 9 4 16 18 1 4 10 3 3	- 9 - 18 - 3 3 3 2		
Joenel Aguero, Star CJ Allen, ILB Warren Brinson, DL Chaz Chambliss, OLB Daylen Everette, DB Gabe Harris, LB Julian Humphrey, DB *Dan Jackson, S Tyrion Ingram-Dawkins, DE Christen Miller, DL Smael Mondon, ILB	$ \begin{array}{c} 1 \\ - \\ 2 \\ 4 \\ 1 \\ 4 \\ 3 \\ 4 \\ 3 \\ 4 \end{array} $	- 5 4 14 14 - - 1 - 11	n/a n/a - - n/a - 1/Inj. - 13	n/a n/a - n/a n/a 4 - n/a -	n/a n/a n/a n/a n/a n/a n/a n/a	1 9 4 16 18 1 4 10 3 3 28	- 9 - 18 - 3 3 3 2 4		
Joenel Aguero, Star CJ Allen, ILB Warren Brinson, DL Chaz Chambliss, OLB Daylen Everette, DB Gabe Harris, LB Julian Humphrey, DB *Dan Jackson, S Tyrion Ingram-Dawkins, DE Christen Miller, DL Smael Mondon, ILB Nazir Stackhouse, N	$ \begin{array}{c} 1 \\ 4 \\ -2 \\ 4 \\ 1 \\ 4 \\ 4 \\ 3 \\ 4 \\ 4 \\ 4 \end{array} $	- 5 4 14 14 - - 1 - - 11 14	n/a n/a - - n/a - 1/Inj. - 13 15	n/a   n/a n/a 4  n/a  	n/a n/a n/a n/a n/a n/a n/a n/a n/a -	1 9 4 16 18 1 4 10 3 3 28 33	- - - - - - - - - - - - - - - - - - -		
Joenel Aguero, Star CJ Allen, ILB Warren Brinson, DL Chaz Chambliss, OLB Daylen Everette, DB Gabe Harris, LB Julian Humphrey, DB *Dan Jackson, S Tyrion Ingram-Dawkins, DE Christen Miller, DL Smael Mondon, ILB Nazir Stackhouse, N Malaki Starks, DB	$ \begin{array}{c} 1 \\ 4 \\ -2 \\ 4 \\ 1 \\ 4 \\ 4 \\ 3 \\ 4 \\ 4 \\ 4 \\ 4 \\ 4 \\ 4 \\ 4 \\ 4 \\ 4 \\ 4$	- 5 4 14 14 - - 1 - 11 11 14 14	n/a n/a - - n/a - 1/Inj. - 13 15 14	n/a - n/a n/a n/a 4 - n/a - n/a - n/a	n/a n/a n/a n/a n/a n/a n/a n/a n/a n/a	1 9 4 16 18 1 4 10 3 3 28 33 32	- 9 - 18 - 3 3 3 2 4 33 32		
Joenel Aguero, Star CJ Allen, ILB Warren Brinson, DL Chaz Chambliss, OLB Daylen Everette, DB Gabe Harris, LB Julian Humphrey, DB *Dan Jackson, S Tyrion Ingram-Dawkins, DE Christen Miller, DL Smael Mondon, ILB Nazir Stackhouse, N Malaki Starks, DB JaCorey Thomas, Star	$ \begin{array}{c} 1 \\ 4 \\ -2 \\ 4 \\ 1 \\ 4 \\ 4 \\ 3 \\ 4 \\ 4 \\ 1 \end{array} $	- 5 4 14 14 - - 1 - 11 14 14 -	n/a n/a - - n/a - 1/Inj. - - 13 15 14 -	n/a - - n/a n/a 4 - n/a - n/a n/a n/a	n/a n/a n/a n/a n/a n/a n/a n/a	1 9 4 16 18 1 4 10 3 3 28 33 32 32	9             		
Joenel Aguero, Star CJ Allen, ILB Warren Brinson, DL Chaz Chambliss, OLB Daylen Everette, DB Gabe Harris, LB Julian Humphrey, DB *Dan Jackson, S Tyrion Ingram-Dawkins, DE Christen Miller, DL Smael Mondon, ILB Nazir Stackhouse, N Malaki Starks, DB JaCorey Thomas, Star Jalon Walker, LB	$ \begin{array}{c} 1 \\ 4 \\ -2 \\ 4 \\ 1 \\ 4 \\ 4 \\ 3 \\ 4 \\ 4 \\ 4 \\ 1 \\ 2 \\ \end{array} $	 5 4 14 14  1 - 11 11 14 14  -	n/a n/a - - n/a - 1/Inj. - - 13 15 14 - -	n/a - - n/a n/a 4 - n/a - n/a n/a n/a n/a	n/a n/a n/a n/a n/a n/a n/a n/a n/a n/a	1 9 4 16 18 1 4 10 3 28 33 32 32 2	9             		
Joenel Aguero, Star CJ Allen, ILB Warren Brinson, DL Chaz Chambliss, OLB Daylen Everette, DB Gabe Harris, LB Julian Humphrey, DB *Dan Jackson, S Tyrion Ingram-Dawkins, DE Christen Miller, DL Smael Mondon, ILB Nazir Stackhouse, N Malaki Starks, DB JaCorey Thomas, Star Jalon Walker, LB Mykel Williams, DE	$ \begin{array}{c} 1 \\ 4 \\ -2 \\ 4 \\ 1 \\ 4 \\ 4 \\ 3 \\ 4 \\ 4 \\ 1 \\ 2 \\ 2 \\ \end{array} $	- 5 4 14 14 - 1 - 11 - 11 14 14 - 9	n/a n/a - - n/a - 1/Inj. - - 13 15 14 - 2	n/a   n/a n/a  n/a n/a n/a n/a n/a	n/a n/a n/a n/a n/a n/a n/a n/a n/a n/a	1 9 4 16 18 1 4 10 3 28 33 32 32 2 13	9             		

Note: RS=Redshirted; *RS in 2019; n/a=not at D1 school yet; inj=injured; ^@Florida; +@Vanderbilt; &@Southern California; ~@ Missouri; `@ Ariz. State; )@Miami, Fla.; \$@Stanford

# A Total of 15 First-Time Starters In 2024

The Bulldogs had have 15 first-time starters this year.

**#14 CU (6): Lawson Luckie** (TE), **Brandon Robinson** (RB), **Jared Wilson** (C), **Julian Humphrey** (DB), **Christen Miller** (DL), **JaCorey Thomas** (Star)

TT (6): J. Aguero (Star), T. Etienne (RB), G. Harris (LB), T. Ingram-Dawkins (DE), J. Walker (LB), C. Young (WR); UK (2): L. Humphreys (WR), D. Wilson (LB); @ #4 UA (1): M. Morris (RG)

#### The True Freshman Experience

The Bulldogs had 13 true freshmen make their debut in the 2024 season-opening win over #14 Clemson in Atlanta: KJ Bolden (S), Nate Frazier (RB), Ellis Robinson IV (CB), Joseph Jonah-Ajonye (DE), Jordan Thomas (DL), Justin Williams (LB), Chris Cole (LB), Daniel Calhoun (OL), Jahzare Jackson (OT), Jaden Redell (TE), Colton Heinrich (TE), Chauncey Bowens (RB) and Quintavius Johnson (LB).

#### The Bulldog Captains In 2024

vs. #14 CU: C. Beck, T. Ratledge, J. Walker & M. Williams TT: C. Jones, X. Truss, C. Chambliss, N. Stackhouse
@UK: T. Etienne, Ratledge, S. Mondon, M. Starks
@#4 UA: Beck, Etienne, Starks, Walker AU: MSU:
@Texas:
vs. UF:
@OM: UT:
UMASS: GT:

2024 Assistant	Coaches (*Press Box o	n Gameday)
----------------	-----------------------	------------

*Mike Bobo .....John & Alice Sands Offensive Coordinator - Quarterbacks {2nd} Glenn Schumann ... Fain & Billy Slaughter Defensive Coordinator - Inside Linebackers {9th} Travaris Robinson ......Co-Defensive Coordinator - Safeties {1st} *Todd Hartley ......Assistant Head Coach - Tight Ends {6th} Josh Crawford .......Run Game Coordinator - Running Backs {1st} James Coley ......Assistant Coach - Wide Receivers {1st} Tray Scott ......Assistant Coach - Defensive Line {8th} Stacy Searels .....Assistant Coach - Offensive Line {3rd} *Chidera Uzo-Diribe .....Assistant Coach - Outside Linebackers {3rd}

2024 GAME-BY-GAME STARTERS											
GAME	WR	LT	LG	С	RG	RT	TE	WR	QB	RB	MULTIPLE
vs. #14 CU (W)	Smith	Greene	Fairchild	Wilson	Ratledge	Truss	Delp	Bell	Beck	B. Robinson	Luckie (TE)
TT (W)	Young	Greene	Fairchild	Wilson	Ratledge	Truss	Delp	Bell	Beck	Etienne	Luckie (TE)
@ UK (W)	Young	Greene	Fairchild	Wilson	Ratledge	Truss	Delp	Bell	Beck	Etienne	Humphreys (WR)
@ #4 UA (L)	Smith	Greene	Fairchild	Wilson	Morris	Truss	Delp	Bell	Beck	Etienne	Lovett (WR)
Consecutive	1	18	5	4	1	7	5	7	18	3	1
Career	4	18	14	4	1	32	14	17	18	4	20
GAME	DL	DL	OLB	ILB	ILB	STAR	CB	CB	S	S	MULTIPLE
vs. #14 CU (W)	Stackhouse	Miller	Chambliss	Allen	Mondon	Thomas	Humphrey	Everette	Starks	Jackson	Williams (DL)
TT (W)	Stackhouse	In-Dawkins	Harris	Allen	Mondon	Aguero	Humphrey	Everette	Starks	Jackson	Walker (LB)
@ UK (W)	Stackhouse	In-Dawkins	Chambliss	Allen	Mondon	D. Wilson (LB)	Humphrey	Everette	Starks	Jackson	Miller (DL)
@ #4 UA (L)	Stackhouse	In-Dawkins	Walker	Allen	Mondon	Williams (DL)	Humphrey	Everette	Starks	Jackson	Miller (DL)
Consecutive	33	3	1	9	4	1	4	18	32	4	2
Career	33	3	2	9	28	13	4	18	32	10	3

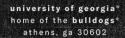
# **BULLDOG CAREER HIGHS**

Ceorgia Bulldogs

	DC.		at mons		
RUNNING BACKS	ATT. (G)	<b>YDS.</b> (G)	TDS (G)	LG(G)	100-YD GAMES
Chauncey Bowens	3 (2x/TT24)	14 (TT24)	-	8 (TT24)	-
Trevor Etienne (@UF 22-23)	23 (UT23)	172 (UT23)	3 (LSU23)	85TD (SC22)	3
Nate Frazier	11 (CU24)	83 (CU24)	1 (CU24)	40 (CU24)	-
Cash Jones	5 (FSU23)	65 (VU23)	1 (3x/CU24)	57 (VU23)	_
Branson Robinson	12 (AU22)	98 (AU22)	2 (TCU23)	30 (AU22)	_
Roderick Robinson II	8 (UTM23)	70 (FSU23)	1 (2x/BSU23)	36 (OM23)	_
	0 (0 11120)	***Others***	1 (2000020)	00 (01120)	
Carson Beck, QB	8 (2x/UA24)	30 (OM23)	1 (4x/UA23)	20 (SC22)	_
Dillon Bell, WR	7 (SC23)	29 (GT23)	1 (3x/UA24)	29 (GT23)	
Anthony Evans III, WR	1 (BSU23)	2 (BSU23)	-	2 (BSU23)	_
London Humphreys, WR (@VU 23)	1 (Hawaii23)	5 (Hawaii23)	_	5 (Hawaii23)	
Michael Jackson III (@USC 21-23)	1 (Hawan23) 1 (2X/AZ22)	53 (AZ22)	_	53 (AZ22)	-
× /			_		_
Jaden Rashada, QB (@ASU 23)	6 (AZ23)	18 (AZ23)		18 (AZ23)	
Arian Smith, WR	1 (4x/CU24)	33 (UT23)	_	33 (UT23)	-
Gunner Stockton, QB	7 (FSU23)	46 (FSU23)	-	14 (2x/FSU23	3) –
Ben Yurosek (@Stanford 20-23)	5 (USC23)	50 (USC22)	-	50 (USC22)	-
QUARTERBACKS	ATT. (G)	COMP. (G)	YDS (G)	TDS(G) LG (G)	INT (G)
Carson Beck	50 (UA24)	29 (VU23)	439 (UA24)	5 (TT24) 67TD (UA	/ / /
Collin Drake	1 (FSU23)	1 (FSU23)	2 (FSU23)	– 2 (FSU23	· · · · · · · · · · · · · · · · · · ·
Jaden Rashada (@ASU 23)	31 (SoUtah23)	18 (SoUtah23)	236 (SoUtah23)	2 (SoUtah23) 65TD (OS	/ / /
Gunner Stockton	12 (TT24)	10 (TT24)	96 (FSU23)	2 (FSU23) 31 (FSU2	3) 1 (UAB23)
		**Others**			
Dillon Bell, WR	1 (UT23)	1 (UT23)	18 (UT23)	1 (UT23) 18TD (UT	Г23) –
<b>RECEIVERS/TIGHT ENDS</b>	<b>REC.</b> (G)	<b>YDS.</b> (G)	TDS (G)	LG(G)	100-YD GAMES
Dillon Bell	5 (4x/UA24)	100 (UA24)	1 (7x/UA24)	67TD (UA24)	) 1
Luke Bennett	1 (FSU23)	2 (FSU23)	_	2 (FSU23)	_
Oscar Delp	3 (4x/FSU23)	50 (BSU23)	1 (4x/MIZZ23)	) 41 (BSU23)	_
Anthony Evans III	2 (UA24)	28 (UA24)	1 (FSU23)	21 (UA24)	_
London Humphreys (@VU 23)	4 (WF23)	109 (WF23)	1 (5x/CU24)	56TD (UNLV	(23) 2
Michael Jackson III (@USC 21-23)	6 (2x/ND23)	115 (CAL22)	2 (CAL22)	59TD (CAL2	/
Dominic Lovett	9 (VU23)	89 (UK24)	1 (5x/TT24)	55 (UF23)	
Lawson Luckie	2 (3x/UA24)	43 (TT24)	1 (3x/UA24)	37TD (TT24)	
Jaden Reddell	1 (TT24)	5 (TT24)	-	5 (TT24)	_
Arian Smith	6 (UA24)	132 (UA24)	1 (9x/UA24)	76TD (OSU2)	
Cole Speer	2 (TT24)	132 (OA24) 17 (TT24)	-	14 (TT24)	2) 2 —
Nitro Tuggle	1 (TT24)	9 (TT24)	_	9 (TT24)	_
Sacovie White			_	· · · ·	_
	2 (TT24)	22 (TT24)	- 1 (5/II::2)	21 (TT24)	
Ben Yurosek (@Stanford 21-23)	10 (ASU22)	138 (Hawaii23)	1 (5x/Hawaii2.		
Colbie Young (@Miami 22-23)	9 (VT22)	127 (DU22) ***Others***	2 (DU22)	71TD (VT22)	2
Trevor Etienne, RB (@UF 22-23)	4 (Utah/UK 23)	43 (ARK23)	1 (MIZ23)	41 (ARK23)	_
Nate Frazier, RB	1 (2x/UK24)	24 (CU 24)	_	24 (CU24)	_
Cash Jones, RB	4 (UTM23)	32 (BSU23)	1 (BSU23)	30 (UA24)	_
Dwight Phillips Jr., RB	1 (TT24)	9 (TT24)	_	9 (TT24)	_
Branson Robinson, RB	2(2x/TT24)	21 (TT24)	_	14 (TT24)	_
	_ ()	()			

# TACKLES

BULLDOG, POS.	SOLO (G)	ASSIST (G)	TOTAL	10+	BULLDOG, POS.	SOLO (G)	ASSIST (G)	TOTAL	10+
Joenel Aguero, DB	4 (UAB23)	2 (UK24)	5 (UK24)	_	Xzavier McLeod, DL	-	2 (UK24)	2 (UK24)	-
CJ Allen, ILB	4 (3x/UA24)	5 (2x/GT23)	9 (OM23)	_	Christen Miller, DL	2 (3x/TT24)	3 (UTM23)	4 (TT24)	-
KJ Bolden, DB	4 (CU24)	2 (2x/UA24)	5 (2x/UA24)	-	Smael Mondon, Jr., ILB	7 (2x/AU23)	7 (2x/UK22)	11 (2x/AU23)	2
Troy Bowles, ILB	1 (3x/FSU23)	2 (UTM23)	3 (UTM23)	-	Sam M'Pemba, OLB	1 (3x/OM23)	1 (3x/OM23)	2 (2x/OM23)	-
Warren Brinson, DL	3 (2x/UA23)	4 (GT23)	6 (GT23)	_	Chris Peal, DB	-	1 (TT24)	1 (TT24)	-
Chaz Chambliss, OLB	4 (UK24)	2 (6x/UK24)	6 (UK24)	_	Jake Pope, DB (UA)	-	-	-	-
Chris Cole, LB	1 (TT24)	1 (TT24)	2 (TT24)	-	Justyn Rhett, DB	1 (2x/TT24)	-	1 (2x/TT24)	-
Daylen Everette, DB	6 (UK24)	2 (4x/UK24)	8 (UK24)	-	Ellis Robinson IV, DB	-	1 (2x/TT24)	1 (2x/TT24)	-
Terrell Foster, ILB	1 (3x/FSU23)	2 (2x/CU24)	3 (UK23)	_	Nazir Stackhouse, DL	4 (AU23)	4 (UK22)	5 (3x/AU23)	-
Jordan Hall, DL	2 (2x/UT23)	2 (UT23)	4 (UT23)	_	Malaki Starks, DB	6 (3x/UA23)	5 (2x/GT23)	10 (UT22)	1
Daniel Harris, DB	2 (TT24)	1 (2x/UA24)	2 (2x/TT24)	_	JaCorey Thomas, DB	2 (2x/UAB23)	1 (6x/TT24)	3 (2x/UAB23)	-
Gabe Harris, Jr., OLB	2 (3x/UK24)	3 (UA24)	3 (UA24)	_	Jordan Thomas, DL	2 (TT24)	-	2 (TT24)	-
Julian Humphrey, DB	2 (4x/UA24)	1(3x/TT24)	3 (UTM23)	_	Jalon Walker, OLB	3 (2x/CU24)	3 (3x/UA24)	6 (CU24)	-
Tyrion Ingram-D., DL	3 (TT24)	1 (6x/TT24)	4 (TT24)	_	Justin Williams, ILB	1 (2X/TT24)	-	1 (TT24)	-
Dan Jackson, DB	6 (2x/UA24)	4(2x/UA24)	10 (UA24)	1	Mykel Williams, DL	4 (OSU22)	3 (UK22)	5 (OSU22)	-
Jamaal Jarrett, DL	1(3x/TT24)	2 (BSU23)	3 (BSU23)	_	Damon Wilson II, Jr., OLB	· · · · · · · · · · · · · · · · · · ·	4 (UK24)	4 (UK24)	-
Quintavius Johnson, LB	1 (TT24)	-	1 (TT24)	-	Raylen Wilson, ILB	4 (UK24)	2 (CU24)	5 (UK24)	-
Joseph Jonah-Ajonye, DL	. –	1 (UK24)	1 (UK24)	-					
Demello Jones, DB	1 (TT24)	-	1 (TT24)	_	*the following offensive players	U	•		llon
Kyron Jones, DB	2 (TT24)	1 (TT24)	3 (TT24)	-	Bell, Oscar Delp, Daniel Harris,	, Cash Jones, Chris Pea	l, Cole Speer, Arian S	mith, Xavier Truss	



# **KIRBY SMART QUICK FACTS**

• Ninth season as Georgia coach

• Career Record: 97-17 (.851)

• 2021 & 2022 NATIONAL CHAMPIONS

• 2017 CFP national runner-up

· One of just two active coaches with multiple national titles (Dabo Swinney-Clemson, '16 & '18)

• Best record & winning percentage (85-15, .850) after

his first 100 games of any coach in SEC history • 2017, 2022 SEC Champions • SEC Eastern Division Champs 2017-19 & 21-23

· Georgia has been ranked in the top five nationally in Scoring Defense five times including leading the nation in 2019 & 2021; Been ranked in the top 10 in Scoring Offense the past three years (2021-23)

• 2017 George Munger award (National Coach of the Year by Maxwell Club)

• Three-Time SEC Coach of the Year, 2017, 2021-22 · Bulldogs have won two Butkus Awards and two Mackey Awards, One Outland Trophy, Bednarik Award, Thorpe Award, Groza Award, Manning Award & Burlsworth Trophy; Two NFF Scholar-Athlete Awards, One Heisman Trophy finalist

• 20 1st-team All-Americans

• 17 First Round NFL Draft picks

• 63 NFL Draft Picks

• 242 players on SEC Academic Honor Rolls, including a high of 43 on the 2023 team

#### THE SMART FILE

Full Name: Kirby Paul Smart Birthdate: Dec. 23, 1975 Birthplace: Montgomery, Ala. Wife: Mary Beth Children: Twins, Weston and Julia (16) and Andrew (12) High School: Bainbridge HS (Ga.) College: Georgia '98 (BBA/Finance); Florida State '03 (MS/Phys. Ed.)

#### COACHING EXPERIENCE

COACHING EXPERIENCE							
Years	School/Team	Position					
1999	Georgia	Admin. Asst.					
2000	Valdosta State	Defensive Backs					
2001	Valdosta State	Def. Coord.					
2002-03	Florida State	Grad. Assistant					
2004	LSU	Defensive Backs					
2005	Georgia	Running Backs					
2006	Miami (NFL)	Safeties					
2007	Alabama	Asst. HC/DBs					
2008-13	Alabama	Def. Coord./ILBs					
2014	Alabama	Asst. HC/DC/Safeties					
2015	Alabama	Def. Coord./ILBs					
2016-Current	Georgia	Head Coach					

#### THE SMART RECORD

Year	W	L	Pct.	SEC	Bowl AP	Rank
2016	8	5	.615	4-4	Liberty	NR
2017	13	2	.867	8-2 *	CFP Rose/NCG	2nd
2018	11	3	.786	7-2 *	Sugar	T7th
2019	12	2	.857	7-2 *	Sugar	4th
2020	8	2	.800	7-2	Peach	7th
2021	14	1	.933	9-1 *	CFP Orange/NCG	1st
2022	15	0	1.000	9-0 *	CFP Peach/NCG	1st
2023	13	1	.929	8-1 *	Orange	4th
2024	3	1	.750	1-1		5th

Total 97 17 .851 *60-15

*3-5 (includes 2017-19, '21, '22, '23 SECCGs, 2018 & 2022 CFPNC)

#### UGA PLAYING EXPERIENCE

Georgia (1995-98): Four-year letterman as defensive back. First team All-SEC in '98; 13 career interceptions; four-time member of SEC Academic Honor Roll.

# TOP IND. SINGLE GAME PERFORMANCES IN THE SMART ERA

Rushing Yards: 222, Nick Chubb vs. #22 UNC (9/3/16)

Rushing TDs: 3, Sony Michel vs. UK (11/18/17); vs. #2 Oklahoma (1/1/18); Daijun Edwards vs. AU (10/8/22) Longest Rush: 83-TD, D'Andre Swift @ #9 UK (11/3/18)

Passing Yards: 439, Carson Beck @ #4 UA (9/28/24); Passing TDs: 5, C. Beck (TT-9/7/24), S. Bennett (UAB-9/11/21) Receiving Yards: 197 (8 rec.), Jermaine Burton vs. MSU (11/21/20)

Receiving TDs: 2, by 9 different Bulldogs multiple times

Longest Pass/TD Pass: 89-TD, S. Bennett to Brock Bowers vs. UAB (9/11/21)

Tackles: 15, Nakobe Dean vs. #8 UF (11/7/20)

Sacks: 3, Trenton Thompson vs. TCU (12/30/16); Azeez Ojulari vs. #8 UC (1/1/21); Channing Tindall @ UT (11/13/21) TFL: 3, Azeez Ojulari #7 AU (10/3/20), vs. #8 UC (1/1/21); Thompson vs. Nicholls (9/10/16); Tindall @ UT (11/13/21)

#### 30 DEFENSE AND SPECIAL TEAMS SCORES UNDER SMART, 11 SINCE 2021

* The Bulldogs are 27-1 (loss came versus #8 UF in 2020) when they register a non-offensive score under Smart. * In 2023, freshman DB Kyron Jones returned an INT versus UT Martin 26 yards for a score; redshirt sophomore Mekhi Mews took a punt return 69 yards for a touchdown against Ball State; and Joenel Aguero blocked a punt for a safety versus Florida.

* In 2022, the Bulldogs had a safety on a blocked punt versus Kent State and Chris Smith ran a blocked field goal back 96 yards for a touchdown versus No. 14 LSU.

* In 2021, Georgia had six of these scores: Smith's 74-yd INT return (#3 CU); Jamon Dumas-Johnson's 20-yd INT return (UAB); Safety (SC); Zamir White 0-yd return of blocked punt (#8 ARK); Nakobe Dean's 50-yd INT return (UF); Safety (UM); Kelee Ringo's 79-yd INT return (UA/CFP National Championship Game).

# DEFENSIVE SCORING IN THE SMART ERA (108 Points: 16 TDs, 6 Safeties)

2016: 14 points in 3 different games (Pick-Six, Fumble Ret., Safety); 2017: 6 points in one game (Fumble Ret.); 2018: 12 points in 2 different games (Pick-Six, Fumble Ret.); 2019: 18 points in 3 different games (2 Fumble Ret., 1 Fumble Rec.); 2020: 22 points in 4 different games (2 Pick-Sixes 1 Fumble Ret., 2 Safeties); 2021: 28 points in 6 different games (4 Pick-Sixes, 2 Safeties); 2022: none; 2023: 8 points in two games (Pick-Six, Safety)

## 48 POINTS ON BIG SPECIAL TEAMS PLAYS UNDER SMART

2016: 12 points in 2 games (KOR, PR); 2017: none; 2018: 12 points in 2 games (PR, Blocked Punt Ret.); 2019: none; 2020: none; 2021: 8 points in 2 games (Blocked Punt Ret.; Safety/Blocked Punt); 2022: 8 points in 2 games (Safety/Blocked Punt; Blocked FG Ret.); 2023: 8 points in 2 games (PR, Safety)

# **13 VICTORIES WHEN TIED OR TRAILING LATE**

SEASON	OPPONENT	START OF 4TH QUARTER OR DEFICIT	FINAL
2016	% #22 UNC	Trailed 24-23	33-24
2016	@ Missouri	Trailed 27-21	28-27
2016	@ Kentucky	Trailed 21-16	27-24
2016	#8 Auburn	Tied 7-7	13-7
2016	^TCU	Trailed 23-21	31-23
2017	@ #24 Notre Dame	Trailed 17-16, trailed 19-17 with 10:21 left	20-19
2017	\$ #2 Oklahoma	Tied 31-31, trailed 45-38 with 0:55 left	54-48 2ot
2020	~ #8 Cincinnati	Trailed 21-10, trailed 21-19 with :03 left	24-21
2022	! #1 Alabama	Trailed 18-13 with 10:14 left	33-18
2022	@ Missouri	Trailed 19-12, trailed 22-12 with 14:09 left	26-22
2022	~ #4 Ohio State (CFP Semi)	Trailed 38-24, trailed 41-35 with 2:43 left	42-41
2023	@ Auburn	Tied 17-17, tied 20-20 with 6:21 left	27-20
2024	@ Kentucky	Trailed 9-6	13-12

%Chick-fil-A Kickoff Classic; ^Liberty Bowl; \$Rose Bowl Game; ~Chick-fil-A Peach Bowl; !CFP National Championship

# **GEORGIA BULLDOG COVERAGE ON WAGA FOX 5 ATLANTA**

"Kirby Smart All Access Presented by Piedmont Healthcare" - This half-hour program will air Monday at 7 p.m. during football season and offer viewers a behind-the-scenes look through the preparation ahead of each game, from exclusive interviews with coaches and players, to features showcasing what it takes to build and maintain a championship program.

"Bulldogs Final" - This short wrap-up program will air on Saturday nights of UGA football games, with a repeat Sunday mornings, and will include highlights, analysis, and exclusive content from that week's game. "Bulldogs Now Presented by Hoffman Financial" - This weekly, half-hour program on Saturdays at 8 a.m. will deliver exclusive access and the latest updates on the Georgia Bulldogs all year round. Outside of football season, the show will feature the latest news, in-depth features and updates on all 21 UGA sports programs.

# INSIDE THE NUMBERS UNDER SMART

STRATED FULLET IN DUSS

Overall	97-17
Home	45-4
Away	31-5
Neutral	21-8
College Football Playoffs	5-1
CFP National Championship	2-1
NFL Stadiums	19-8
Home vs Ranked Opponents	13-1
Away vs Ranked Opponents	7-5
Neutral vs Ranked Opponents	16-8
Home vs Top-10 Opponents	6-(
Away vs Top-10 Opponents	1-3
Neutral vs Top-10 Opponents	12-0
Day Game	64-13
Night Game	33-4
After Bye Week	10-2
*SEC	*60-15
SEC East	43-5
*SEC West	17-10
Non-Conference	
	36-2
UGA Scores First	69-9
Opponent Scores First	27-9
Leading at Half	80-4
Trailing at Half	14-12
Tied at Half	3-1
Overtime	1-2
Scoring 30 or More Points	70-2
Scoring 20 or More Points	91-1(
Scoring 20 or Less Points	6-7
<b>Rushing For Less Than 100 Yards</b>	4-7
Rushing For Over 100 Yards	92-10
Rushing For Over 200 Yards	54-2
Passing For Less Than 100 Yards	4-(
Passing For Over 300 Yards	27-3
Total Offense Less Than 300 Yards	4-5
Total Offense More Than 400 Yards	71-8
Allowing 20 or Less Points	76-1
Allowing 20-29 Points	20-7
Allowing 30-39 Points	1-5
Allowing 40 or More Points	2-5
Allowing Less Than 100 Yards Rushing	58-1
Allowing Less Than 300 Yards Total Offense	60-3
Allowing 400 or More Yards Total Offense	5-9
Having a 100 Yard Rusher	36-3
Allowing a 100 Yard Rusher	4-4
No Turnovers	35-3
No Takeaways	21-8
After A Loss	13-3
August	2-0
September Ortober	32-2
October	21-0
November	29-3
December	7-4
January	5-2

* Includes 2017 SECCG win; 2018 SECCG app.; 2018 CFP National Champ.; 2019 SECCG app.; 2021 SECCG App.; 2022 CFP National Champ. win; 2022 SECCG win; 2023 SECCG app.

#### Academic & Community Service In The Smart Era

* The University of Georgia ranked No. 20 in *U.S. News & World Report's* 2024 ranking of the best public universities in the nation, marking the eighth consecutive year that UGA has placed in the top 20.

*The 2024 Bulldogs feature nine players who will get to wear the "SEC Graduate" patch on their uniform: **Carson Beck, Warren Brinson, Luke Collins, Beau Gardner** (UCLA), **Charlie Ham** (Duke, also has a master's in management studies), **Dan Jackson, Micah Morris, Xavier Truss** and **Benjamin Yurosek** (Stanford).

* In 2023, offensive lineman Chad Lindberg was named an Academic All-American.

* Georgia has had 242 players make the SEC Academic Honor Roll in the Kirby Smart era including a high of 43 from the 2023 team.

* Under Smart, 18 Bulldogs have been named National Football Foundation (NFF) Hampshire Society Members. The society is comprised of football players from all divisions who maintained a cumulative GPA of 3.2 or better throughout their career, were starters or significant contributors and have completed their final year of playing eligibility. The most recent members were Chad Lindberg, Ladd McConkey, Sedrick Van Pran and Jared Zirkel.

* McConkey, a 2nd round pick of the L.A. Chargers, became the 15th Bulldog since 1966 to be named a Campbell Trophy finalist and NFF National Scholar-Athlete Award winner. He received an \$18,000 postgraduate scholarship to use when he's done playing professional football. Georgia leads the SEC and is tied for sixth nationally with its 15 honorees.

* In the area of community service in 2024, **Malaki Starks** became the 24th Bulldog since 1992 to earn a spot on the AFCA Good Works Team, which honors 22 men annually. Georgia's 24 recipients leads the nation.

* Members of the 2024 squad took part in the 20th annual Bulldogs Battling Breast Cancer charity golf tournament this past summer. It has raised more than \$2 million since the event began in 2004.

*In October of 2023, the team participated in the Chick-fil-A Dawg Bowl. It was led by former Bulldog coach Mark Richt and raised more than \$750,000 for Parkinson's and Crohn's disease awareness.

* Former Bulldog defensive lineman Travon Walker, who was the No. 1 overall draft pick in 2022 (Jacksonville) donated \$44,000 to the UGA Athletic Association with the money earmarked for athletic training. It was a part of a series of donations made by his foundation.

* Former All-American and NFL linebacker Jarvis Jones, who currently serves as UGA football's Player Connection Coordinator, was one of three former Bulldog greats selected to the UGA Athletic Association's 2023 class for the Circle of Honor. It is the highest honor a Bulldog can receive.

* NFL veteran Fernando Velasco (UGA 2003-07) was named to UGA's 40 Under 40 Class of 2023. Currently, he is Director of Player Development for the Atlanta Falcons.

* In September of 2020, it was announced that Kirby and Mary Beth Smart contributed \$1 million to UGA to go towards the Athletic Association's new social justice program, scholarships for senior athletes whose seasons were affected by the pandemic and the expansion of the football program.

# Development Leads Bulldogs To NFL Career

■ In the Kirby Smart era, 63 Bulldogs have been selected in the NFL Draft.

• Eight Bulldogs were selected in the 2024 NFL draft including two in the first round.

Georgia had a record 15 players selected in the 2022 draft including five in the first round starting with the No. 1 overall pick, Travon Walker, DL (Jacksonville).

Ten Bulldogs were selected in the 2023 NFL draft with three in the first round.

# 57 Bulldogs On NFL Teams In 2024

Lorenzo Carter, LB *John FitzPatrick, TE *Zion Logue, DT *Monty Rice, LB Charlie Woerner, TE Ben Cleveland, OL Nick Moore, SN Roquan Smith, LB *Lewis Cine, S James Cook, RB Sedrick Van Pran, C D'Andre Swift, RB *Trey Hill, C *Kendall Milton, RB Amarius Mims, OL ^Nick Chubb, RB *Jake Fromm, QB Javon Bullard, DB Eric Stokes, DB Quay Walker, LB Devonte Wyatt, DL Kamari Lassiter, CB +Tyson Campbell, DB Travon Walker, DL Mecole Hardman, WR Malik Herring, DL Brock Bowers, TE John Jenkins, DL Christopher Smith, DB Zamir White, RB Ladd McConkey, WR

Atlanta Falcons Atlanta Falcons Atlanta Falcons Atlanta Falcons Atlanta Falcons Baltimore Ravens Baltimore Ravens Baltimore Ravens **Buffalo Bills Buffalo Bills Buffalo Bills** Chicago Bears Cincinnati Bengals Cincinnati Bengals Cincinnati Bengals Cleveland Browns Detroit Lions Green Bay Packers Green Bay Packers Green Bay Packers Green Bay Packers Houston Texans Jacksonville Jaguars Jacksonville Jaguars Kansas City Chiefs Kansas City Chiefs Las Vegas Raiders Las Vegas Raiders Las Vegas Raiders Las Vegas Raiders Los Angeles Chargers

Jamaree Salyer, OL Los Angeles Chargers Stetson Bennett, QB Los Angeles Rams +Derion Kendrick, DB Los Angeles Rams Warren McClendon, OL Los Angeles Rams Matthew Stafford, QB Los Angeles Rams Channing Tindall, LB Miami Dolphins ^Isaiah Wynn, OL Miami Dolphins New England Patriots David Andrews, C *Lawrence Cager, WR New York Giants Azeez Ojulari, LB New York Giants Andrew Thomas, OL New York Giants Jalen Carter, DL Philadelphia Eagles Jordan Davis, DL Philadelphia Eagles Nakobe Dean, LB Philadelphia Eagles Kelee Ringo, DB Philadelphia Eagles *Marcus Rosemy-Jacksaint, WR Philadelphia Eagles Philadelphia Eagles Nolan Smith, LB Broderick Jones, OL Pittsburgh Steelers George Pickens, WR Pittsburgh Steelers Darnell Washington, TE Pittsburgh Steelers Robert Beal, DL San Francisco 49ers Chris Conley, WR San Francisco 49ers Leonard Floyd, LB San Francisco 49ers Kenny McIntosh, TB Seattle Seahawks Jake Camarda, P Tampa Bay Buccaneers Tykee Smith, S Tampa Bay Buccaneers As of Sept. 24, 2024

*practice squad; +injured reserve; ^physically unable to perform

university of georgia® home of the bulldogs* athens, ga 30602

# YEARLY RESULTS IN THE **SMART ERA**

#### 2016 (8-5, 4-4 SEC); Final Rank: NR/NR Captains: M. Smith (Def.); N. Chubb, B. Kublanow, S. Michel (Off.)

	-			
Date	UGRk	OppRk	Opp.	Result City
9/3	18	22	vs. UNC	W, 33-24 Atlanta*
9/10	9	-	Nicholls	W, 26-24 Athens
9/17	16	-	@ Missouri	W, 28-27Columbia, MO*
9/24	12	23	@ Ole Miss	L, 45-14 Oxford, MS
10/1	25	11	Tennessee	L, 34-31 Athens
10/9	-	-	@ S. Carolina	W, 28-14 Columbia, SC
10/15	-	-	Vanderbilt	L, 17-16 Athens
10/29	-	14	vs. Florida	L, 24-10 Jacksonville, FL
11/5	-	-	@ Kentucky	W, 27-24Lexington, KY*
11/12	-	9	Auburn	W, 13-7 Athens
11/19	-	-	UL-Lafayette	W, 35-21 Athens
11/26	-	-	Ga. Tech	L, 28-27 Athens
		AUTO	ZONE LIBER	TY BOWL
12/30	-	-	vs. TCU	W, 31-23 Memphis, TN

#### 2017 (13-2, 7-1 SEC); Final Rank: 2/2 SEC CHAMPIONS

Captains: R. Smith (Def.); N. Chubb, S. Michel, I Wynn (Off)

	I. wynn (OII.)						
Date	UGRk	OppRk	Opp.	ResultCity			
9/2	15	-	App. State	W, 31-10 Athens*			
9/9	15	24	@ Notre Dam	eW, 20-19 South Bend, IN*			
9/16	13	-	Samford	W, 42-14 Athens			
9/23	11	17	Miss. State	W, 31-3 Athens*			
9/30	7	-	@ Tennessee	W, 41-0 Knoxville, TN			
10/7	5	-	@ Vanderbilt	W, 45-14Nashville, TN			
10/14	4		Missouri	W, 53-14 Athens*			
10/28	3		vs. Florida	W, 42-7 Jacksonville, FL			
11/4	2		S. Carolina	W, 24-10 Athens			
11/11	2	10	@ Auburn	L, 40-17 Auburn, AL			
11/18	7		Kentucky	W, 42-13 Athens			
11/25	7		@ Ga. Tech	W, 38-7Atlanta			
		SEC	CHAMPIONS	HIP GAME			
12/2	6	4	vs. Auburn	W, 28-7Atlanta			
	F	ROSE BO	OWL GAME (O	CFP Semifinal)			
1/1	3	2	vs. Oklahoma	W, 54-48 (2OT)Pasadena, CA			
		CFP	CHAMPIONSI	HIP GAME			
1/8	3	4	vs. Alabama	L, 26-23 (OT)Atlanta*			

#### 2018 (11-3, 7-1 SEC); Final Rank: 7/8 SEC EASTERN CHAMPIONS Captains: J. Ledbetter (Def.); J. Fromm (Off.), L. Gaillard, E. Holvfield

L. Gamaru, E. Holyneid					
Date	UGRk	OppRk	Opp.	ResultCity	
9/1	3	-	Austin Peay	W, 45-0 Athens	
9/8	3	24	@ S. Carolina	W, 41-17 Columbia, SC	
9/15	3	-	Mid. Tenn.	W, 49-7 Athens	
9/22	2	-	@ Missouri	W, 43-29Columbia, MO	
9/29	2	-	Tennessee	W, 38-12Athens	
10/6	2	-	Vanderbilt	W, 41-13 Athens*	
10/13	2	13	@ LSU	L, 36-16 Baton Rouge LA	
10/27	7	9	vs. Florida	W, 36-17 Jacksonville, FL	
11/3	6	9	@ Kentucky	W, 34-17 Lexington, KY	
11/10	5	24	Auburn	W, 27-10Athens*	
11/17	5	-	UMass	W, 66-27 Athens	
11/24	5	-	Ga. Tech	W, 45-21 Athens	
		SEC	CHAMPIONSH	IIP GAME	
12/1	4	1	vs. Alabama	L, 35-28 Atlanta	
		ALL	STATE SUGA	R BOWL	
1/1	5	15	vs. Texas	L, 28-21 New Orleans, LA	

### 2019 (12-2, 7-1 SEC); Final Rank: 4/4 SEC EASTERN CHAMPIONS

#### Captains: J. Fromm, A. Thomas, D. Swift (Off.), J.R. Reed (Def.)

UGRk			ResultCity
3	-	@ Vanderbilt	W, 30-6Nashville, TN
3	-	Murray St.	W, 63-17 Athens
3	-	Arkansas St.	W, 55-0 Athens
2	7	Notre Dame	W, 23-17 Athens*
3	-	@ Tennessee	W, 43-14Knoxville, TN
3	-	S. Carolina	L, 20-17 (2OT) Athens
10	-	Kentucky	W, 21-0 Athens*
8	6	vs. Florida	W, 24-17 Jacksonville, FL
6	-	Missouri	W, 27-0 Athens*
5	12	@ Auburn	W, 21-14 Auburn, AL
4	24	Texas A&M	W, 19-13Athens
4	-	@ Ga. Tech	W, 52-7 Atlanta
	3 3 2 3 3 10 8 6 5 4	UGRk         OppR/s           3         -           3         -           3         -           2         7           3         -           3         -           10         -           8         6           6         -           5         12           4         24	3     -     @ Vanderbilt       3     -     Murray St.       3     -     Arkansas St.       2     7     Notre Dame       3     -     @ Tennessee       3     -     @ Scarolina       10     -     Kentucky       8     6     vs. Florida       6     -     Missouri       5     12     @ Auburn       4     24     Texas A&M

10			
10	2	vs. LSU	L, 37-10 Atlanta
		ALLSTATE SU	GAR BOWL
5	7	vs. Baylor	W, 26-14.New Orleans, LA*
	10	10 2	ALLSTATE SU

Captains: R. LeCounte, A. Ojulari, M. Rice, J. Salyer, Z. White

Date	UGRk	OppRk	Opp.	Result City
9/26	4	-	@ Arkansas	W, 37-10 Fayetteville, AR
10/3	4	7	Auburn	W, 27-6 Athens*
10/10	3	14	Tennessee	W, 44-21 Athens
10/17	3	2	@ Alabama	L, 41-24 Tuscaloosa, AL
10/31	5	-	@ Kentucky	W, 14-3 Lexington, KY
11/7	5	8	vs. Florida	L, 44-28 Jacksonville, FL
11/21	13	-	Miss. State	W, 31-24 Athens*
11/28	13	-	@ S. Carolina	W, 45-16Columbia, SC
12/12	12	25	@ Missouri	W, 49-14 Columbia, MO
12/19	10	-	Vanderbilt	CanceledAthens
		CH	CK-FIL-A PE	ACH BOWL
1/1	10	8	vs. Cincinnati	W, 24-21Atlanta

#### 8 vs. Cincinnati W. 24-21..... .....Atlanta

#### 2021 (14-1, 8-0 SEC); Final Rank: 1/1 **CFP NATIONAL CHAMPIONS**

C	Captains: J. Davis, N. Dean, J. Salyer, Z. White					
Date	ŪGRk	OppRk	Opp.	Result City		
9/4	5	3	vs. Clemson	W, 10-3 Charlotte, NC*		
9/11	2	-	UAB	W, 56-7 Athens		
9/18	2	-	S. Carolina	W, 40-13 Athens*		
9/25	2	-	@ Vanderbilt	W, 62-0 Nashville, TN		
10/2	2	8	Arkansas	W, 37-0 Athens		
10/9	2	18	@ Auburn	W, 34-10 Auburn, AL		
10/16	1	11	Kentucky	W, 30-13 Athens		
10/30	1	-	vs. Florida	W, 34-7Jacksonville, FL		
11/6	1	-	Missouri	W, 43-6 Athens		
11/13	1	-	@ Tennessee	W, 41-17Knoxville, TN		
11/20	1	-	Char. Sou.	W, 56-7 Athens		
11/27	1	-	@ Ga. Tech	W, 45-0 Atlanta		
		SEC	CHAMPIONS	SHIP GAME		
12/4	1	4	vs. Alabama	L, 41-24 Atlanta		
	CAPITA	L ONE O	RANGE BOW	L GAME (CFP Semifinal)		
12/31	3	2	vs. Michigan	W, 34-11 Miami, FL*		
	CFP CHAMPIONSHIP GAME					

1/10 3 vs. Alabama W, 33-18 .... Indianapolis, IN* 1

#### 2022 (15-0, 8-0 SEC); Final Rank: 1/1 CFP NATIONAL CHAMPIONS, SEC CHAMPIONS

#### Captains: S. Bennett, Sedrick Van Pran (Off.), Christopher Smith, Nolan Smith (Def.) City Data UCPk OnnPk Onn Docult

Date	UGKK	Орркк	Opp.	ResultCity
9/3	3	11	vs. ^~Oregon	W, 49-3 Atlanta*
9/10	2	-	Samford	W, 33-0 Athens
9/17	1	-	@ S. Carolina	W, 48-7Columbia, SC
9/24	1	-	Kent State	W, 39-22Athens
10/1	1	-	@ Missouri	W, 26-22Columbia, MO*
10/8	2	-	Auburn	W, 42-10Athens
10/15	1	-	Vanderbilt	W, 55-0 Athens
10/29	1	-	vs. Florida	W, 42-20Jacksonville, FL
11/5	3	1	Tennessee	W, 27-13 Athens
11/12	1	-	@ Miss. State	W, 45-19Starkville, MS*
11/19	1	-	@ Kentucky	W, 16-6 Lexington, KY
11/26	1	-	Ga. Tech	W, 37-14Athens
		SEC	CHAMPIONS	SHIP GAME
12/3	1	14	vs. LSU	W, 50-30 Atlanta
	CHICK	-FIL-A P	EACH BOWL	GAME (CFP Semifinal)
12/31	1	4	vs. Ohio State	W, 42-41 Atlanta*
		CFF	P CHAMPIONS	SHIP GAME
1/9/23	1	3	vs. TCU	W, 65-7Inglewood, CA*

# 2023 (13-1, 8-0 SEC); Final Rank: 4/3 SEC EASTERN CHAMPIONS

#### Captains: C. Beck, J. Bullard, K. Lassiter, M. Rosemy-Jacksaint, S. Van Pran

Date	UGRk	OppRk	Ŏpp.	ResultCity
9/2	1	-	UT Martin	W, 48-7 Athens*
9/9	1	-	Ball State	W, 45-3 Athens
9/16	1	-	S. Carolina	W, 24-14Athens
9/23	1	-	UAB	W, 49-21Athens
9/30	1	-	@ Auburn	W, 27-20Auburn, AL
10/7	1	20	Kentucky	W, 51-13Athens
10/14	1	-	@ Vanderbilt	W, 37-20Nashville, TN
10/28	1	-	vs. Florida	W, 43-20 Jacksonville, FL
11/4	2	12	Missouri	W, 30-21Athens
11/11	2	9	Ole Miss	W, 52-17Athens
11/18	1	18	@ Tennessee	W, 38-10Knoxville, TN

#### 11/25 1 @ Ga. Tech W. 31-23.. Atlanta SEC CHAMPIONSHIP GAME 12/2 1 8 vs. Alabama L, 27-24... Atlanta CAPITAL ONE ORANGE BOWL 12/30 6 5 vs. Fla. State W, 63-3 .... Miami Gardens, FL

#### 2024 (3-1, 1-1 SEC); Current Rank: 5/5

Rk

C	Captains: (TBA, announced after the season)					
Date	ÛGRk	OppRk	Opp.	Result City		
8/31	1	14	vs. ~Clemson	W, 34-3 Atlanta		
9/7	1	-	Tenn. Tech	W, 48-3 Athens		
9/14	1	-	@ Kentucky	W, 13-12Lexington, KY*		
9/28	2	4	@ #Alabama	L, 41-34 Tuscaloosa, AL*		
10/5	5	-	Auburn	Athens		
10/12			Miss. State	Athens		
10/19			@ Texas	Austin, TX		
11/2			vs. Florida	Jacksonville, FL		
11/9			@ Ole Miss	Oxford, MS		
11/16			Tennessee	Athens		
11/23			UMASS	Athens		
11/29			Ga. Tech	Athens*		

*Night Game; NOTE: AP rankings until CFP rankings. 2024 CFP rankings begin Nov. 5 ~Mercedes-Benz Stadium

#### Most Games Coaching AP No. 1 Team

Rk	Coach	Games	Rec.	Pct.
1.	Nick Saban	98	88-10	89.8
T2.	Bobby Bowden	45	40-5	88.9
T2.	Woody Hayes	45	40-4-1	90.0
4.	Kirby Smart	*35	33-2	94.3

*In school history, Georgia has played 45 games as the No. 1 ranked team and has a record of 41-4 in those contests (91.1%). Prio to Smart, these games were in 1942 (2-1), 1980 (3-0), 1982 (2-1) and 2008 (1-0).

#### Most Wins By Current Senior Classes

	(Since 2021)
School	Rec.
GEORGIA	45-3

1.	GEORGIA	45-3
2.	Michigan	44-4
3.	Alabama	40-6

#### Most Wins By A Senior Class

Rk	School	Rec.	Years							
T1.	Clemson	55-4	2016-19							
T1.	Clemson	55-4	2015-18							
T1.	Alabama	55-4	2015-18							
T10.	*GEORGIA	50-4	2020-23							
*school record										

#### Longest Active Bowl Streaks

Rk 1.	School GEORGIA	Start <b>1997</b>	2023 Bowl Orange	Streak 27
2.	Oklahoma	1999	Alaamo	25
3.	Wisconsin	2002	ReliaQuest	22

# **Most Bowl Game Appearances**

Rk	School	Bowls	
1.	Alabama	77	
1.	GEORGIA	62	

<ol><li>Texas</li></ol>	59
-------------------------	----

# 2024 Georgia Numerical Roster

🕒 Georgia Bulldogs

No	Name	Pos	CI	Ht	Wt	Fvn	Hometown (Previous School)		Name					Fvn	Hometown (Previous School)
						-	Tampa, Fla. (Jesuit HS)		Patrick Hester					-	Johns Creek, Ga. (Army/Northview HS)
0							San Diego, Calif. (Lincoln HS)	45	Jacob Hardie						Olney, Md. (Our Lady of Good Counsel)
1	Trevor Etienne	RB					Jennings, La. (Florida/Jennings HS)	46	Danny Curran						Marietta, Ga. (Lassiter HS)
1	Ellis Robinson IV	DB	Fr.	6-0	180	HS	New Haven, Conn. (IMG Academy)	46	Luke Raab	SN	Fr.	6-2	215	Fr.	Brentwood, Tenn. (Brentwood Academy)
2	Smael Mondon, Jr.	ILB	Sr.	6-3	235	3VL	Dallas, Ga. (Paulding County HS)	47	Sam Shurtleff	OLB	RSr.	6-3	240	SQ	Watkinsville, Ga. (Nebraska/Oconee County HS)
2	Nitro Tuggle	WR	Fr.	6-1	190	HS	Goshen, Ind. (Northwood HS)	47	Will Taylor						Milton, Ga. (Cambridge HS)
3	CJ Allen						Barnesville, Ga. (Lamar County HS)	48	Cooper Johnson						Cumming, Ga. (West Forsyth HS)
3	Nate Frazier						Compton, Calif. (Mater Dei)	49	Luke Collins						Birmingham, Ala. (Birmingham Prep)
4	KJ Bolden						Buford, Ga. (Buford HS)	51	Will Snellings						Fayetteville, Ga. (Whitewater HS)
4 5	Oscar Delp						Cumming, Ga. (West Forsyth HS)	51 52	Malachi Toliver Christen Miller						Cartersville, Ga. (Cartersville HS) Ellenwood, Ga. (Cedar Grove HS)
5	Raylen Wilson						Converse, Texas (Judson HS) Tallahassee, Fla. (Lincoln HS)	52 52	Michael Uini						Kempner, Texas (Copperas Cove HS)
6	Daylen Everette	DB					Norfolk, Va. (IMG Academy)	53	Dylan Fairchild						Cumming, Ga. (West Forsyth HS)
6	Dominic Lovett						Belleville, Ill. (Missouri/East St. Louis HS)		Jamaal Jarrett						Greensboro, N.C. (Grimsley HS)
7	Daniel Harris						Miami, Fla. (Gulliver Prep HS)	55	Jared Wilson						Winston-Salem, N.C. (West Forsyth HS)
7	Lawson Luckie	TE	So.	6-4	240	1VL	Norcross, Ga. (Norcross HS)	56	Micah Morris	OL	RJr.	6-4	330	2VL	Kingsland, Ga. (Camden County HS)
8	Joenel Aguero	DB	So.	5-11	205	1VL	Lynn, Mass. (St. John's Prep)	56	Nasir Johnson	DL	Fr.	6-6	340	HS	Dublin, Ga. (Dublin HS)
8	Colbie Young	WR	Sr.	6-3	215	TR	Binghamton, N.Y. (Miami/Binghamton HS)	57	Monroe Freeling						Isle of Palms, S.C. (Oceanside Collegiate Academy)
9	Justyn Rhett						Las Vegas, Nev. (Bishop Gorman HS)	58	Marques Easley						Peoria, Ill. (Kankakee HS)
10	Jaden Rashada							59	Bo Hughley						Fairburn, Ga. (Langston Hughes HS)
10							Nokomis, Fla. (Venice HS)	60	Beau Gardner						San Francisco, Calif. (UCLA/St. Ignatius College Prep)
11	Arian Smith Jalon Walker						Bradley, Fla. (Lakeland HS)	60 61	Henry Peagler Nic Reeves				290 295		Blackshear, Ga. (Pierce County HS) Warner Robins, Ga. (Warner Robins HS)
11 12							Salisbury, N.C. (Salisbury HS) Webster, Texas (Clear Lake HS)	64	Jahzare Jackson				348		San Diego, Calif. (Overtime Elite)
12	Ryan Puglisi						Paxton, Mass. (Avon Old Farms HS)	66							Ringgold, Ga. (Heritage HS)
13							Las Vegas, Nev. (USC/Desert Pines HS)	67	Clinton Barlow					-	Charlotte, N.C. (Charlotte Catholic)
13	Mykel Williams						Columbus, Ga. (Hardaway HS)	69	Tate Ratledge						Rome, Ga. (Darlington School)
14	Gunner Stockton						Tiger, Ga. (Rabun County HS)	70	Daniel Calhoun						Marietta, Ga. (Walton HS)
15	Carson Beck	QB	RSr.	6-4	220	3VL	Jacksonville, Fla. (Mandarin HS)	71	Earnest Greene III	OL	RSo	. 6-4	320	1VL	Los Angeles, Calif. (St. John Bosco HS)
15	Demello Jones	DB	Fr.	6-1	185	HS	Swainsboro, Ga. (Swainsboro HS)	72	Jamal Meriweather	OL	RFr.	6-7	305	HS	Brunswick, Ga. (Brunswick HS)
16	Maurice Hayes						Perry, Ga. (Perry HS)	73	Xavier Truss	OL	RSr.	6-7	320	4VL	West Warwick, R.I. (Bishop Hendricken HS)
16							Nashville, Tenn. (Vanderbilt/Christ Presbyterian Academy)		Drew Bobo						Auburn, Ala. (Auburn HS)
17	Colter Ginn						Perry, Ga. (Perry HS)	75	Tate Nelms						Woodstock, Ga. (Etowah HS)
17	Dan Jackson						Gainesville, Ga. (North Hall HS)	76 70	Marcus Harrison						Buffalo, N.Y. (St. Francis HS)
18 18	Chris Cole Sacovie White						Salem, Va. (Salem HS)	78 79	Nazir Stackhouse Nyier Daniels						Stone Mountain, Ga. (Columbia HS)
18							Cartersville, Ga. (Cass HS) Conroe, Texas (Oak Ridge HS)	80	Brandon Moody						Newark, N.J. (Bergen Catholic HS) Monroe, Ga. (Berry College/Monroe Area HS)
20							Mableton, Ga. (Pebblebrook HS)	81	Jeremy Bell						Homerville, Ga. (Clinch County HS)
20	JaCorey Thomas						Orlando, Fla. (Boone HS)	82	Colton Heinrich						Coral Springs, Fla. (Cardinal Gibbons HS)
22	Jake Pope						Cumming, Ga. (Alabama/Buford HS)	83	Cole Speer						Calhoun, Ga. (Calhoun HS)
22	Branson Robinson						Canton, Miss. (Germantown HS)	84	Ben Yurosek	TE	Gr.	6-4	245	TR	Bakersfield, Calif. (Stanford/Bakersfield Christian)
23	Ondre Evans	DB	Fr.	6-0	195	HS	Franklin, Tenn. (Christ Presbyterian Academy)	86	Dillon Bell	WR	Jr.	6-1	210	2VL	Houston, Texas (The Kinkaid School)
23	Jaden Reddell	ΤE	Fr.	6-4	240	HS	Raymore, Mo. (Raymore-Peculiar HS)	87	Jordan White						Carrollton, Ga. (Carrollton HS)
24	Malaki Starks	DB					Jefferson, Ga. (Jefferson HS)	89	Henry Delp						Cumming, Ga. (West Forsyth HS)
25	Collin Gill						Fort Washington, Md. (Oregon/St. John's College HS)	90 91	Drew Miller	P					Mediapolis, Iowa (Mediapolis HS)
26	Collin Drake	-				~	Ennis, Texas (Ennis HS) Olivette, Mo. (IMG Academy)		Justin Greene Peyton Woodring						Dacula, Ga. (Mountain View HS) Lafayette, La. (Ascension Episcopal HS)
26 27	Sam M'Pemba Sam Bush						Athens, Ga. (Athens Academy)		Liam Badger						Cumming, Ga. (Kennesaw State/West Forsyth HS)
27	Chris Peal						Charlotte, N.C. (Providence Day School)		Jordan Thomas						Hackensack, N.J. (Don Bosco Prep HS)
28	Walter Blanchard						Columbus, Ga. (Brookstone School)	92	Brett Thorson	Р	Jr.	6-2	235	2VL	Melbourne, Australia (ProKick Australia)
28	Kris Jones						Stafford, Va. (Fairfax HS)	93	Tyrion Ingram-Dawkins	DL	RJr.	6-5	280	3VL	Gaffney, S.C. (Gaffney HS)
29	Luke Bennett	WR	RSo.	.5-11	175	SQ	Blackshear, Ga. (Pierce County HS)	94	Henry Bates						Waycross, Ga. (Ware County HS)
29	Gabe Harris, Jr.	OLB	So.	6-4	260	1VL	Thomasville, Ga. (IMG Academy)	94	Xzavier McLeod						Camden, S.C. (South Carolina/Camden HS)
30							Kennesaw, Ga. (IMG Academy)	95 95	Charlie Ham Nnamdi Ogboko						Atlanta, Ga. (Duke/Westminster School) Durham, N.C. (South Garner HS)
30	Gannon Hearst						Johns Creek, Ga. (Limestone Univ/Greater Atlanta Christian School)	97	Warren Brinson						Savannah, Ga. (IMG Academy)
31	Kyron Jones						Charlotte, N.C. (Charlotte Christian HS)	98	Noah Jones						Cairo, Ga. (Cairo HS)
31 32	Wade Penn Chaz Chambliss						Atlanta, Ga. (Westminster HS) Carrollton, Ga. (Carrollton HS)	99							Shenandoah, Texas (Oak Ridge HS)
32	Cash Jones						Brock, Texas (Brock HS)								
33							Port St. Lucie, Fla. (The Benjamin School)					Р	roni	ıncia	ations
33	-						Atlanta, Ga. (Mays HS)	Jo	enel AgueroJ	loe-ne	ell uh				oderick Robinson IIRod-er-rick
35	Jacob Fleming						Atlanta, Ga. (Westminster School)	Jo	seph Jonah-Ajonye J	OAN	-uh A	JÕHN	l-yeal	ı D	enton ShamburgerSham-burger
35	Kavon Townsend	WR	Jr.	6-1	215	TR	Conroe, Texas (El Camino College/Oak Ridge HS)		oy Bowles 1az Chambliss						am ShurtleffShirt-luff azir Stackhousenah-ZEER
37	Izayah Reeves	WR	Sr.	5-10	178	SQ	Long Island, N.Y. (Charleston/Monacan HS)		evor Etienne						Ialaki StarksMAL-uh-KAI
37	Henry Waller						Evans, Ga. (Westminster Schools of Augusta)	Da	aylen Everette			Day	-lynr	ı Ja	acorey ThomasJuh-corey
38	Brandon Mathis						Fayetteville, Ga. (West Georgia/Starrs Mill HS)		rrell Foster						fichael UiniYUNE-ee alon WalkerJAY-lun
39	Parker Jones						Albany, Ga. (Deerfield-Windsor School)	Bo	Hughley			Hug	gh-lee	e N	lykel Williamsmy-KELL
39	Miles Thornton						Tyrone, Ga. (Sandy Creek HS)		rion Ingram-Dawkin						amon Wilson IIDay-muhn
41	David Lalaian						Monroe, Ga. (Monroe Area HS)		maal Jarrett						aylen WilsonRay-lynn en YurosekYOU-rah-sek
41 43	Marek Briley						Atlanta, Ga. (Westminster School) Buford, Ga. (North Gwinnett HS)	Da	avid Lalaian		Luł	1-lay-	lee-ir	l I	
43	Ali Hall						Jacksonville, Fla. (GMC/Westside HS)		nael Mondon Jr m M'Pemba						
44	Jordan Hall						Jacksonville, Fla. (Westside HS)	Nı	namdi Ogboko	Na	muh-	dee C	)bokc	)	
							. ,		/an Puglisi ayah Reeves						
								12.				· L-L	., ui	-	

university of georgia* home of the bulldogs* athens, ga 30602

# $\bigcirc$

# 2024 Georgia Alphabetical Roster

					-		/11	abelica		U	50			
<u>No.</u>	Name	Pos.	Cl. Ht	Wt.	Exp.	Hometown (Previous School)	No.	Name	Pos.	Cl.	Ht.	Wt.	Exp.	Hometown (Previous School)
8	Joenel Aguero	DB	So. 5-1	1 205	1VL	Lynn, Mass. (St. John's Prep)	7	Lawson Luckie	TE	So.	6-4	240	1VL	Norcross, Ga. (Norcross HS)
3	CJ Allen	ILB	So. 6-1	235	1VL	Barnesville, Ga. (Lamar County HS)	38	Brandon Mathis	RB	RSo.	6-0	215	TR	Fayetteville, Ga. (West Georgia/Starrs Mill HS)
92	Liam Badger	PK	Jr. 6-0	195	SQ	Cumming, Ga. (Kennesaw State/West Forsyth HS)	94	Xzavier McLeod	DL	RFr.	6-4	315	TR	Camden, S.C. (South Carolina/Camden HS)
67	Clinton Barlow	DL	RFr. 6-5	321	HS	Charlotte, N.C. (Charlotte Catholic)	72	Jamal Meriweather	OL	RFr.	6-7	305	HS	Brunswick, Ga. (Brunswick HS)
94	Henry Bates	PK	RSo.5-1	1 190	SQ	Waycross, Ga. (Ware County HS)	52	Christen Miller	DL	RSo	6-4	305	2VL	Ellenwood, Ga. (Cedar Grove HS)
15	Carson Beck	QB	RSr. 6-4	220	3VL	Jacksonville, Fla. (Mandarin HS)	90	Drew Miller	Р	Fr.	6-2	210	HS	Mediapolis, Iowa (Mediapolis HS)
86	Dillon Bell	WR	Jr. 6-1	210	2VL	Houston, Texas (The Kinkaid School)	2	Smael Mondon, Jr.	ILB	Sr.	6-3	235	3VL	Dallas, Ga. (Paulding County HS)
81	Jeremy Bell	WR	Fr. 6-0	175	HS	Homerville, Ga. (Clinch County HS)	80	Brandon Moody	WR	Jr.	5-7	165	SQ	Monroe, Ga. (Berry College/Monroe Area HS)
29	Luke Bennett						56	Micah Morris						Kingsland, Ga. (Camden County HS)
28	Walter Blanchard	WR	RFr. 6-1	195	SQ	Columbus, Ga. (Brookstone School)	26	Sam M'Pemba	OLB	So.	6-3	250	1VL	Olivette, Mo. (IMG Academy)
74	Drew Bobo					Auburn, Ala. (Auburn HS)	75	Tate Nelms						Woodstock, Ga. (Etowah HS)
4	KJ Bolden							Nnamdi Ogboko			6-4			Durham, N.C. (South Garner HS)
33						Port St. Lucie, Fla. (The Benjamin School)		Henry Peagler			6-3			Blackshear, Ga. (Pierce County HS)
0	-					Tampa, Fla. (Jesuit HS)		Chris Peal			6-1			Charlotte, N.C. (Providence Day School)
43								Wade Penn			5-10		-	Atlanta, Ga. (Westminster HS)
97	Warren Brinson					Savannah, Ga. (IMG Academy)		Dwight Phillips Jr.						Mableton, Ga. (Pebblebrook HS)
27	Sam Bush					Athens, Ga. (Athens Academy)		Jake Pope						Cumming, Ga. (Alabama/Buford HS)
70	Daniel Calhoun					Marietta, Ga. (Walton HS)		Ryan Puglisi			6-3			Paxton, Mass. (Avon Old Farms HS)
32						Carrollton, Ga. (Carrollton HS)		Luke Raab	-					Brentwood, Tenn. (Brentwood Academy)
18						Salem, Va. (Salem HS)		Jaden Rashada						Pittsburg, Calif. (Arizona State/Pittsburg HS)
49	Luke Collins						69	Tate Ratledge						Rome, Ga. (Darlington School)
49						e · · · • • •		Jaden Reddell						
						, , , ,								Raymore, Mo. (Raymore-Peculiar HS)
79	Nyier Daniels					Newark, N.J. (Bergen Catholic HS)		-						Long Island, N.Y. (Charleston/Monacan HS)
89	Henry Delp							Nic Reeves						Warner Robins, Ga. (Warner Robins HS)
4	Oscar Delp					Cumming, Ga. (West Forsyth HS)		Justyn Rhett						Las Vegas, Nev. (Bishop Gorman HS)
26	Collin Drake					Ennis, Texas (Ennis HS)								Canton, Miss. (Germantown HS)
58	Marques Easley					Peoria, Ill. (Kankakee HS)								New Haven, Conn. (IMG Academy)
1	Trevor Etienne					Jennings, La. (Florida/Jennings HS)								San Diego, Calif. (Lincoln HS)
5								e					-	Atlanta, Ga. (Westminster School)
23	Ondre Evans					Franklin, Tenn. (Christ Presbyterian Academy)								Watkinsville, Ga. (Nebraska/Oconee County HS)
6	Daylen Everette					Norfolk, Va. (IMG Academy)								Bradley, Fla. (Lakeland HS)
53	Dylan Fairchild					<i>U</i> , ( <i>, , , , , , , , , ,</i>		Will Snellings						Fayetteville, Ga. (Whitewater HS)
35	Jacob Fleming							-						Calhoun, Ga. (Calhoun HS)
30						Kennesaw, Ga. (IMG Academy)								Stone Mountain, Ga. (Columbia HS)
3	Nate Frazier	RB	Fr. 5-10	) 205	HS	Compton, Calif. (Mater Dei)		Malaki Starks	DB	Jr.	6-1	205	2VL	Jefferson, Ga. (Jefferson HS)
57	Monroe Freeling	OL	So. 6-7	315	1VL	, , , , , , , , , , , , , , , , , , , ,		Gunner Stockton	QB	RSo.	6-1	215	1VL	Tiger, Ga. (Rabun County HS)
60	Beau Gardner							Will Taylor	WR	RFr.	6-2	195	SQ	Milton, Ga. (Cambridge HS)
25	Collin Gill	DB	RFr. 6-0	215	TR	Fort Washington, Md. (Oregon/St. John's College HS)	20	JaCorey Thomas	DB	Jr.	6-0	205	2VL	Orlando, Fla. (Boone HS)
17	Colter Ginn	QB	Fr. 6-3	203	HS	Perry, Ga. (Perry HS)	92	Jordan Thomas	DL	Fr.	6-5	315	HS	Hackensack, N.J. (Don Bosco Prep HS)
71	Earnest Greene III	OL	RSo. 6-4	320	1VL	Los Angeles, Calif. (St. John Bosco HS)	39	Miles Thornton	WR	RSo.	6-0	200	SQ	Tyrone, Ga. (Sandy Creek HS)
91	Justin Greene	DE	Fr. 6-4	275	HS	Dacula, Ga. (Mountain View HS)	92	Brett Thorson	Р	Jr.	6-2	235	2VL	Melbourne, Australia (ProKick Australia)
43	Ali Hall	DB	Jr. 6-1	201	SQ	Jacksonville, Fla. (GMC/Westside HS)	51	Malachi Toliver	OL	Fr.	6-5	320	HS	Cartersville, Ga. (Cartersville HS)
44	Jordan Hall	DL	So. 6-4	320	1VL	Jacksonville, Fla. (Westside HS)	35	Kavon Townsend	WR	Jr.	6-1	215	TR	Conroe, Texas (El Camino College/Oak Ridge HS)
95	Charlie Ham	PK	Gr. 6-2	200	TR	Atlanta, Ga. (Duke/Westminster School)	73	Xavier Truss	OL	RSr.	6-7	320	4VL	West Warwick, R.I. (Bishop Hendricken HS)
45	Jacob Hardie	RB	RSo. 5-9	180	SQ	Olney, Md. (Our Lady of Good Counsel)	2	Nitro Tuggle	WR	Fr.	6-1	190	HS	Goshen, Ind. (Northwood HS)
7	Daniel Harris	DB	So. 6-3	195	1VL	Miami, Fla. (Gulliver Prep HS)		Michael Uini						Kempner, Texas (Copperas Cove HS)
29	Gabe Harris, Jr.	OLB	So. 6-4	260	1VL	Thomasville, Ga. (IMG Academy)	11	Jalon Walker						Salisbury, N.C. (Salisbury HS)
76	Marcus Harrison	OL	Fr. 6-8	330	HS	Buffalo, N.Y. (St. Francis HS)		Henry Waller						Evans, Ga. (Westminster Schools of Augusta)
16	Maurice Hayes	CB	Fr. 6-0	180	HS	Perry, Ga. (Perry HS)								Ringgold, Ga. (Heritage HS)
30	Gannon Hearst	RB	RSo.6-0	200	TR	Johns Creek, Ga. (Limestone Univ/Greater Atlanta Christian School)		Jordan White						Carrollton, Ga. (Carrollton HS)
82	Colton Heinrich					Coral Springs, Fla. (Cardinal Gibbons HS)								Cartersville, Ga. (Cars HS)
44	Patrick Hester					Johns Creek, Ga. (Army/Northview HS)								Conroe, Texas (Oak Ridge HS)
59	Bo Hughley					Fairburn, Ga. (Langston Hughes HS)		Mykel Williams						Columbus, Ga. (Hardaway HS)
12	Julian Humphrey	DB	RSo. 6-1	195	2VL	Webster, Texas (Clear Lake HS)	10	2						Nokomis, Fla. (Venice HS)
16						Nashville, Tenn. (Vanderbilt/Christ Presbyterian Academy)	55	Jared Wilson						
93	Tyrion Ingram-Dawkins	DL	RJr. 6-5	280	3VL	Gaffney, S.C. (Gaffney HS)								Winston-Salem, N.C. (West Forsyth HS)
17	Dan Jackson					Gainesville, Ga. (North Hall HS)								Tallahassee, Fla. (Lincoln HS)
64	Jahzare Jackson					San Diego, Calif. (Overtime Elite)								Lafayette, La. (Ascension Episcopal HS)
13						Las Vegas, Nev. (USC/Desert Pines HS)		Ben Yurosek						Bakersfield, Calif. (Stanford/Bakersfield Christian)
55	Jamaal Jarrett					Greensboro, N.C. (Grimsley HS)	8	Colbie Young	WR	Sr.	6-3	215	TR	Binghamton, N.Y. (Miami/Binghamton HS)
48	Cooper Johnson					Cumming, Ga. (West Forsyth HS)								
56	Nasir Johnson					Dublin, Ga. (Dublin HS)					Pr	onu	ncia	tions
33						Atlanta, Ga. (Mays HS)	Ioe	enel AgueroJo	oe_ne	11 uh-	awan	-roh	N	namdi OgbokoNamuh-dee Oboko
99						Shenandoah, Texas (Oak Ridge HS)		seph Jonah-Ajonye J						yan Puglisipug-GLEECE-ee
32	Cash Jones					Brock, Texas (Brock HS)	Tro	by Bowles			B	owls	Iz	ayah Reeves EYE-zay-uh
	Demello Jones							az Chambliss						oderick Robinson IIRod-er-rick
15 28						Swainsboro, Ga. (Swainsboro HS) Stafford, Va. (Eairfax HS)		evor Etienne						enton ShamburgerSham-burger am ShurtleffShirt-luff
28						Stafford, Va. (Fairfax HS)		rrell Foster						ari Shuruenshirt-lun azir Stackhousenah-ZEER
31	Kyron Jones					Charlotte, N.C. (Charlotte Christian HS)		lton Heinrich					M	Ialaki StarksMAL-uh-KAI
98 20	Noah Jones	Р				Cairo, Ga. (Cairo HS)		Hughley						corey ThomasJuh-corey
39	Parker Jones					Albany, Ga. (Deerfield-Windsor School)		rion Ingram-Dawkins naal Jarrett						lichael Uini
41	David Lalaian					Monroe, Ga. (Monroe Area HS)		ron Jones						llon WalkerJAY-lun Iykel Williamsmy-KELL
6	Dominic Lovett	WR	Sr. 5-10	J 187	IVL	Belleville, Ill. (Missouri/East St. Louis HS)	Da	vid Lalaian		. Luh	-lay-l	ee-in	D	amon Wilson II Day-muhn
								nael Mondon Jr						aylen Wilson
							Sa	m M'Pemba		EN	1-perr	-ouh	В	en Yurosek YOU-rah-sek

# THE LAST TIME IN A GAME GEORGIA HAD...

SCOTINE RATE TO ST

30 or more first downs - Florida State 2024 (36) 25-29 first downs - Alabama 2024 (25) 11-15 first downs - Kentucky 2024 (12) 10 or fewer first downs – Florida 2016 (8) 500 or more yards rushing - South Carolina 1974 (502) 400-499 or more yards rushing - UMass 2018 (426) 300-399 yards rushing - Florida State (372) 51-100 yards rushing - Alabama 2024 (80) 50 or fewer yards rushing - Cincinnati 2021 (45) Two 100-yard rushers - Missouri 2020 - White (126) & Edwards (103) 400 or more yards passing - Alabama (439) <u>300-399 yards passing – Tenn. Tech 2024 (332)</u> 51-100 yards passing - Tennessee 2017 (84) 50 or fewer yards passing - Kentucky 2019 (35) Zero yards passing - Auburn 1976 Two 100-yard passers - Vanderbilt 2021 - Bennett (151) & Daniels (129) Two 100-yard receivers - Alabama 2024 - Smith (132) & Bell (100) 100-yard rusher & receiver - Florida 2022 - Edwards (104) & Bowers (154) 600 or more yards total offense – Florida State 2024 (673) 500-599 yards total offense – Alabama 2024 (519) 150 or fewer yards total offense - Clemson 1990 (131) 100 or more plays total offense - Kentucky 1967 (105) 70 points – Northeast Louisiana 1994 (70) 60-69 points – Florida State 2024 (63) Zero points in the first half - Kentucky 2019 (0-0); Won 21-0 Zero points – Alabama 1995 (31-0) Five or more rushing TDs – Florida State 2024 (5) Five or more passing TDs – Tenn. Tech 2024 (5) Failed to score a TD - Florida 2015 Both Returned a punt & a kickoff for TDs - Kentucky 2014 Recorded a safety - Florida 2023 (Joenel Aguero) Five or more sacks – TCU 2023 (5) Both Blocked a punt & a field goal - Texas A&M 2009 Both Recovered & Returned Fumbles for TDs - Florida 2017 Zero punts - Vanderbilt 2023 Zero penalties - Georgia Tech 2021 Zero penalties & Zero turnovers - Northeast Louisiana 1997

#### IN A GAME A GEORGIA PLAYER...

Rushed 45 or more times - Herschel Walker vs. Florida 1981 (47) Rushed 30-44 times – Nick Chubb vs. North Carolina 2016 (32) Rushed for over 250 yards - Nick Chubb vs. Louisville 2014 (266) Rushed for 200-249 yards - Nick Chubb vs. North Carolina 2016 (222) Rushed for 150-199 yards - Kendall Milton vs. Georgia Tech 2023 (156) Had a run of 80 yards or more – D'Andre Swift vs. Kentucky 2018 (83) Had a run of 50-79 yards - Kendall Milton vs. Ole Miss 2023 (51) Attempted 60 or more passes - Cory Phillips vs. Georgia Tech 2000 (62) Attempted 50-59 passes - Carson Beck vs. Alabama 2024 (50) Attempted 40-49 passes - Stetson Bennett vs. Alabama 2021 (48) Completed 30 or more passes - Aaron Murray vs. Auburn 2013 (33) Completed 25-29 passes – Carson Beck vs. Kentucky 2023 (28) Passed for 400 yards or more -Carson Beck vs. Alabama 2024 (439) Passed for 350-399 yards - Carson Beck vs. Kentucky 2023 (389) Caught 10 or more passes - Brock Bowers vs. Alabama 2021 (10) Caught for 200 or more yards - Tavarres King vs. Michigan State 2012 (205) Caught for 150-199 yards - Brock Bowers vs. Auburn 2023 (157) Caught for 100-149 yards - Arian Smith vs. Alabama 2024 (132) Had 400 yards total offense - Carson Beck vs. Alabama 2024 (448) Scored four or more TDs - Stetson Bennett vs. TCU 2023 (4) Scored three TDs - Daijun Edwards vs. Auburn 2022 Rushed for four or more TDs - Washaun Ealey vs. Kentucky 2010 (5) Rushed for three TDs - Daijun Edwards vs. Auburn 2022 Passed for five or more TDs - Carson Beck vs. Tenn. Tech 2024 (5) Passed for four TDs - Carson Beck vs. Kentucky 2023 Caught three TD passes - Mohamed Massaquoi vs. Georgia Tech 2008 Caught two TD passes - Marcus Rosemy-Jacksaint vs. Tennessee 2023 Rushed for and received a TD - Dillon Bell vs. Alabama 2024 Passed for and received a TD – Dillon Bell vs. Tennessee 2023 Kicked four or more FGs - Jack Podlesny vs. Missouri 2022 (4) Blocked a PAT - Jalen Carter vs. Kentucky 2021 Blocked a FG - Nazir Stackhouse vs. LSU 2022 Blocked a FG & a PAT in a game - Ray Drew vs. Georgia Tech 2014 Blocked a punt - Joenel Aguero vs. Florida 2023 (Safety) Returned a punt for a TD - Mekhi Mews vs. Ball State 2023 (69) Returned a blocked FG for a TD - Christopher Smith vs. LSU (96) Returned a blocked punt for a TD – Eric Stokes Jr. vs. Missouri 2018 (8) Returned a kickoff for a TD - Terry Godwin vs. South Carolina 2016 (43) Returned a kickoff and a punt for a TD – Isaiah McKenzie vs. Kentucky 2014 (90,59) Returned an interception for a TD – Kyron Jones vs. UT-Martin 2023 (26) Recovered a fumble for a TD - Tyson Campbell vs. Georgia Tech 2019 (0) Returned a fumble for a TD – Monty Rice vs. Tennessee 2020 (20) Returned a blocked PAT for two points - Tim Wansley vs. Vanderbilt 2000 (86) Attempted a two-point conv. - C. Beck to Lawson Luckie vs. Alabama 2024 (1-for-2) and Carson Beck rush (unsuccessful) vs. Alabama 2024

Attempted an onside kick - Rodrigo Blankenship vs. Texas A&M 2019 (failed) Attempted a fake punt - Justin Fields vs. Alabama 2018 (2-yard rush, failed) Attempted a fake FG – Jake Camarda vs. Baylor 2020 (rush, succesful) Scored 10-14 points kicking – Peyton Woodring vs. Tenn. Tech 2024 (12) Scored 15 or more points kicking – Peyton Woodring vs. Kentucky 2023 (15) Kicked a 60-yard FG - Kevin Butler vs. Clemson 1984 (60) Kicked a 50-yard FG - Peyton Woodring vs. Clemson 2024 (55) Missed or had a PAT kick blocked - Jack Podlesny vs. TCU 2023 (miss) Threw five interceptions - Quincy Carter vs. South Carolina 2000 (5) Intercepted two passes - Javon Bullard vs. TCU 2023 Intercepted three passes - Tra Battle vs. Auburn 2006 Recovered two fumbles - Roquan Smith vs. Auburn (SEC CG) 2017 Had three or more sacks - Channing Tindall vs. Tennessee 2021 (3) Had four or more TFLs – Jordan Jenkins vs. Vanderbilt 2015 (5.5) Had a 70-vard punt - Brett Thorson vs. Tennessee 2022 (75) Had a 60-69 yard punt - Brett Thorson vs. Alabama (SEC CG) 2023 (60)

# IN A GAME AN OPPOSING TEAM HAD...

30 or more first downs – Florida 2020 (39) 25-29 first downs - Alabama 2021 (25) 10 or fewer first downs - Tenn. Tech 2024 (9) 400 or more yards rushing - Florida 2014 (418) 300-399 yards rushing - Georgia Tech 2014 (399) 250-299 yards rushing - LSU 2018 (275) **11-50 yards rushing –** Vanderbilt 2023 (18) **10 or fewer yards rushing –** Clemson 2021 (2) Negative yards rushing - Tennessee 2020 (-1) Two 100-yard rushers – Florida 2014 – Taylor (197) & Jones (192) 500 or more yards passing - LSU 2022 (502) 400-499 yards passing - Alabama 2021 (421) 350-399 yards passing - Alabama 2024 (374) 50 or fewer yards passing - Tenn. Tech 2024 (18) Zero yards passing - Cal State Fullerton 1992 Four or more TD rushes - Missouri 2018 (4) Four or more TD passes - Florida 2020 (4) Two 100-yard passers - LSU 2022 - Daniels (208) & Nussmeier (294) Two 100-yard receivers - Ohio State 2022 - Egbuka (112) & Harrison, Jr. (106) 600 or more yards of total offense - Kentucky 2000 (620) 500-599 yards of total offense – Alabama 2024 (547) 50 or more points - Tennessee 2006 (51) 40-49 points - Alabama 2024 (41) Zero points – Vanderbilt 2022 (55-0) More than 10 fumbles – Cal State Fullerton 1992 (13, lost 5) Recorded a safety - Alabama 2024 (Intentional Grounding) Five or more sacks - Alabama 2021 (CFP) (5) Blocked a punt - Missouri 2020 (Jake Camarda, punter) Blocked a FG – Kentucky 2020 (Jack Podlesny, kicker)

# IN A GAME AN OPPOSING PLAYER...

Rushed 40 or more times - Carnell Williams of Auburn 2001 (41) Rushed 35-39 times - Marcus Lattimore of South Carolina 2010 (37) Rushed 30-34 times – Najee Harris of Alabama 2020 (31) Rushed for 200 or more yards - Rodney Anderson of Oklahoma 2018 (201) Rushed for 150-199 yards - Najee Harris of Alabama 2020 (152) Had a run of 80 yards or more – Justin Vincent of LSU 2003 (87) Had a run of 50-79 yards - Jaylen Wright of Tennessee 2023 (75) Attempted 60 or more passes – Drew Brees of Purdue 1999 (60) Attempted 50-59 passes – Jacob Zeno of UAB 2023 (51) Attempted 45-49 passes - Ian Book of Notre Dame 2019 (47) Completed 40 or more passes – Will Rogers of Mississippi State 2020 (41) Completed 35-39 passes – Bryce Young of Alabama 2021 (CFP) (35) Passed for 500 or more yards - Jared Lorenzen of Kentucky 2000 (528) Passed for 400-499 yards - Bryce Young of Alabama 2021 (421) Passed for 350-399 yards - Jalen Milroe of Alabama 2024 (374) Caught 15 or more passes - Andy Isabella of UMass 2018 (15) Caught 10-14 passes – Eugene Wilson III of Tennessee 2023 (11) Caught for 200 or more yards - Cedric Tillman of Tennessee 2021 (200) Caught for 100-199 yards – Ryan Williams of Alabama 2024 (177) Scored four TDs - James Whalen of Kentucky 1999 (4) Rushed for and received a TD – Rex Burkhead of Nebraska 2013 Rushed for three or more TDs - Anthony Jennings of UL Lafayette 2016 (3) Returned a punt for a TD - Zavion Thomas of Mississippi State 2022 (63) Returned a blocked punt for a TD - Minkah Fitzpatrick of Alabama 2015 (1) Recovered a muffed punt for a TD - Nick Washington of Florida 2015 Returned a kickoff for a TD – Juanveh Thomas of Georgia Tech 2018 (100) Returned an interception for a TD - Jordan Battle of Alabama 2021 (42) Recovered a fumble for a TD - Kivon Bennett of Tennessee 2020 (0) Returned a fumble for a TD – Garris Schwarting of Charleston Southern 2021 (65) Attempted a fake punt - Fraser Masin of Ole Miss 2023 (rush attempt, successful) Attempted a fake FG - Michael McNeely of Florida 2014 (21 yard rush, successful) Attempted an onside kick - Jude Kelley of Georgia Tech 2022 (failed) Attempted a two-point conversion - J. Milroe to G. Bernard of Alabama 2024 (successful) Scored 10 or more points kicking – Aidan Birr of Georgia Tech 2023 (11) Kicked a 50-yard FG - Alex Raynor of Kentucky 2024 (51 & school rec. 55) Intercepted two passes – Derek Stingley of LSU 2019 (2)

university of georgia* home of the bulldogs* athens, ga 30602



	REC	URD: 3-1 (HOM	E: 1-0; R	ROAD	): 1-1; NEUTR/	AL: 1-0) • SE	<b>L: I-I</b> (HOME: (	D-0; ROAD: 1-1; N	EUTRAL: 0-0)
Date	Rank	Opponent	TV	W-L	Score Attend.	Top Rusher	Top Passer	Top Receiver	Top Tackler
8/31	1/1	& vs. 14/14 Clemson	ABC	W	34-3 78,827	Frazier (11-83)	Beck (23-33-278)	A. Smith (5-56)	Walker (6)
9/7	1/1	Tennessee Tech	SECN+	W	48-3 93,033	Etienne (5-78)	Beck (18-25-242)	A. Smith (4-73)	Allen (5)
9/14	1/1	* at Kentucky	ABC	W	13-12 61,663	Etienne (19-79)	Beck (15-24-160)	Lovett (6-89)	Everette (8)
9/28	2/1	* at 4/4 Alabama	ABC	L	34-41 100,077	Etienne (12-55)	Beck (27-50-439)	A. Smith (6-132)	D. Jackson (10)
10/5	5/5	* Auburn	ABC		3:30				
10/12		* Mississippi State			TBD				
10/19		* at Texas			TBD				
11/2		* vs. Florida	ABC		3:30				
11/9		* at Ole Miss			TBD				
11/16		* Tennessee			TBD				
11/23		Massachusetts	SECN		12:45				
11/29		Ga. Tech	ABC		7:30				
		If the second free set the test	LADULOA T						1.

If two rankings listed AP/USA Today; If three, CFP/AP/USA Today 👌 vs. Clemson Aflac Kickoff Game at Mercedes Benz Stadium in Atlanta * - SEC Games 👌 vs. Florida at EverBank Stadium in Jacksonville, Fla.

TEAM STA	TISTI	CS		GA		OPP
Scoring				129		59
Points per game						14.8
Points Off Turno						7
First Downs						66
Rushing						28
Passing						29 9
Penalty Rushing Yardag						505
Yards gained rus						621
Yards lost rushin						116
Rushing attempt						140
Average per rush	۱			4.8		3.6
Average per gan	1е			129.3		126.3
TDs Rushing						3
Passing Yardag						<b>648</b> 64-98-2
Comp-Att-Int Average per pas						6.6 b4-98-2
Average per cato						10.1
Average per gan	ne					162.0
TDs Passing				10		2
Total offense						1153
Total plays						238
Average per play						4.8
Average per gan						288.3
Kick returns: #-						6-90
Kick return avera	0					15.0
Punt returns: #-						14
Punt return avera	-					-4.0
Int returns: #-Ya						3-31
Int return averag						10.3
Fumbles-Lost						6-2
Penalties-Yards						22-179
Average per gan						44.8
Punts-Yards Average per pun						<b>24-988</b> 41.2
Net punt average						35.1
Kickoffs-Yards						16-963
Average per kick						60.2
Net kick average						37.4
Time of posses						30:52
3rd-down conve	-				1	9/52 (37%)
4rd-down conve	reion			6/7 (86%)		2/4 (50%)
Sacks by-Yards				9 70		5-33
Misc Yards						0
Touchdowns so						5
Field goals - att						7-7
On-Side kicks						0-0
Red-zone score						(7-9) 78%
Red-zone toucho	downs		(1	1-17) 65%		(3-9) 33%
PAT-attempts			(13	-13) 100%		(4-4) 100%
2-point conversion	on-attempt	ts		(1-3) 33%		(1-1) 100%
Attendance						161740
Games / Avg per						2/80870
Neutral site gam	es					1/78827
SCORING	1 <b>5</b> T	2ND	3RD	4тн		TOTAL
Georgia	15T 14	2ND 26	<b>3RD</b> 46	4TH 43	<b>OT</b>	<b>TOTAL</b> 120
	14		4n			

SCORING	15T	2 N E	D 3RD	4TH	ΟΤ	TOTAL
Georgia	14	20	6 46	43	0	129
Opponents	24	12	29	14	0	59
POSSESSI	ON	1ST	2ND	3RD	4тн	TOTAL
Georgia		6:38	7:33	7:49	6:26	29:08
Onnonto		8:22	7.27	7.11	8:34	30:52
Opponents		0.22	1.21	7.11	0.04	50.5Z

RUSHING	GP-GS	ATT	GAIN	LOSS	NET	AVG	TD	LONG	AVG/G
Trevor Etienne	3-3	36	218	6	212	5.9	1	45 TTU	70.7
Nate Frazier	3-0	20	118	5	113	5.7	1	40 CU	37.7
Carson Beck	4-4	19	97	33	64	3.4	0	13 CU	16.0
Branson Robinson	4-1	14	50	3	47	3.4	2	13 TTU	11.8
Dillon Bell	4-4	3	36	0	36	12.0	1	27 CU	9.0
Chauncey Bowens	2-0	6	22	2	20	3.3	0	8 TTU	10.0
Cash Jones		4	20	2	18	4.5	1	15 CU	4.5
Arian Smith	4-2	1	7	0	7	7.0	0	7 CU	1.8
Gunner Stockton		3	9	7	2	0.7	0	8 TTU	1.0
Team	4-0	1	0	2	-2	-2.0	0	0	-0.5
Total	4	107	577	60	517	4.8	6	45 TTU	129.3
Opponents		140	621	116	505	3.6	3	36 UA	126.3
PASSING	GP-GS	EFFIC		P/ATT/INT			TD		AVG/G
Carson Beck Gunner Stockton		154. 146.3		83-132-3 10-12-0			10 0	67 UA 21 TTU	279.8 45.0
Total	-	153.9	-	93-144-3			10	67 UA	302.3
Opponents	4	123.	5	64-98-2	65.3	648	2	75 UA	162.0
RECEIVING	GP-GS	NO		YDS	AVG	TD	L	ONG	AVG/G
Dominic Lovett	4-1	18	8	214	11.9	) 1	3	3 UK	53.5
Arian Smith		1		274	16.1		-	0 TTU	68.5
Dillon Bell.		14		198	14.1			7 UA	49.5
Colbie Young			8	98	12.3			4 UA	24.5
Lawson Luckie			6	102	17.0			7 TTU	25.5
Trevor Etienne		į	5	36	7.2	2 0	1	1 UK	12.0
Branson Robinson			4	25	6.3			4 TTU	6.3
Cash Jones		(	3	44	14.7	′ Ö	3	0 UA	11.0
Anthony Evans III	4-0	(	3	39	13.0	0 0	2	1 UA	9.8
Oscar Delp			3	25	8.3	0	1	3 TTU	6.3
London Humphreys			2	63	31.5	i 1	4	0 CU	21.0
Sacovie White		2	2	22	11.0	0	2	1 TTU	22.0
Nate Frazier	3-0	2	2	19	9.5	0	2	4 CU	6.3
Cole Speer			2	17	8.5		1	4 TTU	4.3
Michael Jackson III	1-0		1	10	10.0			0 TTU	10.0
Dwight Phillips Jr	1-0		1	9	9.0			9 TTU	9.0
Nitro Tuggle	1-0		1	9	9.0			9 TTU	9.0
Jaden Reddell	2-0		1	5	5.0	0		5 TTU	2.5
Total		93		1209	13.0			7 UA	302.3
Opponents	4	64	4	648	10.1	2	7	5 UA	162.0
TOTAL OFFENSE		PLAYS			PASS	TOTAL	AV	G/P	AVG/G
Carson Beck		15		64	1119	1183		7.8	295.8
Trevor Etienne		36		212	0	212		5.9	70.7
Nate Frazier		20		113	0	113		5.7	37.7
Gunner Stockton		1		2	90	92		6.1	46.0
Branson Robinson		14		47	0	47		3.4	11.8
Dillon Bell			3	36	0	36		12.0	9.0
Chauncey Bowens			6	20	0	20		3.3	10.0
Cash Jones			4	18	0	18		4.5	4.5
Arian Smith			1	7	0	7		7.0	1.8
Team			1	-2	0	-2		-2.0	-0.5
Total Opponents		25 ⁷ 238		517 505	1209 648	1726 1153		6.9 4.8	431.5 288.3
		200	-		010				200.0



- 1

# 2024 GEORGIA FOOTBALL STATS

PUNT RETURNS	NO.	YDS	AVG	TD	LONG
Anthony Evans III	10	86	8.6	0	46 TTU
Total Opponents		86 -4	8.6 -4.0	0 0	46 TTU -4 UA
INTERCEPTIONS	NO.	YDS	AVG	TD	LONG
INTERCEPTIONS Dan Jackson Malaki Starks		<b>YDS</b> 0 0	<b>AVG</b> 0.0 0.0	<b>TD</b> 0 0	LONG 0 UA 0 CU

Georgia Bulldogs

<b>KICK RETURNS</b>	NO.	YDS	AVG	TD	LONG
Anthony Evans III	3	69	23.0	0	28 UA
Total		69		-	28 UA
Opponents	6	90	15.0	0	25 UA

FUMBLE RETURNS NO.	YDS	AVG	TD	LONG
Dan Jackson1	0	0.0	0	0 TTU
Damon Wilson II1	0	0.0	0	0 UK
Total2	0	0.0	0	0 TTU/UK
Opponents1	0	0.0	0	0

ALL PURPOSE	CD	DUCH	DEC	DET	TOT	AVICIC
		RUSH			-	
Arian Smith		7	274	0	281	70.3
Trevor Etienne		212	36	0	248	82.7
Dillon Bell		36	198	0	234	58.5
Dominic Lovett	4	0	214	0	214	53.5
Anthony Evans III	4	0	39	155	194	48.5
Nate Frazier	3	113	19	0	132	44.0
Lawson Luckie	4	0	102	0	102	25.5
Colbie Young	4	0	98	0	98	24.5
Branson Robinson	4	47	25	0	72	18.0
Carson Beck	4	64	0	0	64	16.0
London Humphreys	3	0	63	0	63	21.0
Cash Jones		18	44	0	62	15.5
Oscar Delp	4	0	25	0	25	6.3
Sacovie White	1	0	22	0	22	22.0
Chauncey Bowens	2	20	0	0	20	10.0
Cole Speer	4	0	17	0	17	4.3
Cole Speer Michael Jackson III	1	0	10	0	10	10.0
Dwight Phillips Jr.		0	9	0	9	9.0
Nitro Tuggle	1	0	9	0	9	9.0
Jaden Reddell	2	0	5	0	5	2.5
Gunner Stockton	2	2	0	0	2	1.0
Team		-2	0	0	-2	-0.5
Total	4	517	1209	155	1881	470.3
Opponents	4	505	648	117	1270	317.5

PUNTING NO.	YDS	AVG	LONG	TB	FC	120	50+	BLK
Brett Thorson14	684	48.9	58 UK	3	4	8	7	0
Total14 Opponents24			58 UK 54 CU	-		-	7 2	-

KICKOFFS NO.	YDS	AVG	TB	OB	RETN	NET	YDLN
Peyton Woodring 25	1578	63.1	14	1			
Charlie Ham2							
Total 27	1703	63.1	15	1	5	41.2	23
Opponents16	963	60.2	9	0	4	37.4	27

DEFENSE	GP-GS	SOLO	AST	тот	TFL- YDS	SACK- YDS	INT	PBU	QBP
CJ Allen		13	8	21	1-3				5
Dan Jackson		13	6	19	1.5-1		1-0	1	
Malaki Starks		11	8	19	2-10		1-0		1
Daylen Everette	4-4	15	3	18				1	
Daylen Everette Smael Mondon Jr.	4-4	6	11	17	0.5-0			2	5
KJ Bolden		11	5	16	1-8	1-8			2
Raylen Wilson	4-0	10	5	15	1.5-29	1.5-29			3
Jalon Walker	4-2	5	10	15	2.5-14	1.5-13		1	15
Chaz Chambliss		5	5	10					1
Joenel Aguero Christen Miller	3-1	7	2	9	1-4				
Christen Miller	4-3	5	4	9	3-9	1-7			5
Nazir Stackhouse		4	4	8	<i>:</i>	. :			3
Tyrion Ingram-Dawkins	4-3	5	3	8	5-11	1-6			9
Gabe Harris Jr.		2	4	6	1.5-9	1-8		;	6
Daniel Harris		3	2	5	0.5-1	•		1	
Damon Wilson II		1	4	5	0.5-0		•		6
Julian Humphrey	4-4	4	1	5			•	2	•
Kyron Jones Jordan Thomas	4-0	3	.1	4		4 0	•	•	
Jordan Thomas		3	1	3	1-8 1-2	1-8	•	•	2
Chris Cole Ellis Robinson IV		1	2	2	1-2	•	•	•	•
Justin Williams			2	2	1-1	•	•	•	•
		2 2	•	2	1-1		•	•	•
Justyn Rhett Xzavier McLeod	2-0	2	2	2 2 2 2	0.5-1	•	•	•	•
Terrell Foster		•	2	2	0.0-1		•	•	•
JaCorey Thomas		1	1	2 2 2	•	•		1	•
Mykel Williams	······ <del>4</del> -1 2_2	2	1	2	2-8	•		'	3
Warren Brinson		2 2	•	2	1-1	•	•	•	2
Chris Peal		2	1	1			•	•	-
Jamaal Jarrett		1		1			•	•	2
Quintavius Johnson		1	•	1		•	•		-
Joseph Jonah-Ajonye			1	1					2
Demello Jones	1-0	1		1					-
Totals		139	96	235	28-120	8-79	2-0	9	72

QB pressures compiled from coaches' film

CAUSED FUMBLES (3): Everette (1); Harris (1); R. Wilson (1). FUMBLE RECOVERIES (2): D. Jackson (1); D. Wilson (1).

BLOCKED KICKS (0): .

					PATS				
SCORING	TD	FGS	KICK	RUSH	RCV	PASS	DXP	SAF	PTS
Peyton Woodring		6-6	13-13	-	-	-	-	-	31
Dillon Bell	3	-	-	-	-	-	-	-	18
Lawson Luckie	2	-	-	-	1	-	-	-	14
Branson Robinson	2	-	-	-	-	-	-	-	12
Arian Smith	2	-	-	-	-	-	-	-	12
Colbie Young	2	-	-	-	-	-	-	-	12
Trevor Etienne	1	-	-	-	-	-	-	-	6
Nate Frazier	1	-	-	-	-	-	-	-	6
London Humphreys	1	-	-	-	-	-	-	-	6
Cash Jones	1	-	-	-	-	-	-	-	6
Dominic Lovett	1	-	-	-	-	-	-	-	6
Total		6-6	13-13	0	1	1	0	0	129
Opponents	5	7-7	4-4	0	1	1	0	1	59

CONSECUTIVE PAT KICKS MADE: Georgia, 84 (Woodring 84); Opponents, 64.

FIELD GOALS FGM-FGA	РСТ	01-19	20-29	30-39	40-49	50-99	LG	BLK
Peyton Woodring 6-6	100.0	0-0	1-1	4-4	0-0	1-1	55 CU	0
Totals6-6	100.0	0-0	1-1	4-4	0-0	1-1	55 CU	0
Opponents7-7	100.0	0-0	2-2	2-2	1-1	2-2	55 UK	0

university of georgia* home of the bulldogs* athens, ga 30602

# **2024 GEORGIA FOOTBALL STATS** GAME-BY-GAME INDIVIDUAL OFFENSIVE STATISTICS

RUSHING	NO-YDS/TD	CU	TTU	UK	UA	AU	MSU	TEX	UF	ОМ	TENN	UMASS	GT
Trevor Etienne Nate Frazier	36-212/1 20-113/1	DNP 11-83/1	5-78/0 6-28/0	19-79/0 3-2/0	12-55/1 DNP								
Carson Beck	19-64/0	3-19/0	3-18/0	5-18/0	8-9/0								
Branson Robinson	14-47/2 3-36/1	7-12/0	3-22/1	2-5/1	2-8/0 2-9/1								
Dillon Bell Chauncey Bowens	6-20/0	1-27/0 3-6/0	- 3-14/0	DNP	2-9/1 DNP								
Cash Jones	4-18/1	1-15/1	1-4/0	-	21/0								
Arian Smith Gunner Stockton	1-7/0 3-2/0	1-7/0	- 3-2/0	- DNP	- DNP								
Guiller Stockton	5-2/0	-	3-2/0	DINP	DINP								
RECEIVING	NO-YDS/TD	CU	TTU	UK	UA	AU	MSU	TEX	UF	ОМ	TENN	UMASS	GT
Dominic Lovett	18-214/1	3-33/0	3-33/1	6-89/0	6-59/0								
Arian Smith	17-274/2	5-56/0	4-73/1	2-13/0	6-132/1								
Dillon Bell	14-198/2 8-98/2	4-32/0 2-15/1	4-46/1 1-6/1	1-20/0 2-20/0	5-100/1 3-57/0								
Colbie Young Lawson Luckie	6-102/2	2-15/1	2-43/1	2-20/0	2-22/1								
Trevor Etienne	5-36/0	DNP	2-14/0	1-11/0	2-11/0								
Branson Robinson	4-25/0	2-4/0	2-21/0	-	-								
Cash Jones	3-44/0	2-14/0	-	-	1-30/0								
Anthony Evans III Oscar Delp	3-39/0 3-25/0	-	1-11/0 1-13/0	- 2-12/0	2-28/0								
London Humphreys	2-63/1	2-63/1	-	2-12/0	DNP								
Sacovie White	2-22/0	DNP	2-22/0	DNP	DNP								
Nate Frazier	2-19/0	1-24/0	-	15/0	DNP								
Cole Speer Michael Jackson III	2-17/0 1-10/0	- DNP	2-17/0 1-10/0	- DNP	- DNP								
Nitro Tuggle	1-10/0	DNP	1-10/0	DNP	DNP								
Dwight Phillips Jr.	1-9/0	DNP	1-9/0	DNP	DNP								
Jaden Reddell	1-5/0	-	1-5/0	DNP	DNP								
PUNT RETURNS	NO-YDS	CU	TTU	UK	UA	AU	MSU	TEX	UF	ОМ	TENN	UMASS	GT
Anthony Evans III	10-86	3-23	5-62	-	2-1								
<b>KICK RETURNS</b>	NO-YD5	CU	TTU	UK	UA	AU	MSU	TEX	UF	ОМ	TENN	UMASS	GT
Anthony Evans III	3-69	-	-	-	3-69	AU	MJU	IEA	Vr	UM	IENN	UMAJJ	41
	0.00				0.00								
INT RETURNS	NO-YDS	CU	TTU	UK	UA	AU	MSU	TEX	UF	ОМ	TENN	UMASS	GT
Dan Jackson	1-0	-	-	-	1-0								
Malaki Starks	1-0	1-0	-	-	-								
FUMBLE RETURN	S NO-YDS	CU	TTU	UK	UA	AU	MSU	TEX	UF	ОМ	TENN	UMASS	GT
Dan Jackson	1-0	-	1-0	-	-								
Damon Wilson II	1-0	-	-	1-0	-								
	TCMP INT	PCT YDS	TD LON	IG SACK Y	DS EFFIC	:							
Carson Beck						-							
Clemson	23 33 0	69.7 278		40 1	4 160.5	_							
	18 25 0	72.0 242		50 0	0 219.3								
	15 24 0	62.5 160		33 0	0 118.5								
Alabama	27 50 3	54.0 439	3 (	67 3	22 135.6	6							

 Totals
 83
 132
 3
 62.9
 1119
 10
 67

# Gunner Stockton

Tennessee Tech	10	12	0	83.3	90	0	21	1	7	146.3
Totals	10	12	0	83.3	90	0	21	1	7	146.3

4 26

154.5

# **2024 GEORGIA FOOTBALL STATS** GAME-BY-GAME INDIVIDUAL DEFENSIVE STATISTICS

Georgia Bullilogs

TACKLES	S-A	TOT	CU	TTU	UK	UA	AU	MSU	TEX	UF	ОМ	TENN	UMASS	GT
CJ Allen	13-8	21	3-1	3-2	3-3	4-2					•			
Dan Jackson	13-6	19	3-0	2-0	2-2	6-4								
Malaki Starks Daylen Everette	11-8 15-3	19 18	2-0 4-0	0-1	4-4 6-2	5-3 5-1								
Smael Mondon Jr.	6-11	17	1-3	- 2-1	2-3	1-4								
KJ Bolden	11-5	16	4-0	1-1	3-2	3-2								
Raylen Wilson	10-5	15	2-2	2-1	4-1	2-1								
Jalon Walker	5-10	15	3-3	0-3	1-1	1-3								
Chaz Chambliss Joenel Aquero	5-5 7-2	10 9	0-2 DNP	2-0	4-2 3-2	1-1 2-0								
Christen Miller	5-4	9	1-0	2-2	1-2	1-0								
Tyrion Ingram-Dawkins	5-3	8	0-1	3-1	2-1	-								
Nazir Stackhouse	4-4	8	1-1	1-0	2-2	0-1								
Gabe Harris Jr. Julian Humphrey	2-4 4-1	6 5	0-1 1-0	- 0-1	2-0 1-0	0-3 2-0								
Daniel Harris	3-2	5	1-0	2-0	DNP	0-1								
Damon Wilson II	1-4	5	-	1-0	0-4	-								
Kyron Jones	3-1	4	-	2-1	-	1-0								
Jordan Thomas	3-0	3	1-0	2-0	DNP	DNP								
Warren Brinson Justyn Rhett	2-0 2-0	2 2	- 1-0	DNP 1-0	DNP DNP	2-0 DNP								
Justin Williams	2-0	2	1-0	1-0	DNP	DNP								
Mykel Williams	2-0	2	2-0	DNP	DNP	-								
Chris Cole	1-1	2	-	1-1	-	-								
JaCorey Thomas Terrell Foster	1-1 0-2	2 2	0-2	0-1	-	1-0								
Xzavier McLeod	0-2	2	DNP	DNP	-0-2	-								
Ellis Robinson IV	0-2	2	0-1	0-1	DNP	DNP								
Jamaal Jarrett	1-0	1	-	1-0	-	DNP								
Quintavius Johnson	1-0	1 1	- DNP	1-0	DNP	DNP DNP								
Demello Jones Joseph Jonah-Ajonye	1-0 0-1	1	DNP -	1-0 -	DNP 0-1	DNP								
Chris Peal	0-1	1	-	0-1	-	DNP								
TFLs		-	CU	TTU	UK	UA	AU	MSU	TEX	UF	ОМ	TENN	UMASS	GT
Tyrion Ingram-Dawkins	5-0	5.0	-	3.0-3	2.0-8	-								
Christen Miller Jalon Walker	3-0 2-1	3.0 2.5	1.0-1 1.5-13	1.0-7	-	1.0-1 1.0-1								
Malaki Starks			1.0-10	-		1.0-1								
Mykel Williams	2-0		-	-	-	2 ()-1()								
	2-0 2-0	2.0 2.0	- 2.0-8	- DNP	- DNP	2.0-10								
Ráylen Wilson	2-0 1-1	2.0 2.0 1.5	0.5-1	DNP -	DNP 1.0-28	-								
Ráylen Wilson Gabe Harris Jr.	2-0 1-1 1-1	2.0 2.0 1.5 1.5	0.5-1 -	DNP - -	DNP 1.0-28 1.0-8	- - 0.5-1								
Ráylen Wilson Gabe Harris Jr. Dan Jackson	2-0 1-1 1-1 1-1	2.0 2.0 1.5 1.5 1.5	0.5-1 - -	DNP - 1.0-1	DNP 1.0-28	-								
Ráylen Wilson Gabe Harris Jr.	2-0 1-1 1-1	2.0 2.0 1.5 1.5	0.5-1 -	DNP - -	DNP 1.0-28 1.0-8 -	- - 0.5-1								
Ráylen Wilson Gabe Harris Jr. Dan Jackson KJ Bolden	2-0 1-1 1-1 1-0 1-0 1-0	2.0 2.0 1.5 1.5 1.5 1.0 1.0 1.0	0.5-1 - - -	DNP - 1.0-1 1.0-8 1.0-8 1.0-8 1.0-4	DNP 1.0-28 1.0-8 - -	- 0.5-1 0.5-0								
Ráylen Wilson Gabe Harris Jr. Dan Jackson KJ Bolden Jordan Thomas Joenel Aguero CJ Allen	2-0 1-1 1-1 1-0 1-0 1-0 1-0	2.0 2.0 1.5 1.5 1.5 1.0 1.0 1.0 1.0	0.5-1 - - DNP -	DNP - 1.0-1 1.0-8 1.0-8 1.0-4 1.0-3	DNP 1.0-28 1.0-8 - - DNP - -	0.5-1 0.5-0 DNP								
Ráylen Wilson Gabe Harris Jr. Dan Jackson KJ Bolden Jordan Thomas Joenel Aguero CJ Allen Chris Cole	2-0 1-1 1-1 1-0 1-0 1-0 1-0 1-0	2.0 2.0 1.5 1.5 1.0 1.0 1.0 1.0 1.0	0.5-1 - - DNP - -	DNP - 1.0-1 1.0-8 1.0-8 1.0-8 1.0-4 1.0-3 1.0-2	DNP 1.0-28 1.0-8 - - DNP - - - -	0.5-1 0.5-0 DNP -								
Ráylen Wilson Gabe Harris Jr. Dan Jackson KJ Bolden Jordan Thomas Joenel Aguero CJ Allen Chris Cole Warren Brinson	2-0 1-1 1-1 1-0 1-0 1-0 1-0 1-0 1-0	2.0 2.0 1.5 1.5 1.0 1.0 1.0 1.0 1.0 1.0	0.5-1 - - DNP - - - -	DNP - 1.0-1 1.0-8 1.0-8 1.0-4 1.0-3	DNP 1.0-28 1.0-8 - DNP - - DNP	- 0.5-1 0.5-0 - - - 1.0-1								
Ráylen Wilson Gabe Harris Jr. Dan Jackson KJ Bolden Jordan Thomas Joenel Aguero CJ Allen Chris Cole	2-0 1-1 1-1 1-0 1-0 1-0 1-0 1-0 1-0 1-0	2.0 2.0 1.5 1.5 1.0 1.0 1.0 1.0 1.0 1.0 1.0 0.5	0.5-1 - - DNP - 1.0-1	DNP - 1.0-1 1.0-8 1.0-8 1.0-4 1.0-3 1.0-2 DNP -	DNP 1.0-28 1.0-8 - - DNP - - - -	0.5-1 0.5-0 DNP -								
Ráylen Wilson Gabe Harris Jr. Dan Jackson KJ Bolden Jordan Thomas Joenel Aguero CJ Allen Chris Cole Warren Brinson Justin Williams Daniel Harris Xzavier McLeod	2-0 1-1 1-1 1-0 1-0 1-0 1-0 1-0 1-0 0-1 0-1	2.0 2.0 1.5 1.5 1.5 1.0 1.0 1.0 1.0 1.0 1.0 0.5 0.5	0.5-1 - - DNP - 1.0-1 DNP	DNP - 1.0-1 1.0-8 1.0-8 1.0-4 1.0-3 1.0-2 DNP -	DNP 1.0-28 1.0-8 - - DNP - - - DNP DNP	0.5-1 0.5-0 - - 1.0-1 DNP 0.5-1 -								
Ráylen Wilson Gabe Harris Jr. Dan Jackson KJ Bolden Jordan Thomas Joenel Aguero CJ Allen Chris Cole Warren Brinson Justin Williams Daniel Harris Xzavier McLeod Smael Mondon Jr.	2-0 1-1 1-1 1-0 1-0 1-0 1-0 1-0 1-0 0-1 0-1	2.0 2.0 1.5 1.5 1.0 1.0 1.0 1.0 1.0 1.0 0.5 0.5	0.5-1 - - DNP - 1.0-1	DNP - 1.0-1 1.0-8 1.0-8 1.0-4 1.0-3 1.0-2 DNP -	DNP 1.0-28 1.0-8 - - DNP DNP DNP DNP DNP 0.5-1	- 0.5-1 0.5-0 - - - 1.0-1 DNP								
Ráylen Wilson Gabe Harris Jr. Dan Jackson KJ Bolden Jordan Thomas Joenel Aguero CJ Allen Chris Cole Warren Brinson Justin Williams Daniel Harris Xzavier McLeod	2-0 1-1 1-1 1-0 1-0 1-0 1-0 1-0 1-0 0-1 0-1	2.0 2.0 1.5 1.5 1.5 1.0 1.0 1.0 1.0 1.0 1.0 0.5 0.5	0.5-1 - - - - - 1.0-1 - - - - - - - - - - - - - - - - - -	DNP - 1.0-1 1.0-8 1.0-8 1.0-8 1.0-4 1.0-3 1.0-2 DNP - DNP -	DNP 1.0-28 1.0-8 - - - - - - - - DNP DNP DNP	0.5-1 0.5-0 - - 1.0-1 DNP 0.5-1 -								
Ráylen Wilson Gabe Harris Jr. Dan Jackson KJ Bolden Jordan Thomas Joenel Aguero CJ Allen Chris Cole Warren Brinson Justin Williams Daniel Harris Xzavier McLeod Smael Mondon Jr.	2-0 1-1 1-1 1-0 1-0 1-0 1-0 1-0 1-0 0-1 0-1	2.0 2.0 1.5 1.5 1.0 1.0 1.0 1.0 1.0 1.0 0.5 0.5 0.5	0.5-1 - - - - - 1.0-1 - - - - - - - - - - - - - - - - - -	DNP - 1.0-1 1.0-8 1.0-8 1.0-8 1.0-4 1.0-3 1.0-2 DNP - DNP -	DNP 1.0-28 1.0-8 - - DNP DNP DNP DNP DNP 0.5-1	0.5-1 0.5-0 - - 1.0-1 DNP 0.5-1 -	AU	MSU	TEX	UF	ОМ	TENN	UMASS	GT
Ráylen Wilson Gabe Harris Jr. Dan Jackson KJ Bolden Jordan Thomas Joenel Aguero CJ Allen Chris Cole Warren Brinson Justin Williams Daniel Harris Xzavier McLeod Smael Mondon Jr. Damon Wilson II	2-0 1-1 1-1 1-0 1-0 1-0 1-0 1-0 1	2.0 2.0 1.5 1.5 1.5 1.0 1.0 1.0 1.0 1.0 1.0 1.0 0.5 0.5 0.5 <b>TOT</b>	0.5-1 - - - - - - - - - - - - - - - - - -	DNP - 1.0-1 1.0-8 1.0-8 1.0-4 1.0-3 1.0-2 DNP - - - -	DNP 1.0-28 1.0-8 - - DNP - - - - - - DNP DNP 0.5-1 - 0.5-0	- 0.5-1 0.5-0 - - 1.0-1 DNP 0.5-1 - 0.5-0	AU	MSU	TEX	UF	ОМ	TENN	UMASS	GT
Ráylen Wilson Gabe Harris Jr. Dan Jackson KJ Bolden Jordan Thomas Joenel Aguero CJ Allen Chris Cole Warren Brinson Justin Williams Daniel Harris Xzavier McLeod Smael Mondon Jr. Damon Wilson II <b>SACKS</b> Raylen Wilson Jalon Walker	2-0 1-1 1-1 1-0 1-0 1-0 1-0 1-0 1	2.0 2.0 1.5 1.5 1.5 1.0 1.0 1.0 1.0 1.0 1.0 1.0 0.5 0.5 0.5 0.5 <b>TOT</b>	0.5-1 - - - - - - - - - - - - - - - - - -	DNP - 1.0-1 1.0-8 1.0-8 1.0-8 1.0-4 1.0-3 1.0-2 DNP - - - - - - - - - - - -	DNP 1.0-28 1.0-8 - - DNP DNP DNP 0.5-1 - 0.5-0 UK 1-28 -	0.5-1 0.5-0 DNP - - - - - - - - - - - - - - - - - - -	AU	MSU	TEX	UF	ОМ	TENN	UMASS	GT
Ráylen Wilson Gabe Harris Jr. Dan Jackson KJ Bolden Jordan Thomas Joenel Aguero CJ Allen Chris Cole Warren Brinson Justin Williams Daniel Harris Xzavier McLeod Smael Mondon Jr. Damon Wilson II <b>SACKS</b> Raylen Wilson Jalon Walker KJ Bolden	2-0 1-1 1-1 1-0 1-0 1-0 1-0 1-0 1	2.0 2.0 1.5 1.5 1.5 1.0 1.0 1.0 1.0 1.0 1.0 0.5 0.5 0.5 0.5 <b>TOT</b>	0.5-1 - - - - - - - - - - - - - - - - - -	DNP - 1.0-1 1.0-8 1.0-8 1.0-8 1.0-8 1.0-2 DNP - - - - - - TTU - - 1-8	DNP 1.0-28 1.0-8 - - DNP DNP DNP 0.5-1 - 0.5-0 UK 1-28 - -	- 0.5-1 0.5-0 - - 1.0-1 DNP 0.5-1 - 0.5-0 - -	AU	MSU	TEX	UF	ОМ	TENN	UMASS	GT
Ráylen Wilson Gabe Harris Jr. Dan Jackson KJ Bolden Jordan Thomas Joenel Aguero CJ Allen Chris Cole Warren Brinson Justin Williams Daniel Harris Xzavier McLeod Smael Mondon Jr. Damon Wilson II <b>SACKS</b> Raylen Wilson Jalon Walker KJ Bolden Gabe Harris Jr.	2-0 1-1 1-1 1-0 1-0 1-0 1-0 1-0 1	2.0 2.0 1.5 1.5 1.5 1.0 1.0 1.0 1.0 1.0 1.0 0.5 0.5 0.5 0.5 <b>TOT</b> 1.5 1.5	0.5-1 - - - - - - - - - - - - - - - - - -	DNP - 1.0-1 1.0-8 1.0-8 1.0-4 1.0-2 DNP - - DNP - - TTU - - - - - - - - - - - - -	DNP 1.0-28 1.0-8 - - DNP - - - - - - - - - - 0.5-1 - 0.5-0 UK 1-28 - - - 1-8	- 0.5-1 0.5-0 - - - - - - - - - 0.5-1 - 0.5-1 - - 0.5-0 - - - - - - - - - - - - - - - - - -	AU	MSU	TEX	UF	OM	TENN	UMASS	GT
Ráylen Wilson Gabe Harris Jr. Dan Jackson KJ Bolden Jordan Thomas Joenel Aguero CJ Allen Chris Cole Warren Brinson Justin Williams Daniel Harris Xzavier McLeod Smael Mondon Jr. Damon Wilson II <b>SACKS</b> Raylen Wilson Jalon Walker KJ Bolden Gabe Harris Jr. Jordan Thomas	2-0 1-1 1-1 1-0 1-0 1-0 1-0 1-0 1	2.0 2.0 1.5 1.5 1.5 1.0 1.0 1.0 1.0 1.0 1.0 0.5 0.5 0.5 0.5 <b>TOT</b>	0.5-1 - - DNP - 1.0-1 DNP - - - CU 0.5-1 1.5-13 - - - - - - - - - - - - -	DNP - 1.0-1 1.0-8 1.0-8 1.0-8 1.0-4 1.0-3 1.0-2 DNP - - DNP - - TTU - - - - - - - - - - - - -	DNP 1.0-28 1.0-8 - - DNP DNP DNP 0.5-1 - 0.5-0 UK 1-28 - -	- 0.5-1 0.5-0 - - 1.0-1 DNP 0.5-1 - 0.5-0 - -	AU	MSU	TEX	UF	<b>O</b> M	TENN	UMASS	GT
Ráylen Wilson Gabe Harris Jr. Dan Jackson KJ Bolden Jordan Thomas Joenel Aguero CJ Allen Chris Cole Warren Brinson Justin Williams Daniel Harris Xzavier McLeod Smael Mondon Jr. Damon Wilson II <b>SACKS</b> Raylen Wilson Jalon Walker KJ Bolden Gabe Harris Jr.	2-0 1-1 1-1 1-0 1-0 1-0 1-0 1-0 1	2.0 2.0 1.5 1.5 1.5 1.0 1.0 1.0 1.0 1.0 1.0 0.5 0.5 0.5 0.5 <b>TOT</b> 1.5 1.5	0.5-1 - - - - - - - - - - - - - - - - - -	DNP - 1.0-1 1.0-8 1.0-8 1.0-4 1.0-2 DNP - - DNP - - TTU - - - - - - - - - - - - -	DNP 1.0-28 1.0-8 - - DNP - - - - - - - - - - 0.5-1 - 0.5-0 UK 1-28 - - - 1-8	- 0.5-1 0.5-0 - - - - - - - - - 0.5-1 - 0.5-1 - - 0.5-0 - - - - - - - - - - - - - - - - - -	AU	MSU	TEX	UF	ОМ	TENN	UMASS	GT

university of georgia* home of the bulldogs* athens, ga 30602

 $(\mathbf{C})$ 

# 2024 GEORGIA FOOTBALL STATS GAME-BY-GAME INDIVIDUAL PARTICIPATION

		GAI	ne-d i				UAL P		CIPAI				
PLAYER	GP/GS	CU	TTU	UK	UA	AU	MSU	TEX	UF	ОМ	TENN	UMASS	GT
0 Troy Bowles	2/0	XXX	XXX										
1 Trevor Etienne			START	START	START								
1 Ellis Robinson IV 2 Smael Mondon Jr		XXX START	XXX START	START	START								
2 Nitro Tuggle			XXX										
3 CJ Allen	4/4	START	START	START	START								
3 Nate Frazier		XXX	XXX	XXX	etadt								
4 Oscar Delp 4 KJ Bolden		START XXX	START XXX	START XXX	START XXX								
5 Raylen Wilson		XXX	XXX	XXX	XXX								
5 Anthony Evans III	4/0	XXX	XXX	XXX	XXX								
6 Dominic Lovett		XXX	XXX	XXX	START								
6 Daylen Everette 7 Lawson Luckie		START START	START START	START XXX	START XXX								
7 Daniel Harris		XXX	XXX		XXX								
8 Colbie Young	4/2	XXX	START	START	XXX								
8 Joenel Aguero 9 Justvn Rhett		xxx	START	XXX	XXX								
9 Justyn Rhett 10 Damon Wilson II		XXX	XXX XXX	START	XXX								
11 Arian Smith		START	XXX	XXX	START								
11 Jalon Walker		XXX	START	XXX	START								
12 Julian Humphrey		START	START	START	START								
13 Michael Jackson III 13 Mykel Williams		START	XXX		START								
14 Gunner Stockton		XXX	XXX										
15 Carson Beck	4/4	START	START	START	START								
15 Demello Jones			XXX	0TADT									
16 London Humphreys 17 Dan Jackson		XXX START	XXX START	START START	START								
18 Chris Cole		XXX	XXX	XXX	XXX								
18 Sacovie White	1/0		XXX										
19 Justin Williams		XXX	XXX										
20 JaCorey Thomas 20 Dwight Phillips Jr		START	XXX XXX	XXX	XXX								
22 Branson Robinson		START	XXX	XXX	XXX								
22 Jake Pope			XXX										
23 Jaden Reddell		XXX	XXX										
24 Malaki Starks 26 Sam M'Pemba		START	START XXX	START XXX	START XXX								
27 Chris Peal		XXX XXX	XXX	XXX									
28 Walter Blanchard			XXX										
29 Luke Bennett			XXX										
29 Gabe Harris Jr.		XXX	START XXX	XXX XXX	XXX XXX								
30 Terrell Foster 31 Kyron Jones		XXX XXX	XXX	XXX	XXX								
32 Chaz Chambliss		START	XXX	START	XXX								
32 Cash Jones	4/0	XXX	XXX	XXX	XXX								
33 Chauncey Bowens		XXX	XXX										
<ul><li>33 Quintavius Johnson</li><li>49 Luke Collins</li></ul>		XXX 	XXX XXX										
51 Will Snellings			XXX										
52 Christen Miller		START	XXX	START	START								
52 Michael Uini		START	XXX START	START	START								
53 Dylan Fairchild 55 Jared Wilson		START	START	START	START								
55 Jamaal Jarrett		XXX	XXX	XXX									
56 Micah Morris		XXX	XXX	XXX	START								
56 Nasir Johnson 57 Monroe Freeling		xxx	XXX XXX	XXX	XXX								
58 Marques Easley		~~~	XXX										
59 Bo Hughley	2/0	XXX	XXX										
60 Beau Gardner		XXX	XXX	XXX	XXX								
64 Jahzare Jackson 69 Tate Ratledge		XXX START	XXX START	XXX START	XXX								
70 Daniel Calhoun		XXX	XXX	UTAN									
71 Earnest Greene III		START	START	START	START								
72 Jamal Meriweather		XXX	XXX		0TA DT								
73 Xavier Truss 74 Drew Bobo		START XXX	START XXX	START XXX	START XXX								
78 Nazir Stackhouse		START	START	START	START								
79 Nyler Daniels	1/0		XXX										
81 Jeremy Bell	1/0		XXX										
82 Colton Heinrich 83 Cole Speer		XXX XXX	XXX XXX	XXX	XXX								
84 Ben Yurosek		XXX	XXX	XXX	XXX								
86 Dillon Bell	4/4	START	START	START	START								
91 Peyton Woodring		XXX	XXX	XXX	XXX								
91 Justin Greene 92 Brett Thorson		xxx	XXX XXX	XXX	XXX								
92 Jordan Thomas		XXX	XXX										
93 Tyrion Ingram-Dawkins	4/3	XXX	START	START	START								
94 Xzavier McLeod	2/0			XXX	XXX								
95 Charlie Ham 95 Nnamdi Ogboko			XXX XXX										
97 Warren Brinson		XXX			XXX								
99 Joseph Jonah-Ajonye		XXX	XXX	XXX									

# **2024 GEORGIA FOOTBALL STATS** GAME-BY-GAME TEAM STATISTICS

Georgia Bulldogs

	I	RUSH	INC	i		RECE	IVING	IG PASSING			KICK RETURNS				PUN	IT R	ETL	JRNS	тот	
OFFENSE	NO.	YDS '	TD	LG	NO.	YDS	TD LG	CMP-ATT-INT	YDS	TD	LG	NO. Y	DS )	TD	LG	NO. Y	DS	TD	LG	OFF
GEORGIA	27	169	2	40	23	278	2 40	23-33-0	278	2	40	0	0	0	0	3	23	0	14	447
vs. Clemson	23	46	0	9	18	142	0 36	18-29-1	142	0	36	1	19	0	19	0	0	0	0	188
GEORGIA	24	166	1	45	28	332	5 50	28-37-0	332	5	50	0	0	0	0	5	62	0	46	498
vs. Tennessee Tech	40	116	0	26	5	18	0 12	5-8-0	18	0	12	0	0	0	0	0	0	0	0	134
GEORGIA	30	102	1	17	24	160	0 33	15-24-0	160	0	33	0	0	0	0	0	0	0	0	262
at Kentucky	45	170	0	17	25	114	0 18	14-27-0	114	0	18	1	17	0	17	0	0	0	0	284
GEORGIA	26	80	2	12	27	439	3 67	27-50-3	439	3	67	3	69	0	28	2	1	0	1	519
at Alabama	32	183	3	36	27	374	2 75	27-33-1	374	2	75	4	54	0	25	1	-4	0	0	547
GEORGIA																				
vs. Auburn																				
GEORGIA																				
vs. Mississippi State																				
GEORGIA																				
at Texas																				
GEORGIA																				
vs Florida																				
GEORGIA																				
at Ole Miss																				
GEORGIA																				
vs. Tennessee																				
GEORGIA																				
vs. UMass																				
GEORGIA																				
vs. Georgia Tech																				

	FR- INT- B						BLK/	PATS							
DEFENSE	SOLO	AST	TOTAL	TFL-YDS SA	CKS-YDS	FF YDS	YDS	QBH	PBU	кіск	ATT-MADE	RU	RC	SAF	PTS
GEORGIA	32	18	50	6-24	2-14	0 0-0	1-0	16	2	0	4-4	0	0	0	34
vs. Clemson	47	17	64	5-13	1-4	0 0-0	0-0	2	4	0	0-0	0	0	0	3
GEORGIA	31	18	49	10-36	3-23	0 1-0	0-0	8	0	0	6-6	0	0	0	48
vs. Tennessee Tech	39	14	53	3-11	1-7	0 0-0	0-0	2	1	0	0-0	0	0	0	3
GEORGIA	41	34	75	5-45	3-42	3 1-0	0-0	36	4	0	1-1	0	0	0	13
at Kentucky	28	22	50	3-14	0-0	1 0-0	0-0	3	3	0	0-0	0	0	0	12
GEORGIA	40	26	66	7-15	0-0	0 0-0	1-0	12	3	0	2-2	0	0	1	34
at Alabama	34	34	68	6-28	3-22	2 1-0	3-31	2	9	0	4-4	0	0	0	41
GEORGIA															
vs. Auburn															
GEORGIA															
vs. Mississippi State															
GEORGIA															
at Texas															
GEORGIA															
vs Florida															
GEORGIA															
at Ole Miss															
GEORGIA															
vs. Tennessee															
GEORGIA															
vs. UMass															
GEORGIA															
vs. GeorgiaTech															



LONGEST PASS PLAY: 67 yards, Carson Beck to Dillon Bell vs. Alabama LONGEST RUN FROM SCRIMMAGE: 45 yards by Trevor Etienne vs. TTU LONGEST TD RUN: 15 yards by Cash Jones vs. Clemson LONGEST TD PASS: 67 yards, Carson Beck to Dillon Bell vs. Alabama LONGEST PUNT RETURN: 46 yards by Anthony Evans III vs. TTU LONGEST KICKOFF RETURN: 28 yards by Anthony Evans III LONGEST INT. RETURN: N/A LONGEST FUMBLE RETURN: N/A LONGEST PUNT: 58 yards by Brett Thorson vs. Kentucky LONGEST FIELD GOAL: 55 yards by Peyton Woodring vs. Clemson MOST RUSHING ATTEMPTS: 19 by Trevor Etienne vs. Kentucky MOST YARDS RUSHING: 83 by Nate Frazier vs. Clemson MOST PASS COMPLETIONS: 27 by Carson Beck vs. Alabama MOST YARDS PASSING: 439 by Carson Beck vs. Alabama MOST TOUCHDOWN PASSES THROWN: 5 by Carson Beck vs. TTU MOST TOUCHDOWN PASSES CAUGHT: 1 by L. Humphreys, C. Young vs. Clemson & D. Bell, D. Lovett, L. Luckie, A. Smith, C. Young vs. TTU & D. Bell, L. Luckie, A. Smith vs. Alabama MOST PASSES CAUGHT: 6 by Dominic Lovett vs. Kentucky & D. Lovett, A. Smith vs. Alabama MOST YARDS RECEIVING: 132 yards by Arian Smith vs. Alabama MOST POINTS SCORED BY NON-KICKER: 12 by Dillon Bell vs. Alabama MOST POINTS SCORED BY KICKING: 12 by Peyton Woodring vs. TTU MOST TOTAL TACKLES: 10 by Dan Jackson vs. Alabama MOST SOLO TACKLES: 6 by Daylen Everette vs. Kentucky & Dan Jackson vs. Alabama MOST SACKS: 1.5 by Jalon Walker vs. Clemson MOST TACKLES FOR LOSS: 3 by Tyrion Ingram-Dawkins vs. TTU MOST INTERCEPTIONS: 1 by Malaki Starks vs. Clemson & Dan Jackson vs. Alabama MOST FUMBLES RECOVERED: 1 by Dan Jackson vs. TTU & Damon Wilson II vs. Kentucky MOST EXTRA POINTS/FIELD GOALS BLOCKED: N/A MOST PUNTS: 6 by Brett Thorson vs. Kentucky BEST PUNTING AVERAGE: 55.0 yards by Brett Thorson vs. TTU **UGA High Opponent High Opponent Low** 

FIRST DOWNS: by Rushing by Passing by Penalty **RUSHING YARDS:** PASSING YARDS: TOTAL OFFENSE: TOTAL PLAYS: **RUSHING ATTEMPTS:** PASSING ATTEMPTS: PASSES COMPLETED: PASSES INTERCEPTED: FUMBLES: FUMBLES LOST: TURNOVERS FORCED: QUARTERBACK SACKS: TACKLES FOR LOSS:

POINTS SCORED:

27 vs. Clemson 10 vs. TTU 18 vs. Alabama 2 vs. TTU, Alabama 169 vs. Clemson 439 vs. Alabama 519 vs. Alabama 76 vs. Alabama 30 vs. Kentucky 50 vs. Alabama 28 vs. TTU 3 vs. Alabama 3 vs. Kentucky, Alabama 1 vs. Alabama 1 vs. 34x (last Alabama) 3 vs. TTU, Kentucky 10 vs. TTU

48 vs. TTU

UGA Low 13 vs. Kentucky

12 vs. Kentucky 5 vs. Kentucky, Alabama 7 vs. Kentucky 0 vs. Clemson, Kentucky 80 vs. Alabama 160 vs. Kentucky 262 vs. Kentucky 54 vs. Kentucky 24 vs. TTU 24 vs. Kentucky 15 vs. Kentucky 0 vs. 3x (last Kentucky) 0 vs. Clemson, TTU 0 vs. 3x (last Kentucky) 1 vs. 4x (last Alabama) 0 vs. Alabama 5 vs. Clemson, Kentucky 41 by Alabama 23 by Kentucky 12 by Kentucky 15 by Alabama 4 by Kentucky 173 by Alabama 374 by Alabama 547 by Alabama 73 by Kentucky 45 by Kentucky 33 by Alabama 27 by Alabama 1, Clemson, Alabama 3 by Kentucky 1 by TTU, Kentucky 4 by Alabama 3 by Alabama 6 by Alabama

#### 3 by Clemson, TTU 9 by TTU 4 by Clemson 1 by TTU 0 by Alabama 46 by Clemson 18 by TTU 134 by TTU 48 by TTU 23 by Clemson 8 by TTU 5 by TTU 0, TTU, Kentucky 0 by Clemson 0 by Clemson, Alabama

0 by 3x (last Kentucky)

3 by TTU, Kentucky

0 by Kentucky

# SEASON KICKING STATISTICS

KICKOFFS	No.	Yds	Avg	ΤВ	OB	Ret.	Yds	Lng
P. Woodring	25	1,578	63.1	14	1	6	90	25
Charlie Ham	2	125	62.5	1	-	-	-	-
Totals	27	1,703	63.0	15	1	6	90	25
FG Sequence	(make	es in par	enthes	es)				
Clemson	(30	), (55)						
Tennesse Tech	(27	7), (32)						
Kentucky	(34	), (30)						
Alabama	N/A	4						

# CAREER KICKING STATISTICS

FIELD GOALS		FGM-I	FGA	Pc	t (	0-19	20-29	30-3	89 4	0-49	50-	59	Long	Blk
Peyton Woodring	g													
2023	-	19	9-22	86.3	3	0-0	3-5	14-1	4	4-5	0	)-1	48	0
2024			6-6	100.0	)	0-0	1-1	4	-4	0-0	1	-1	55	0
Total		2	5-28	89.3	3	0-0	4-6	18-1	8	4-5	1	-2	55	0
				No	Ret	Re	t Pct		Net			Pct	t	
NET PUNTING	No.	Yds	Avg	Ret	Yds	Avg	g Ret	ΤВ	Avg	Blk	120	120	) Long	<b>j 50</b> +
NET PUNTING Brett Thorson	No.	Yds	Avg	Ret	Yds	Ανο	g Ret	тв	Avg	Blk	120	120	Long	g 50+
		<b>Yds</b> 2,975	Ũ	Ret 6	<b>Yds</b> 110			<b>тв</b> 3	<b>Avg</b> 41.8		<b>I20</b> 31	<b>120</b> 46.2		<b>; 50+</b> 15
Brett Thorson			44.4			18.3	3 8.9		0	-			2 75	
Brett Thorson 2023	67 14	2,975	44.4 48.9	6	110	18.3 -4	3 8.9 4 7.1	3	41.8	-	31	46.2	2 75 58	15



🕒 Georgia Bulldays



Athens, Ga. // Oct. 5, 2024 // 3:30 p.m. ET

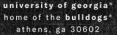
2024 SEASON - WEEK SIX SANFORD STADIUM

<b>SCORE BY QUARTER</b>	1ST	2ND	3RD	4TH	ОТ	TOTAL
GEORGIA	14	26	46	43	-	129
AUBURN	49	41	35	42	_	167

OFFENSE	<b>GEORGIA BULLDOGS</b>	AUBURN
Average Points Per Game	32.3	33.4
First Downs	83	100
RUSHING YARDS	517	856
Number of Rushing Plays	107	157
Average Yards Per Rush	4.8	5.5
Average Rushing Yards Per Game	129.3	171.2
PASSING YARDS	1209	1474
Number of Passing Plays	144	148
Average Yards Per Completion	13	16.4
Average Passing Yards Per Game	302.3	294.8
TOTAL OFFENSIVE YARDS	1726	2330
AVERAGE YARDS PER GAME	431.5	466.7
Average Kickoff Return	23	26.9
Average Punt Return	8.6	8.1
Third Down Conversions	16 of 48 (33%)	22 of 50 (44%)

DEFENSE	<b>GEORGIA BULLDOGS</b>	AUBURN
Average Points Per Game	14.8	18.8
First Downs Allowed	66	85
RUSHING YARDS ALLOWED	505	605
Number of Rushing Plays	140	183
Average Yards Per Rush	3.6	3.3
Average Rushing Yards Per Game	126.3	121
PASSING YARDS ALLOWED	648	1040
Number of Passing Plays	98	157
Average Yards Per Completion	10.1	12.2
Average Passing Yards Per Game	162	294.8
OPPONENTTOTAL OFFENSIVE	1153	1645
OPPONENT AVERAGE YARDS PER GAME	288.3	329
Opponent Average Kickoff Return	15	18.7
Opponent Average Punt Return	-4	1.6
Opponent Third Down Conversions	19 of 52 (37%)	27 of 77 (35%)

MISCELLANEOUS	<b>GEORGIA BULLDOGS</b>	AUBURN
Time of Possession	29:08 (30:52 Opp.)	24:54 (33:06 Opp.)
Penalties	31 – 290 Yards	31 – 300 Yards
Fumbles – Lost	6 – 1	11 – 6
Opponent Fumbles — Lost	6 – 2	4 - 0
Interceptions Caught	2	4
Interceptions Thrown	3	9
TURNOVER MARGIN	0	-11



# No. 1 GEORGIA 34, No. 14 CLEMSON 3 Aug. 31, 2024 • Mercedes-Benz Stadium • Atlanta

ATLANTA, Ga. — Led by a stifling performance from its defense, the top-ranked Georgia football team opened its 2024 season Saturday with a dominant 34-3 win over No. 14 Clemson in the Aflac Kickoff Game in front of a sellout crowd of 78,827 inside Mercedes-Benz Stadium and a national audience on ABC.

The Bulldogs (1-0) were leading 20-3 in the fourth quarter when quarterback Carson Beck hit sophomore wide receiver London Humphreys for a 40-yard touchdown to lift much of the crowd of 78,827 to its feet and blow the game open with 9:57 remaining. Beck finished 23 of 33 passing for 278 yards and two touchdowns, the Georgia offense racked up 447 yards, and the Bulldog defense, which got an interception from safety Malaki Starks in the fourth quarter, held the Tigers (0-1) to just 188 yards.

The Bulldogs opened their season with a win for the 11th year in a row. In 2021, the Bulldogs pulled out a 10-3 win over the Tigers in Charlotte, N.C., to open the season. Not unlike that defense-dominated matchup, neither offense got much going early in this year's meeting, and the game was scoreless after the opening quarter. In the second, Georgia's offense continued what became a methodical, 12-play drive that ended with a 30-yard Peyton Woodring field goal and a 3-0 lead.

Later in the second, Woodring blasted a career-long 55-yard field goal to make it 6-0 Georgia with 4:16 to play in the quarter.

Georgia got the ball to start the second half and quickly went to work. Receiver Arian Smith ran the ball for seven yards on first down and then had a 32-yard reception on the next play. Wideout Dillon Bell ran for 27 yards up the left side, and soon after, Beck hit receiver Colbie Young for a seven-yard touchdown and a 13-0 lead with 12:01 to play in the third.

Clemson put together its best drive on the ensuing possession and had a first down at the Georgia 7. But the Bulldogs held the Tigers to a 26-yard Nolan Hauser field goal that cut the Georgia lead to 13-3 with 6:34 to go in the third quarter.

The Bulldogs responded with another touchdown drive. This one began with a short pass from Beck to tailback Nate Frazier that led to a 24yard gain — and ended with a 1-yard Frazier run for the score and a 20-3 lead with 3:15 remaining in the quarter. Georgia also got a 23-yard completion from Beck to wideout London Humphrey on third-and-10 to keep the drive going.

Early in the fourth, Beck found Humphrey for the 40-yard score that made it 27-3. Later in the period, after Starks' interception, Cash Jones ran the ball in from the 15 to push the lead to 34-3. Linebacker Jalon Walker led the defense with six tackles, including 1.5 sacks.

# Coach Kirby Smart said...

"Anytime you play in Atlanta in this facility and it's part of a title-sponsor game where you're playing another top-15, top-20 (team), to me it feels like a playoff game. It's a great way to try to assess where you are as a team."



Freshman Nate Frazier ran for 83 yards and scored on a 1-yard run.

# **SCORING SUMMARY**

Clemson (0-1)	0	0	3	0	=	3
Georgia (1-0)	0	6	14	14	=	34

UGA - Woodring 30 field goal, 8:49, 2Q

UGA - Woodring 55 field goal, 4:16, 2Q

UGA - Young 7 pass from Beck (Woodring kick), 12:01, 3Q

CLEM - Hauser 26 field goal, 6:34, 3Q

UGA - Frazier 1 run (Woodring kick), 3:15, 3Q

UGA - Humphreys 40 pass from Beck (Woodring kick), 9:57, 4Q

UGA - Jones 15 rush (Woodring kick), 6:09, 4Q

Weather: Indoors

# GAME STATISTICS

			(	CLEM	UGA
First Downs				13	19
Rushing: AttYards				23-46	27-169
Passing: CompAttYds-I	nt		18-29-	142-1	
23-33-278-0					
Total Plays-Total Net Yards	5		5	2-188	60-447
Fumbles: Number-Lost				0-0	0-0
Penalties: Number-Yards				3-15	7-70
Punts: Number-Yards (Avg	g.)		7-302	(43.1) 4-1	92 (48.0)
Kickoff Returns: Number-Y	ards (Avg	g.)	1-1	9 (19)	0-0 (0)
Time of Possession				27:18	32:42
Third Down Conversions			4	of 13	4 of 11
Fourth Down Conversions				0 of 1	0-0
Sacks By: Number-Yards				1-4	2-14
INDI	/IDU/	AL LE	ADEF	25	
Rushing	Att.	Yds.	TD	Long	
CLEM - Phil Mafah	16	59	0	9	
UGA - Nate Frazier	11	82	1	40	
Passing	Cmp.	Att.	Yds.	TD	
CLEM - Cade Klubnik	18	29	142	0	
UGA - Carson Beck	23	33	278	2	
Receiving	Rec.	Yds.	TD	Long	
CLEM - Antonio Williams	6	76	0	36	
UGA - Arian Smith	5	56	0	32	
Punting	No.	Yds.	Avg.	Long	
CLEM - Aidan Swanson	7	302	43.1	54	
UGA - Brett Thorson	4	192	48.0	57	
Tackles	UT	AT	Tot.		
CLEM - Wade Woodaz	7	1	8		
UGA - Jalon Walker	3	3	6		

- With the win, Georgia has won 11 straight season-openers and 40 consecutive regular-season games, a run that began in 2020. The Bulldogs have won 47 of their last 49 games.
- Linebacker Jalon Walker's six tackles led a group of 13 Bulldogs with at least two stops. Walker also led the defense with 1.5 sacks, while linebacker Mykel Williams had a team-high 2.0 tackles for loss.
- Malaki Starks' leaping fourth-quarter interception was the sixth of his career and looked almost exactly like his interception against Oregon in the 2021 Aflac Kickoff Game at Mercedes-Benz Stadium.
- Arian Smith led a large group of pass-catchers with a career-high five receptions for 56 yards. Nine different Bulldogs had at least one catch and eight caught at least two.
- Running back Brandon Robinson, in his first game since the 2022 College Football Playoff National Championship Game on Jan. 9, 2023, got the start in the backfield for Georgia. Robinson suffered a season-ending ruptured patella tendon less than two weeks before the 2023 opener. In his return, Robinson had seven carries for 12 yards.
- The captains for the Clemson game were quarterback Carson Beck, offensive lineman Tate Ratledge, Starks and Williams. All four were among Georgia's conference-leading 15 preseason All-SEC selections.
- Former Georgia coach Mark Richt gave the invocation on the field prior to kickoff Saturday, while legendary kicker Kevin Butler was the Bulldogs' honorary captain.

# No. 1 GEORGIA 48, TENNESSEE TECH 3 Sept. 7, 2024 • Dooley Field at Sanford Stadium • Athens

ATHENS, Ga. — Led by five touchdown passes from quarterback Carson Beck, the top-ranked Georgia football team earned its 26th consecutive win at Sanford Stadium on Saturday, routing Tennessee Tech 48-3 in the Bulldogs' home opener. The victory, in front of a crowd of 93,033 and a national audience on SEC Network+.

Beck completed his first 11 passes, for 111 yards, and threw three touchdown passes in the first half. Beck sat out much of the second half after the game was a runaway, ending up 18 of 25 passing for 242 yards and five touchdowns. Beck is the eighth Georgia passer to throw five TD passes in a game.

While the Georgia (2-0) offense piled up 498 yards, averaging 8.2 yards per play, the Bulldog defense held the Golden Eagles (0-2) to 134 yards of total offense and just 2.8 yards per play. Tech's only points came on a 32-yard field goal on the game's final play.

On Tech's first play from scrimmage, the Golden Eagles were stopped for a four-yard loss. The first time a Georgia player got his hands on the ball was when Anthony Evans III returned the Golden Eagles' first punt, going 46 yards down to the Tech 22-yard line. On the Bulldogs' first offensive play, Beck hit wide receiver Dillon Bell on the left edge of the end zone for a touchdown and a 7-0 lead less than three minutes into the game.

After the Bulldog defense forced another punt, the Georgia offense kept rolling. On third-and-11 at the UGA 41, Beck hit Oscar Delp for 13 yards. On the next play, Beck hit Dominic Lovett for 12, followed by a 14-yard completion to Arian Smith. A short pass to Brandon Robinson on the next play resulted in a 14-yard gain, and on first-and-goal at the 6, Beck connected with Colbie Young for a six-yard touchdown and a 14-0 lead.

The Bulldogs later got a 27-yard Peyton Woodring to push their lead to 17-0 with 11:45 to play in the half. And just before halftime, Georgia took a 24-0 lead after Beck hit Lovett for a 10-yard touchdown.

Georgia got the ball to open the second half, and soon another Beck pass was in the air for a touchdown. This time, on first down at the 50, Beck lofted one deep to Smith for the 50-yard score and a 31-0 lead.

Tech fumbled on its next drive, the game's first turnover, and safety Dan Jackson recovered the loose ball at the 27. Soon after, following a penalty, Beck lofted an easy pass to an open Lawson Luckie on the left side for a 37-yard touchdown and a 37-0 lead.

Gunner Stockton took over at quarterback midway through the third quarter and led the Bulldogs on another touchdown drive, with Branson Robinson scoring on a 13-yard rush. Stockton finished the game 10 of 12 passing for 90 yards. Woodring kicked a 32-yard field goal with 3:07 remaining in the game to make it 48-0 Bulldogs.

# Coach Kirby Smart said...

"It's awesome being home. Every time you walk into Sanford Stadium and see it packed — I give our fans credit, they were in the heat, they fought the heat and came and were loud, especially early. I think it was good entertainment; we scored on that first play on offense and got things rolling in the first half. I was proud of our fans."



Carson Beck threw five touchdown passes against Tennessee Tech.

# **SCORING SUMMARY**

Tennessee Tech (0-2)	0	0	0	3	=	3
Georgia (2-0)	14	10	21	3	=	48

UGA - Bell 22 pass from Beck (Woodring kick), 12:27, 1Q

UGA - Young 6 pass from Beck (Woodring kick),6:37,1Q

UGA - Woodring 27 field goal, 11:45, 2Q

UGA - Lovett 10 pass from Beck (Woodring kick), 1:11, 2Q

UGA - Smith 50 pass from Beck (Woodring kick), 12:54, 3Q

UGA - Robinson 13 rush (Woodring kick), 6:46, 3Q

UGA - Woodring 32 field goal, 3:09, 4Q

TECH - Olsen 32 field goal, 0:00, 4Q

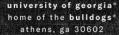
Weather: Sunny, 86 degrees, wind 4 W

# **GAME STATISTICS**

	TECH	UGA
First Downs	9	27
Rushing: AttYards	40-116	24-166
Passing: CompAttYds-Int	5-8-18-0	28-37-332-0
Total Plays-Total Net Yards	48-134	61-498
Fumbles: Number-Lost	2-1	0-0
Penalties: Number-Yards	5-51	8-85
Punts: Number-Yards (Avg.)	8-315 (39.4)	1-55 (55.0)
Kickoff Returns: Number-Yards (Ave	g.) 0-0 (0)	0-0 (0)
Time of Possession	28:35	31:25
Third Down Conversions	3 of 12	4 of 9
Fourth Down Conversions	1 of 1	1 of 2
Sacks By: Number-Yards	1-7	3-23

INDI	VIDU	AL LE	ADER	25
Rushing	Att.	Yds.	TD	Long
TECH - Aidan Littles	6	45	0	26
UGA - Trevor Etienne	5	78	0	45
Passing	Cmp.	Att.	Yds.	TD
TECH - Jordyn Potts	5	8	18	0
UGA - Carson Beck	18	25	242	5
Receiving	Rec.	Yds.	TD	Long
TECH - Tremel Jones	2	5	0	9
UGA - Arian Smith	4	73	1	50
Punting	No.	Yds.	Avg.	Long
TECH - Spencer Ashby	8	315	39.4	46
UGA - Brett Thorson	1	55	55.0	55
Tackles	UT	AT	Tot.	
TECH - Kalvyn Crummie	4	2	6	
UGA - CJ Allen	3	2	5	

- The win was Georgia's 26th in a row at Sanford Stadium and the Bulldogs' 41st straight regular-season victory — both are the most in program history and are the longest active streaks among all FBS teams. Georgia has now won 48 of its last 50 games.
- Georgia's 2024 senior class is now 44-2, including a 38-0 record in the regular season. This year's seniors are chasing the all-time mark set by the Class of 2023, which went 50-4 overall, won two national titles, an SEC crown, and went 6-0 in bowl/CFP games.
- In his first appearance as a Bulldog, running back Trevor Etienne rushed for 78 yards on five carries, including a 45-yarder, and caught two passes for 14 yards. As a group, Georgia's backs rushed for 166 yards on 24 attempts.
- This was Georgia's third win over Tennessee Tech in three meetings. The Bulldogs won 67-0 in 1943 and 38-0 in 2009.
- During a timeout in the opening quarter, longtime Georgia Director of Sports Communications Claude Felton, who retired in January after 45 years on the job, was recognized on the field. Saturday also marked the debut of the Dooley Field at Sanford Stadium Press Box, which has a floor honoring Felton and one honoring his predecessor, Dan Magill.
- The captains were offensive lineman Xavier Truss, running back Cash Jones, nose guard Nazir Stackhouse and linebacker Chaz Chambliss.
   The Bulldogs won the toss and elected to defer to the second half.



# No. 1 GEORGIA 13, KENTUCKY 12 Sept. 14, 2024 • Kroger Field • Lexington, Ky.

LEXINGTON, Ky. — The top-ranked Georgia football team scratched and clawed its way to a 13-12 win over Kentucky in the Bulldogs' SEC opener Saturday night in front of a crowd of 61,663 at Kroger Field and a national television audience on ABC. Down 9-3 in the third quarter of a game dominated by the defenses, the Bulldogs got a 30-yard Peyton Woodring field goal and a three-yard Branson Robinson touchdown to take the lead for good.

The win is Georgia's 42nd in a row during the regular season, 28th straight in SEC regular-season games, and the program's 15th straight over Kentucky. Georgia had just 63 yards of offense in the first half before finding some rhythm and hitting some big plays in the second to finish with 262.

Georgia's defense held Kentucky to 284 yards, 3.9 yards per play, and forced a turnover that led to a Bulldog field goal. Cornerback Daylen Everette led the defense with eight tackles, including six solo. Eleven Bulldogs had at least four stops.

Kentucky took a 3-0 lead on a school-record 55-yard Alex Raynor field goal with 2:45 left in the opening quarter. The field goal marked the first first-half points that the Bulldogs had allowed this season.

In the second quarter, consecutive 15-yard penalties on Georgia's defense, plus a 15-yard Brock Vandagriff run on third-and-12, put the Wildcats in Georgia territory. A Tyrion Ingram-Dawkins sack led to a six-yard loss. On the next play, Raylen Wilson sacked and stripped Vandagriff, and Damon Wilson II recovered the ball for Georgia at the Kentucky 23.

The turnover led to a 34-yard Woodring field goal, tying the game 3-3 with 3:48 to play in the half. The Wildcats answered with a drive inside the Georgia 20 and another Raynor field goal, this one a 32-yarder that put Kentucky ahead 6-3 at the half.

The Wildcats got the ball to start the second half and drove down to the Bulldog 22 before having to settle for a 40-yard Raynor field goal that pushed the Kentucky lead to 9-3.


Georgia's offense had its best drive of the game on the ensuing possession, with Beck completing a 33-yard pass to Lovett, followed soon after by a 20-yard completion to Dillon Bell. However, the Bulldogs eventually had to settle for a 30-yard Woodring field goal.

The Bulldog defense forced a three-and-out on Kentucky's next drive, and the offense took over at the Georgia 32. Trevor Etienne touched the ball on five straight plays on the drive, resulting in 49 yards, and Robinson ran the ball in from the 3 for a touchdown and the Bulldogs' first lead of the game, 13-9, with 12:20 to play.

Kentucky answered with an 11-play drive that resulted in a 51-yard Raynor field goal, cutting the Bulldog lead to 13-12 with 8:01 remaining. Neither team was able to produce any points after that.

# Coach Kirby Smart said...

"I don't know that we can rest and recover (next week). I mean, that's what people think bye weeks mean. We've got to find a way to improve and get better. You know, we were really beat up coming into this game, specifically at one position (defensive line), and it was a really tough week for us."



Damon Wilson II recovered a fumble in the second quarter of the Bulldogs' 15th straight win over Kentucky. (Conor Dillon/UGAAA)

# **SCORING SUMMARY**

Georgia (3-0, 1-0)	0	3	3	7	=	13
Kentucky (1-2, 0-2)	3	3	3	3	=	12

UK - Raynor 55 field goal, 2:45, 1Q UGA - Woodring 34 field goal, 3:48, 2Q UK - Raynor 32 field goal, :05, 2Q UK - Raynor 40 field goal, 9:03, 3Q UGA - Woodring 30 field goal, 3:52, 3Q UGA - Robinson 3 rush (Woodring kick), 12:20, 4Q UK - Raynor 51 field goall, 8:01, 4Q

Weather: 79 degrees, clear, wind East 6 mph

# GAME STATISTICS

	UGA	UK
First Downs	12	23
Rushing: AttYards	30-102	45-170
Passing: CompAttYds-Int	15-24-160-0	14-27-114-0
Total Plays-Total Net Yards	54-262	73-284
Fumbles: Number-Lost	3-0	3-1
Penalties: Number-Yards	9-85	4-23
Punts: Number-Yards (Avg.)	6-297 (49.5)	4-154 (38.5)
Kickoff Returns: Number-Yards (A	Avg.) 0-0 (0)	1-17 (17.0)
Time of Possession	24:58	35:02
Third Down Conversions	5-13	9-16
Fourth Down Conversions	0-0	0-0
Sacks By: Number-Yards	3-42	0-0

INDIA	/IDU	AL LE	ADER	15
Rushing	Att.	Yds.	TD	Long
UGA - Trevor Etienne	19	79	0	17
UK - D. Sumo-Karngbaye	22	98	0	12
Passing	Cmp.	Att.	Yds.	TD
UGA - Carson Beck	15	24	160	0
UK - Brock Vandagriff	14	27	114	0
Receiving	Rec.	Yds.	TD	Long
UGA - Dominic Lovett	6	89	0	33
UK - Barion Brown	3	34	0	18
Punting	No.	Yds.	Avg.	Long
UGA - Brett Thorson	6	297	49.5	58
UK - Wilson Berry	4	154	38.5	41
Tackles	UT	AT	Tot.	
UGA - Daylen Everette	6	2	8	
UK - Zion Childress	5	1	6	

- The Bulldogs were held to three first downs and 63 total yards in the first half, their lowest yardage output in an opening half since 2009. The offense produced some big plays (and 199 yards) in the second half, including a pair of 33-yard completions to Dominic Lovett. Lovett led all receivers with six catches for 89 yards.
- Facing off against his former (and hometown) team, Kentucky quarterback Brock Vandagriff threw for 114 yards and ran for 26. Georgia sacked Vandagriff three times and forced a fumble on two of them, one of which the Bulldogs recovered and led to a field goal in the second quarter.
- Eight Bulldogs had at least five tackles, led by cornerback Daylen Everett and safety Malaki Starks with eight each. Georgia's defense has yet to allow a touchdown through three games.
- After punting a total of five times in Georgia's first two games, Brett Thorson punted six times against Kentucky. He averaged 49.5 yards per boot, with a long a 58. Seven of Thorson's 11 punts this season have been downed inside the opponent's 20-yard line.
- Not only has Georgia won 15 straight games against Kentucky, the Bulldogs have also won eight in a row in the Wildcats' stadium. Georgia is 22-4 all-time at Kroger Field.
- The captains against Kentucky were linebacker Smael Mondon Jr., safety Malaki Starks, running back Trevor Etienne and offensive lineman Tate Ratledge. Kentucky won the toss and deferred to the second half.

# No. 4 ALABAMA 41, No. 2 GEORGIA 34 Sept. 28, 2024 • Bryant-Denny Stadium • Tuscaloosa, Ala.

TUSCALOOSA, Ala. — The No. 2-ranked Georgia football team suffered its first regular-season defeat since 2020 on Saturday night, falling 41-34 to No. 4 Alabama in a wild game in front of a crowd of 100,077 at Bryant-Denny Stadium and a national audience on ABC.

The Crimson Tide jumped out in front early with three first-quarter touchdowns, forcing the Bulldogs to play catch-up. Despite outscoring the Tide 27-11 in the second half, and briefly taking the lead late in the fourth quarter, the Bulldogs came up short in the end.

In a game with more than 1,000 yards of offense, Alabama finished with 547, while Georgia gained 519. Georgia's defense had allowed just 18 points on six field goals coming into the game, and the offense had zero turnovers through three games before committing four Saturday.

Quarterback Jalen Milroe scored on a seven-yard run for a Tide 7-0 lead with 10:11 left in the first quarter. Alabama went ahead 14-0 on a Milroe 16-yard touchdown pass to Jamarion Miller.

The Bulldogs' next drive ended when Domani Jackson intercepted a Carson Beck pass in Georgia territory and returned it to the UGA 22. Three plays later, Germie Bernard ran for a seven-yard touchdown and a 21-0 lead. Alabama scored again on its next drive when Milroe got free on fourth-and-1 and ran 36 yards for the touchdown and a 28-0 lead.

The Bulldog offense got going on its next possession, scoring on Trevor Etienne's seven-yard run to cut the lead to 28-7 with 6:43 left in the half. Alabama's final points of the half came on a safety, pushing the lead to 30-7 at halftime.

The Bulldogs cut Alabama's lead to 30-15 with 5:06 left in the third on a 12-yard touchdown catch by Arian Smith. Georgia converted two fourthdown plays on the drive and drew a penalty on Alabama on a third attempt. Beck hit Lawson Luckie in the end zone to convert the two-point attempt.

Alabama's Graham Nicholson kicked a 28-yard field goal with 1:23 to play in the third to push the Tide's lead to 33-15. Georgia cut the lead to 33-21 with 9:46 left in the game when Beck hit Luckie for an eight-yard touchdown.

Two big completions got the Bulldogs to the Tide 1 on their next drive. Beck connected with Cash Jones for a 30-yard gain, followed immediately by a 47-yard strike to Smith. Two plays later, Dillon Bell ran the ball in for a three-yard touchdown, trimming Alabama's lead to 33-27 with 5:39 to go.

Georgia's defense forced Alabama to punt on its next drive and the Bulldogs got the ball back at their 33 with a chance for the lead with 2:42 remaining. And on the first play, Beck hit Bell down the middle for a 67-yard touchdown to take a 34-33 lead with 2:31 remaining.

But the lead was short-lived. On the first play of Alabama's ensuing drive, Milroe connected with Ryan Williams for a 75-yard touchdown, and a successful two-point conversion made it 41-34 Tide with 2:18 to play.

Georgia had one last possession and drove into Alabama territory. On fourth-and-8 at the Tide 34, Beck hit Luckie for 14 yards to the 22. Beck's next pass was intercepted in the end zone with 43 seconds left.

#### Coach Kirby Smart said...

"In the second half, we played some tighter coverage. We made some stops. We possessed the ball on offense. When you make stops, you give yourself a chance."



Dan Jackson had a career-high 10 tackles and an interception.

# **SCORING SUMMARY**

Georgia (3-1, 1-1)	0	7	8	19	=	34
Alabama (4-0, 1-0)	21	9	3	8	=	41

BAMA - Milroe 7 rush (Nicholson kick), 10:11, 1Q

BAMA - Miller 16 pass from Milroe (Nicholson kick), 4:39, 1Q

BAMA - Bernard 7 rush (Nicholson kick), 2:21, 1Q

BAMA - Milroe 36 rush (Nicholson kick), 12:24, 2Q

UGA - Etienne 7 rush (Woodring kick), 6:43, 2Q

BAMA - Safety, 1:39, 2Q

UGA - Smith 12 pass from Beck (Luckie pass from Beck), 5:06, 3Q

BAMA - Nicholson 28 field goal, 1:23, 3Q

UGA - Luckie 8 pass from Beck (pass failed), 9:46, 4Q

UGA - Bell 3 rush (Woodring kick), 5:39, 4Q

UGA - Bell 67 pass from Beck (run failed), 2:31, 4Q

BAMA - Williams 75 pass from Milroe (Bernard pass from Milroe), 2:18, 4Q

Weather: 71 degrees, clear and calm

# **GAME STATISTICS**

	UGA	BAMA
First Downs	25	21
Rushing: AttYards	26-80	32-173
Passing: CompAttYds-Int	27-50-439-3	27-33-374-1
Total Plays-Total Net Yards	76-519	65-547
Fumbles: Number-Lost	3-1	1-0
Penalties: Number-Yards	6-50	10-90
Punts: Number-Yards (Avg.)	3-140 (46.7)	5-217 (43.4)
Kickoff Returns: Number-Yards (Av	/g.) 3-69 (23.0)	4-54 (13.5)
Time of Possession	27:26	32:34
Third Down Conversions	3 of 15	3 of 11
Fourth Down Conversions	5 of 5	1 of 2
Sacks By: Number-Yards	0-0	3-22

# **INDIVIDUAL LEADERS**

			ADEL	
Rushing	Att.	Yds.	TD	Long
UGA - Trevor Etienne	12	55	1	12
BAMA - Jalen Milroe	16	117	2	36
Passing	Cmp.	Att.	Yds.	TD
UGA - Carson Beck	27	50	439	3
BAMA - Jalen Milroe	27	33	374	2
Receiving	Rec.	Yds.	TD	Long
UGA - Arian Smith	6	132	1	47
BAMA - Ryan Williams	6	177	1	75
Punting	No.	Yds.	Avg.	Long
UGA - Brett Thorson	3	140	46.7	56
BAMA - James Burnip	5	217	43.4	48
Tackles	UT	AT	Tot.	
UGA - Dan Jackson	6	4	10	
BAMA - Deontae Lawson	7	3	10	

- The loss snapped a run of 42 consecutive regular-season wins, as well as 28 straight in SEC regular-season games, for the Bulldogs. Georgia's last regular-season loss came against Florida on Nov. 7, 2020. The game was the first regular-season loss for Georgia's 2024 senior class, which is now 45-3 overall and 39-1 in the regular season.
- After getting behind 28-0 and trailing 30-7 at halftime, the Bulldogs outscored Alabama 27-11 in the second half.
- Georgia and Alabama combined for more than 1,000 yards of offense, with the Tide gaining 547 and Georgia getting 519 after being held to just 153 in the first half.
- The Bulldogs had two receivers finish with at least 100 yards: Arian Smith caught six passes for a career-high 132 and Dillon Bell had five receptions for a career-high 100.
- Six Georgia defenders had at least five tackles, led by Dan Jackson's career-high 10 and Malaki Starks' eight. Jackson also intercepted the third pass of his career.
- The captains for the game were quarterback Carson Beck, running back Trevor Etienne, linebacker Jalon Walker and safety Malaki Starks. Georgia won the toss and deferred to the second half.