PHIL STEELE'S 2015 SPRING FOOTBALL GUIDE



PHIL STEELE'S 2015 PROJECTED AP TOP 10

This is NOT Phil's Top 10! This is who he predicts to be in the AP Top 104

→ FIND OUT WHO IS BACK AND WHO IS NOT IN PHIL'S 2014 POSTSEASON ALL-CONFERENCE TEAMS!

→ 2015 SCHEDULES

- **→ RETURNING STARTERS AND LAST YEARS STATS & RANKINGS!**
 - FIND OUT WHO LEFT EARLY FOR THE NFL
- **→ WHERE DID YOUR FAVORITE COACH GO...WE GOT THE CHANGES!**

ALL THIS AND MORE!



PHILSTEELE.COM FOOTBALL 365 DAYS A YEAR

Who played the toughest regular season schedule in 2014?

One of the most popular articles in my magazine each year is the "Toughest Schedule" which last year was on page 26 and 27 in the 2014 Phil Steele College Football Preview. Many fans are accustomed to seeing a teams preseason schedule strength determined by this years upcoming opponents record from the previous year. However, I base a teams preseason strength of schedule on my 9 sets of Power Ratings making them current and not basing them on last seasons record.

Last year, I had TCU as my most improved team in the country. The Horned Frogs won 12 games and nearly made the first College Football Play Off. I also had Memphis as one of my most improved teams, and the Tigers won the Miami Beach Bowl, finishing 10-3 and ranked No. 25 in the Associated Press poll. However, using the NCAA method, teams got credit for playing two teams that were a combined 7-17 in 2013 with TCU being 4-8 and Memphis 3-9.

The same holds true at seasons end. This year Rice and WKU both went 8-5 as did Auburn and LSU. By using the NCAA's method all 4 teams are equal, which we know isn't true. Now let's look at 2 teams that played similar schedules. Using the NCAA win% in 2014 Eastern Michigan faced opponents that went 84-66 or 56%. Oregon St meanwhile faces a "weaker' schedule as their 2014 foes went 82-74 53%. Here are both teams schedules and which would you rather face?

Eastern Michigan	Record	Oregon St	Record
Michigan St	11-2	Oregon	13-2
N Illinois	11-3	Arizona St	10-3
Toledo	9-4	USC	9-4
West Michigan	8-5	Utah	9-4
Florida	7-5	Stanford	8-5
Cent Michigan	7-6	Washington	8-6
Morgan St	7-6	San Diego St	7-6
Old Dominion	6-6	California	5-7
Buffalo	5-6	Hawaii	4-9
Akron	5-7	Wash St	4-9
Ball St	5-7	Portland St	3-9
<u>UMass</u>	3-9	Colorado	2-10
Record of Foes	84-66	Record of Foes	82-74
Rank by %	#70	Rank by %	#72
PHIL STEELE	#75	PHIL STEELE	#39

Here is my FINAL 2014 REGULAR SEASON Strength of Schedule.

It does not include conference championships or bowls therefore you can compare it equally to all teams.

It does not i	nclude conference cham	pionships or bowls therefor	ore you can compare it equ	ually to all teams.
1 Arkansas 2 UCLA 3 Auburn 4 Mississippi 5 Colorado 6 Washington St 7 Tennessee 8 Utah 9 Texas A&M 10 Miami, FI 11 USC 12 Kansas 13 Notre Dame 14 West Virginia 15 Arizona 16 Virginia 17 Texas 18 Stanford 19 Florida 20 California 21 LSU 22 Michigan 23 Syracuse 24 Iowa St 25 Rutgers 26 Alabama	27 Georgia Tech 28 Kentucky 29 North Carolina 30 South Carolina 31 Oregon 32 Oklahoma St 33 Minnesota 34 Texas Tech 35 Indiana 36 Northwestern 37 SMU 38 Maryland 39 Oregon St 40 Illinois 41 Arizona St 42 Purdue 43 Vanderbilt 44 Missouri 45 Wake Forest 46 Wyoming 47 Boston College 48 Georgia 49 S Mississippi 50 Mississippi St 51 Oklahoma 52 Kansas St	53 Ohio St 54 Florida St 55 NC State 56 Washington 57 Virginia Tech 58 Clemson 59 Penn St 60 Tulane 61 Wisconsin 62 Florida Atlantic 63 Fresno St 64 Michigan St 65 Louisiana Tech 66 Louisville 67 Navy 68 New Mexico 69 UNLV 70 Nebraska 71 Boise St 72 Nevada 73 TCU 74 Middle Tennessee 75 East Michigan 76 South Florida 77 Baylor 78 Rice	79 San Jose St 80 Pittsburgh 81 Tulsa 82 Western Kentucky 83 Cincinnati 84 Miami, Oh 85 Kent St 86 Iowa 87 Connecticut 88 UAB 89 UT-San Antonio 90 Temple 91 BYU 92 Georgia St 93 Old Dominion 94 Utah St 95 FIU 96 Bowling Green 97 Colorado St 98 South Alabama 99 UTEP 100 Hawaii 101 Memphis 102 Air Force 103 Toledo 104 Ohio	105 ULL 106 Troy St 107 Army 108 Duke 109 San Diego St 110 UCF 111 UL Monroe 112 Idaho 113 Akron 114 Ball St 115 Houston 116 New Mexico St 117 East Carolina 118 Marshall 119 West Michigan 120 North Texas 121 Georgia Southern 122 Massachusetts 123 Cent Michigan 124 N Illinois 125 Arkansas St 126 Buffalo 127 Texas St 128 Appalachian St 129 Charlotte

2015 DRAFT EARLY ENTRANTS

Quarterbacks

Brett Hundley Marcus Mariota Jameis Winston

Running Backs

Jay Ajayi
Javorius "Buck" Allen
B.J. Catalon
Tevin Coleman
Mike Davis
Melvin Gordon
Todd Gurley
Dee Hart
Braylon Heard
Duke Johnson
Matt Jones
Josh Robinson
Trey Williams
T.J. Yeldon

Willa Receivers

Nelson Agholor
Sammie Coates
Amari Cooper
Stefon Diggs
George Farmer
Devin Funchess
Dorial Green-Beckham
Deontay Greenberry
Chris Harper
Nigel King
Breshad Perriman
Shaq Roland
Jaelen Strong

Offensive Unemen

Tyler Moore
Patrick Miller
Ereck Flowers
D.J. Humphries
Andrus Peat
Jeremiah Poutasi
Donovan Smith

Jesse James Tyler Kroft Jean Sifrin Maxx Williams UCLA Oregon Florida St

Boise St USC TCU Indiana South Carolina Wisconsin Georgia Colorado St Kentucky Miami Florida Mississippi St Texas A&M Alabama

USC
Auburn
Alabama
Maryland
USC
Michigan
Oklahoma
Houston
California
Kansas
UCF
South Carolina
Arizona St

Florida Auburn Miami Florida Stanford Utah Penn St

Penn St Rutgers UMass Minnesota

Defensive Linemen

Deion Barnes Mario Edwards Jr. **Dante Fowler Jr. Randy Gregory** Eli Harold **Danielle Hunter Shane Ray** Noah Spence **Max Valles Arik Armstead Ellis McCarthy Leonard Williams Malcom Brown Xavier Cooper Christian Covington Eddie Goldman Jordan Phillips Darius Philon**

Unebackers

Kwon Alexander Benardrick McKinney Shau Thompson

Defensive Backs

Alex Carter
Jalen Collins
Ronald Darby
Lorenzo Doss
Jacoby Glenn
Marcus Peters
Trae Waynes
P.J. Williams
Durell Eskridge
Landon Collins
Chris Hackett
Gerod Holliman
James Sample

Punter

Bradley Pinion

Penn St Florida St Florida Nebraska Virginia LSII Missouri Ohio St Virginia Oregon UCLA USC **Texas Wash St** Rice Florida St Oklahoma Arkansas

LSU Miss St Washington

Stanford LSU Florida St Tulane UCF Washington Mich St Florida St Syracuse Alabama TCU Louisville Louisville

Clemson

BY SCHOOL

Florida St 5 **Florida** 4 4 USC Alabama 3 3 Louisville 3 LSU 3 Penn St 2 **Arizo**na St 2 Auburn 2 Miami 2 Miss St 2 Oklahoma 2 Oregon 2 Stanford <u>2</u> TCU 2 UCF UCLA 2 2 Virginia 2 Washington Akron App St **Arkansas** 1 **Boise St** 1 1 Cal Clemson 1 Col St 1 Georgia 1 1 Houston Indiana **lowa St** 1 Kansas Kentucky **Maryland** Michigan Michigan St 1 1 **Minnesota** Missouri Nebraska N Carolina 1 No Colorado 1 **Notre Dame** Rice Rutgers So Carolina Southern Miss 1 Svracuse Texas **Texas A&M** 1 Trinity Int 1 Tulane **UMass** Utah

Wash St

Wisconsin

COACHING CHANG

Air Force

Boise St

E Carolina

Kent St

Michigan

School

Buffalo Central Michigan Colorado State **Florida** Houston **Kansas** Michigan Nebraska **Oregon State Pittsburgh** SMU **Troy**

Wisconsin **Oregon State Pittsburgh** SMU **Troy** Tulsa UNLV

Tulsa

UNLV

Wisconsin

Troy Calhoun, QB Bryan Harsin, QB Central Mich John Bonamego, no FB

Ruffin McNeill, DB

Paul Haynes, DB Jim Harbaugh, QB

Northwestern Pat Fitzgerald, LB

Former Coach

Jeff Quinn **Dan Enos** Jim McElwain Will Muschamp **Tony Levine Charlie Weis Brady Hoke** Bo Pelini Mike Riley **Paul Chryst June Jones Larry Blakeney Bill Blankenship** Bobby Hauck Gary Andersen Mike Riley **Paul Chryst June Jones Larry Blakeney** Bill Blankenship **New Coach**

Lance Leipold John Bonamego Mike Bobo

Jim McElwain **Tom Herman David Beaty**

Jim Harbaugh Mike Riley

Gary Andersen Pat Narduzzi

Chad Morris Neal Brown

Philip Montgomery

Tony Sanchez Paul Chryst **Gary Andersen** Pat Narduzzi **Chad Morris**

Neal Brown

Philip Montgomery

Tony Sanchez Paul Chryst

Okl St Mike Gundy, QB David Shaw, WR **Stanford** Texas Tech Kliff Kingsbury, QB Matt Wells, QB **Utah St**

UTEP

Bobby Hauck

Gary Andersen

Sean Kugler, OL Wisconsin Paul Chryst, QB

School

Alabama State **Bethune Cookman** Columbia **Delaware State** Florida A&M Missouri State Montana Murray State Nicholls **Norfolk State** Penn **Portland State Prairie View A&M**

Samford

Wagner

Youngstown State

VMI

Former Coach

Reggie Barlow **Brian Jenkins** Pete Mangurian **Kermit Blount Earl Holmes Terry Allen** Mick Delaney **Chris Hatcher Charlie Stubbs** Pete Adrian Al Bagnoli **Nigel Burton Heishma Northern** Pat Sullivan **Sparky Woods** Walt Hameline

Eric Wolford

New Coach

Brian Jenkins Terry Sims Al Bagnoli Kenny Carter Alex Wood Dave Steckel **Bob Stitt** Mitch Stewart Tim Rebowe **Latrell Scott Ray Priore Bruce Barnum Willie Simmons Chris Hatcher Scott Wachenheim** Jason Houghtaling

Bo Pelini





2015 SPRING SCHEDULES

1							-			
	ATLANTIC	PRO DAY	SPRING START	SPRING FINISH		EAST	PRO DAY	SPRING START	SPRING FINISH	
	Boston College	Wed, March 18	Thu, Feb 26	Sat, April 11		Akron	Tue, March 10	Mon, March 16	Sat, April 18	
	Clemson	Thu, March 5	Mon, March 2	Sun, April 12		Bowling Green	Mon, March 16	Tue, March 17	Sat, April 11	
	Florida State	Tue, March 31	Wed, March 18	Sat, April 11		Buffalo	Thu, March 12	Wed, March 25	Sat, April 18	
	Louisville	Wed, March 11	Tue, March 24	Fri, April 17		Kent State	Tue, March 10	Mon, March 2	Sat, April 4	
	N.C. State	Mon, March 23	Sun, March 1	Sat, April 11		Massachusetts	Mon, March 30	Sat, March 7	Fri, April 17	
	Syracuse	Tue, April 7	Sun, Feb 22	Sat, April 4	MAG	Miami, Oh	Thu, March 12	Sun, March 15	Sat, April 25	
	Wake Forest	Mon, March 2	Tue, March 3	Sat, April 11		Ohio	Tue, March 24	Sat, Feb 21	Sat, April 4	
ACC	COASTAL	PRO DAY	SPRING START	SPRING FINISH		WEST	PRO DAY	SPRING START	SPRING FINISH	
9	Duke	Wed, March 25	Fri, Feb 6	Fri, March 6		Ball State	Wed, April 1	Tue, March 24	Sat, April 18	
4	Georgia Tech	Fri, March 13	Mon, March 23	Fri, April 17		Central Michigan	Fri, March 20	Sat, March 21	Sat, April 25	
	Miami	Wed, April 1	Tue, Feb 17	Sat March 28		Eastern Michigan	Tue, March 17	Wed, March 4	Sat, April 4	
	North Carolina	Tue, March 24	Sun, March 1	Sat, April 11		Northern Illinois	Fri, March 6	Tue, March 3	Sat, April 11	
	Pittsburgh	Tue, March 3	Sun, March 15	Sat, April 18		Toledo	Mon, March 16	Tue, March 3	Sat, April 11	
	Virginia _	Mon, March 2	Tue, March 17	Sat, April 18		Western Michigan	Thu, March 19	Wed, March 18	Sat, April 18	
	Virginia Tech	Wed, March 18	Tue, March 24	Sat, April 25		MOUNTAIN	PRO DAY	SPRING START	SPRING FINISH	
	FACT	DDO DAV	CDDING CTART	CDDING FINICII		Air Force		Wed, Feb 18	Wed, March 18	
	EAST	PRO DAY	SPRING START	SPRING FINISH		Boise State	Wed, March 18	Mon, March 9	Mon, April 13	
	Cincinnati	Wed, March 11	Fri, Feb 27	Sat, April 4		Colorado State	Wed, March 11	Tue, March 10	Sat, April 18	
	Connecticut	Tue March 31	Sat, March 7	Sat, April 11		New Mexico	Thu, March 5	Mon, March 23	April 24 or 25	
_	East Carolina	Thu, March 26	Fri, March 20	Sat, April 18		Utah State	Thu, March 5	Mon, March 16	Sat, April 11	
4	Temple UCF	Wed, March 18	Mon, March 23	Sat, April 25	3	Wyoming	Thu, March 12	Mon, March 30	Sat, April 25	
3	USF	Wed, March 25	Wed, March 18	Sat, April 18 Sat, March 28	S	WEST	PRO DAY	SPRING START	SPRING FINISH	
AMERICAN		Wed, March 11	Mon, Feb 23	•		Fresno State	Thu, March 12	Mon, March 2	Sat, March 28	
	WEST	PRO DAY	SPRING START	SPRING FINISH		Hawaii	Thu, March 19	Sat. April 4	Sat, May 2	
	Houston	Thu, March 26	Mon, March 9	Sat, April 18		Nevada	Wed, March 25	Mon, March 30	Sat, April 25	
5	Memphis	Wed, March 18	Sun, March 1	Fri, April 10		San Diego State	Thu, March 19	Sun, Feb 22	Wed, March 25	
	Navy	14/ 1.14 1.05	Mon, March 9	Fri, April 10		San Jose State	Wed, March 18	Fri, March 6	Mon, April 6	
	SMÚ	Wed, March 25	Tue, March 17	Sat, April 18		UNLV	Thu, March 12	Tue, March 10	Sat, April 18	
	Tulane	Thu, March 26	Wed, Feb 18	Sat, March 21		NORTH	PRO DAY	SPRING START	SPRING FINISH	
	Tulsa	Thu, March 9	Sun, March 8	Sat, April 18		California	Tue, March 17	Mon, March 9	Sat, April 18	
	EAST	PRO DAY	SPRING START	SPRING FINISH		Oregon	Thu, March 12	Tue, March 31	Sat, May 2	
	Indiana	Mon, March 30	Thu, March 26	Sat, April 18		Oregon State	Fri, March 13	Tue, March 3	Sat, April 18	
	Maryland	Thu, April 2	Mon, March 2	Sat, April 11		Stanford	Thu, March 19	Mon, Feb 23	Sat, April 11	
	Michigan	Thu, March 12	Tue, Feb 24	Sat, April 4	8	Washington	Thu, April 2	Mon, March 30	Sat, April 25	
_	Michigan State	Wed, March 18	Tue, March 24	Sat, April 25	 ; 	Washington State	Thu, March 12	Thu, March 12	Tue, April 28	
Z	Ohio State	Fri, March 13	Tue, March 10	Sat, April 18	خه	SOUTH	PRO DAY	SPRING START	SPRING FINISH	
	Penn State	Thu, March 19	Fri, March 20	Sat, April 18	PAG-12	Arizona	Tue, March 10	Wed. March 4	Fri, April 10	
	Rutgers	Wed, March 11	Tue, March 24	Fri, April 24	₽	Arizona State	Fri, March 6	Mon, March 16	Fri, April 10 Fri, April 10	
BIG	WEST	PRO DAY	SPRING START	SPRING FINISH		Colorado	Wed, March 11	Fri, Feb 13	Sat, March 15	
8	Illinois	Thu, March 5	Sat, March 14	Sat, April 18		UCLA	Tue, March 10	Mon, March 31	Sat, April 25	
	lowa	Mon, March 23	Wed, March 25	Sat, April 25		USC	Wed, March 11	Tue, March 3	Sat, April 23	
	Minnesota	Mon, March 2	Tue, March 3	Sat, April 11		Utah	Thu, March 26	Tue, March 24	Sat, April 25	
	Nebraska	Thu, March 5	Sat March 7	Sat, April 11						
	Northwestern	Tue, March 3	Wed, Feb 25	Sat, April 4 or 11		EAST	PRO DAY	SPRING START	SPRING FINISH	
	Purdue	Wed, March 4	Tue, March 10	Sat, April 18		Florida	Tue, April 7	Mon, March 16	Sat, April 11	
	Wisconsin	Wed, March 11	Sun, March 15	Sat, April 25		Georgia	Wed, March 18	Tue, March 17	Thu, April 16	
						Kentucky Missouri	Thu, March 12 Thu, March 19	Sat, March 7 Tue, March 10	Wed, April 15 Sat, April 18	
	SCHOOL	PRO DAY	SPRING START	SPRING FINISH		South Carolina	Wed, April 1	Tue, March 17	Sal, April 10 Cat April 11	
	Baylor	Wed, March 18	Tue, Feb 24	Thu, April 2		Tennessee	Tue, March 24	Wed, March 25	Sat, April 11 Sat, April 25	
⊘ J	Iowa State	Tue, March 24	Tue, March 3	Sat, April 11	دے	Vanderbilt	Tue, March 10	Mon, Feb 16	Sat, March 21	
12	Kansas	Wed, March 25	Tue, March 24	Sat, April 25	SEG	WEST	PRO DAY	SPRING START	SPRING FINISH	
45	Kansas State	Tue, March 10	Wed, April 1	Sat, April 25	S	Alabama	Wed, March 11	Fri, March 13	Sat, April 18	
BIC	Oklahoma Oklahoma Stata	Wed, March 11	Sat, March 7	Sat, April 11		Arkansas	Wed, March 4	Mon, March 16	Sat, April 16 Sat, April 25	
—	Oklahoma State	Thu, March 12 Tue, March 24	Thu, March 12 Wed, March 25	Sat, April 18 Sat, April 18		Auburn	Tue, March 3	Tue, March 10	Sat, April 18	
	Texas			Fri, April 10		LSU	Fri, March 27	Sat, March 7	Sat, April 18	
	TCU Texas Tech	Fri, March 27	Sat, Feb 28 Sat, Feb 28	Wed, April 8		Ole Miss	Thu, March 5	Tue, March 3	Sat, April 11	
	West Virginia	Fri, March 13	Sun, March 15	Sat, April 25		Mississippi State	Wed, March 4	Wed, March 18	Sat, April 18	
						Texas A&M	Wed, March 4	Mon, March 2	Sat, April 11	
	EAST	PRO DAY	SPRING START	SPRING FINISH		SCHOOL	PRO DAY	SPRING START	SPRING FINISH	
	Charlotte	TBA	Sat, March 14	Sat, April 18		Appalachian State	Fri, March 6	Sat. Feb 7	Wed, March 4	
	Florida Atlantic	Thu, April 2	Tue, March 10	Sat, April 11	<u>_</u>	Arkansas State	Tue, March 3	Fri, March 13	Mon, April 20	
	FIU	Wed, April 1	Thu, March 19	Fri, April 17		Georgia Southern	Mon, March 23	Wed, March 25	Sat, April 18 Sat, April 11	
	Marshall	Wed, March 11	Tue, March 24	Sat, April 25	BELL	Georgia State	Fri, March 13	Mon, March 9	Sat, April 11	
	Middle Tennessee		Fri, March 20	Sat, April 18		Idaho Louisiana	Thu, March 12 Wed, March 25	Wed, March 25 Tue, March 3	Fri, April 24 Wed, April 1	
₫		Thu, March 19	Tue, March 3	Sat, April 11		ULM	Thu, March 19	Mon, March 2	Sat, March 28	
SA	Old Dominion		Tue, March 17	Sat, April 18	SUN	New Mexico State	Tue, March 3	Mon, March 30	Sat, March 26 Sat, April 25	
USA	Old Dominion WKU	Wed, March 18			U3	INOW MICHIOU STATE		mon, maion de	out, April 20	
GUSA	Old Dominion WKU WEST	Wed, March 18 PRO DAY	SPRING START	SPRING FINISH		South Alahama	Mon March 30	Mon March 16	Sat Anril 11	
GUSA	Old Dominion WKU WEST Louisiana Tech	Wed, March 18 PRO DAY Thu, March 19	SPRING START Fri, March 13	Sat, April 18		South Alabama Texas State	Mon, March 30 Mon, March 23	Mon, March 16 Fri. Feb 27	Sat, April 11 Sat, April 4	
CUSA	Old Dominion WKU WEST Louisiana Tech North Texas	Wed, March 18 PRO DAY Thu, March 19 Thu, March 26	SPRING START Fri, March 13 Tue, March 10	Sat, April 18 Sun, April 19		Texas State	Mon, March 23	Fri. Feb 27	Sat, April 4	
CUSA	Old Dominion WKU WEST Louisiana Tech North Texas Rice	Wed, March 18 PRO DAY Thu, March 19 Thu, March 26 Wed, March 25	SPRING START Fri, March 13 Tue, March 10 Tue, March 10	Sat, April 18 Sun, April 19 Fri, April 10		Texas State Troy	Mon, March 23 Mon, March 2	Fri, Feb 27 Tue, March 24	Sat, April 4 Sat, April 25 SPRING FINISH	
CUSA	Old Dominion WKU WEST Louisiana Tech North Texas Rice Southern Miss	Wed, March 18 PRO DAY Thu, March 19 Thu, March 26 Wed, March 25 Fri, March 6	SPRING START Fri, March 13 Tue, March 10 Tue, March 10 Sun, March 15	Sat, April 18 Sun, April 19 Fri, April 10 Sat, April 18		Texas State Troy SCHOOL Army	Mon, March 23 Mon, March 2 PRO DAY Tue, March 10	Fri, Feb 27 Tue, March 24 SPRING START Thu, March 12	Sat, April 4 Sat, April 25 SPRING FINISH	
CUSA	Old Dominion WKU WEST Louisiana Tech North Texas Rice	Wed, March 18 PRO DAY Thu, March 19 Thu, March 26 Wed, March 25	SPRING START Fri, March 13 Tue, March 10 Tue, March 10	Sat, April 18 Sun, April 19 Fri, April 10		Texas State Troy SCHOOL	Mon, March 23 Mon, March 2 PRO DAY	Fri, Feb 27 Tue, March 24 SPRING START	Sat, April 4 Sat, April 25	

WHO PLAYS THE NCAA'S TOUGHEST 2015 SCHEDULE

Let the discussions begin! I've taken all the 2015 schedules and have ranked them based on their opponent's records last year. The returning National Champion Ohio St Buckeyes play 4 non-conference opponents in Virginia Tech, Hawaii, Northern Illinois and Western Michigan this year. These 4 teams finished last season 7-6, 4-9, 11-3, and 8-5 for a combined 30-23 record. Add that to the record of 56-46 which is the combined total for Ohio State's 2015 Big 10 opponents from last year giving you a total of 86-69. In the chart below you will find that OSU ranks #42. Many call this the NCAA method for strength of schedule and it's a good starting point when comparing how tough a road your favorite team will face this season.

My 2015 toughest schedule rankings will be released in May on a blog but here is one quick example from last year on why started my own strength of schedule decades ago. I had TCU as my most improved team in the country for 2014 and they wound up getting to TWELVE wins and nearly made the first ever play offs! I also had Memphis as one of my most improved teams and they not only made it to Miami Beach Bowl, but also won it and finished 10-3 ranked #25 in the AP Poll. However, if you used the NCAA method you only got credit for playing two teams who were a combined 7-17 in 2013 with TCU being 4-8 and Memphis 3-9.

I want to reiterate that these rankings ARE NOT mine. Below you will find that the Washington Huskies have the NCAA's #1 toughest schedule as the 12 opponents they face this season had a combined record last year of 101-56 (64.3%). On the flipside of the NCAA method, Marshall will play the easiest schedule as their 2015 opponents had a combined record of only 54-89 (37.8%). Which Power-5 teams has the easiest schedule and which Group-5 teams has the toughest? The Duke Blue Devils have the #103 schedule and lowa has the #101 and on the flipside BYU has the #17 schedule, Connecticut the #22 and Western Michigan the #33.

One note about the last category. I took the final AP Top 25 poll from last year and then looked at two lists. The first list was Others receiving votes" and then I looked at all teams that were not in the Final Top 25 but were in the AP Top 25 for 4 weeks or more during the year. If a team was on BOTH those lists I included them as being a ranked team for the year. Those teams were #26 Notre Dame (28 votes) and 10 weeks in the AP Top 25, #27 Stanord (27 votes, 7 weeks ranked), #28 Nebraska (22 votes, 11 weeks ranked), #30 Duke (18 votes, 4 weeks ranked), #31 LSU (12 votes, 10 weeks ranked), #35 Oklahoma (7 votes, 11 weeks ranked) and #36 Texas A&M (7 votes, 8 weeks ranked). I counted those 7 along with the other top 25. Those that just missed were South Carolina, Okla St and East Carolina who were each ranked for 4 weeks or more but did not receive ANY votes at the end of the year. Air Force, Utah St, Arkansas, Minnesota (ranked 1 week), Northern IIlinois and Colorado St (ranked 2 weeks) all received some votes in the final poll but most were not ranked even once during the year.

Who plays the most of these 32 ranked teams this year? How about Colorado, USC, Washington, Auburn, Alabama and Arkansas who each play SEVEN! (more than half of their opponents!) Who plays the fewest of these ranked teams? Well, there are 40 teams that play 1 ranked team or less and 38 of them are in non Power 5 conferences. The only two teams who play in a Power 5 conference that meet this criteria are Ohio State and Duke who play ONE each!

There are 5 teams that face TEN teams that finished with a winning record last year. Those teams are Alabama, Arkansas, Texas A&M, LSU and Kentucky. There are just 13 teams that face 4 or less teams that had a winning record last year and the only ones of those in the Power 5 conferences are lowa and Duke who face 4 apiece. Marshall plays just one.

2015 Opponents with their 2014 Records

		Op	p's Re	ecords			Op	p's R	ecords
Rnk		W	L	WIN%	Rnk		W.	Ĺ	WIN%
1	Washington	101	56	64.3%	65	Air Force	83	72	53.6%
2	Arkansas	99	57	63.5%	66	FIU	80	70	53.3%
3	Miami, Fl	97	58	62.6% 62.3%	67	Nebraska	82	72	53.3%
4	Alabama Kentucky	96 95	58 58	62.3% 62.1%	68	Syracuse	81	72 72	52.9% 52.3%
4 5 6 7	Purdue	97	61	61.4%	69 69	Oklahoma St Army	79 79	72	52.3%
7	California	95	61	60.9%	71	Fla Atlantic	77	71	52.0%
8	Auburn	92	60	60.5%	72	USF	79	73	52.0%
	Michigan St	95	62	60.5%	73	Missouri	78	73	51.7%
10	Texas A&M	93	61	60.4%	74	Wyoming	79	74	51.6%
10	Georgia	93	61	60.4%	75	Miami, Oh	76	72	51.4%
12	Virginia	94	62	60.3%	76	Ohio	77	73	51.3%
13 14	Maryland Kansas	95 93	63 62	60.1% 60.0%	77 78	Troy	76	73 76	51.0%
14	Georgia Tech	93	62	60.0%	76 79	Oregon St Idaho	78 74	76 73	50.7% 50.3%
16	Boston College		62	59.5%	79	Central Mich	74	73	50.3%
17	Iowa St	92	63	59.4%	81	Middle Tenn	76	75	50.3%
17	BYU	92	63	59.4%	82	Hawaii	84	84	50.0%
19	Utah	93	65	58.9%	82	Tulane	75	75	50.0%
20	Minnesota	90	63	58.8%	82	UCLA	76	76	50.0%
21 22	USC	91	65	58.3%	82	New Mexico	76	76	50.0%
22	South Carolina Connecticut	89 89	64 64	58.2% 58.2%	87	North Texas	76 76	77 77	49.7%
24	Tennessee	89	65	57.8%	87 89	Boise St Baylor	76 75	77 76	49.7% 49.7%
25	Clemson	88	65	57.5%	89	Tulsa	75	76	49.7%
26	Texas Tech	89	66	57.4%	89	Oklahoma	75	76	49.7%
26	Mississippi St	89	66	57.4%	92	Kansas St	75	77	49.3%
28	LSU	87	65	57.2%	93	Kent St	74	77	49.0%
29	Vanderbilt	87	66	56.9%	94	TCU	74	78	48.7%
29	West Virginia	87	66	56.9%	95	So Alabama	72	76	48.7%
31 31	Michigan Arizona St	88 88	67 67	56.8% 56.8%	96	Wisconsin	74	79	48.4%
33	Mississippi	87	67	56.5%	97 98	Eastern Mich Rice	72 71	78 77	48.0% 48.0%
33	Western Mich	87	67	56.5%	99	Bowling Green	70	77	47.6%
35	Utah St	88	68	56.4%	100	Arkansas St	70	79	47.0%
36	SMU	85	66	56.3%	101	lowa	65	74	46.8%
37	Stanford	87	68	56.1%	102	WKU	70	80	46.7%
37	UNLV	87	68	56.1%	103	No Illinois	70	81	46.4%
39	Colorado	94	74	56.0%	103	Duke	70	81	46.4%
40 41	Florida St Florida	85 86	67 68	55.9% 55.8%	105 106	Temple	69 68	80 79	46.3% 46.3%
42	Ohio St	86	69	55.5%	106	New Mex St Texas St	68	79 79	46.3%
42	Washington St	86	69	55.5%	108	Ball St	70	82	46.1%
44	UTSA	84	68	55.3%	109	Cincinnati	69	81	46.0%
44	Texas	84	68	55.3%	110	Old Dominion	68	80	46.0%
46	Virginia Tech	86	70	55.1%	111	Houston	68	81	45.6%
47	Southern Miss	83	68	55.0%	112	ULM D. ((a.l.)	73	88	45.3%
47 49	Louisville Fresno St	83 85	68 70	55.0% 54.8%	113	Buffalo	68	82	45.3%
50	Georgia St	82	69	54.3%	114 115	San Diego St East Carolina	64 67	78 82	45.1% 45.0%
50	Penn St	82	69	54.3%	116	Colorado St	69	85	44.8%
52	Northwestern	83	70	54.3%	117	Charlotte	65	81	44.5%
52	Pittsburgh	83	70	54.3%	118	Toledo	67	84	44.4%
52	Illinois	83	70	54.3%	119	App St	65	82	44.2%
52	North Carolina	83	70	54.3%	120	Navy	65	84	43.6%
52	Indiana	83	70 71	54.3%	121	Memphis	65	85	43.3%
57 58	San Jose St	84 82	71	54.2%	122	UCF	64	85	43.0%
58 58	Arizona Oregon	82	70 70	54.0% 54.0%	123 124	Nevada UL Lafayette	65 62	87 86	42.8% 41.9%
60	Louisiana Tech	81	70	53.6%	125	Ga Southern	61	86	41.5%
61	Notre Dame	82	71	53.6%	126	UMass	58	88	39.7%
61	Wake Forest	82	71	53.6%	127	Akron	58	90	39.2%
61	Nc State	82	71	53.6%	128	UTEP	56	91	38.1%
61	Rutgers	82	71	53.6%	129	Marshall	54	89	37.8%
	Th				- TENI			J P	dele le ex

There are just 4 teams that face TEN teams that were bowl eligible last year (6 or more wins) and those teams are Alabama, Arkansas, Vanderbilt and Virginia. If a team finished 6-6 or 6-7 they would be on this list and not on the list of teams with a winning record. The teams that face the fewest teams that were bowl eligible last year are Marshall, UTEP and UMass who face 4 each.

Predicting the preseason AP top 10

By Phil Steele as Published on ESPN Insider Friday, February 13, 2015

In each of the past six years, during the off season, I have come up with a projected top 10 of the preseason AP poll on my website. I do this by taking several different factors into account:

- Most AP voters usually look at a couple of criteria when they evaluate a team for the upcoming season. First, they look at the number of returning starters the team has coming back, particularly at the offensive skill positions. A team that returns its starting quarterback and a combination of its running backs and wide receivers, for example, is often more highly regarded than a team that loses its starting quarterback but returns its entire offensive line. Similarly, a team that returns most of its starters on offense but loses a lot of its Defensive playmakers is usually more highly regarded than a team that returns a majority of its Defensive starters but loses its skill-position players on offense.
- Another factor weighed heavily is the performance of the team in its bowl game, which is undoubtedly the lasting image voters carry with them during the offseason. A team coming off a huge bowl win is usually more highly regarded than a team that is coming off a bowl loss, regardless of what its schedule looks like for the upcoming season.
- Also weighed heavily is where the teams finished the previous year. Naturally, teams that finished somewhere in the rankings (top 25) have a much better chance of being preseason top 10 than a team that finished unranked last year.

Using these factors -- and a few others, such as strength of schedule -- I project the preseason AP top 10 every year at the start of February, which in most cases is six months in advance of the poll's release. Now, as you all know, a lot can happen between February and August, including injuries, suspensions and transfers. But over the past six years, I have been very successful using this method, correctly projecting 56 of 60 teams (93.3 percent), including a perfect 10-for-10 again in 2014.

Before I go into the rankings, it is important to make the point that this is NOT my preseason top 10 for next season, but rather what I am projecting the AP top 10 will look like to start the season. If you're familiar with my college football preview magazine, you will know that every year I tend to go out on a limb for a couple of teams in my top 10, and this year will be no different.

Now, let's take a look at this year's projected preseason AP top 10 teams.

1. Ohio State Buckeyes

The Buckeyes were thought to be a year away from their best team and a national title, but even down to a QB who was third string at the start of August, they went out and upset Wisconsin in the Big Ten title game, upset Alabama in the Sugar Bowl and upset Oregon in the champion-ship game. I do believe this year's team is even stronger than the 2014 version and, unlike last summer when the QB depth was questioned by many, they now have three quarterbacks who have either been a Heisman contender or led the team to a national title. OSU is the first Defending champ since LSU in 2007 to not lose a single underclassmen early to the NFL draft. OSU had a lot of super sophomores last year. Not only do they have 15 returning starters, but the Buckeyes' road games this year are against Virginia Tech, Indiana, Rutgers, Illinois and Michigan, and not a single one of those teams drew a single vote in the AP poll, and they weren't even among the top 38 at the end of last year.

2.TCU Horned Frogs

Every year people ask me for my favorite team, and I always say, "The team I picked higher than everyone else." That team last year was the TCU Horned Frogs, who were coming off a 4-8 season but were my No. 1 Most Improved Team, and the Frogs did not disappoint me, nearly landing in the College Football Playoff. Had Ohio State not Defeated Oregon in the manner it did, TCU very well could be the preseason No. 1 team. The Frogs beat their opponents last year by an average of 46.5-19. TCU outgained its foes by 191 yards per game last year and finished No. 1 in my individual game grade category, and in the Chick-fil-A Peach Bowl they destroyed No. 9 Ole Miss 42-3 with a 423-129 edge in yardage. This year, the Frogs have 14 returning starters, including Trevone Boykin, RB Aaron Green and their top 3 receivers in Josh Doctson, Kolby Listenbee and Deante' Gray. They do have to play Kansas State and Oklahoma on the road, but I'll call for them to land at No. 2 in the AP poll in August.

3. Alabama Crimson Tide

The Tide brought in another No. 1-rated recruiting class. As happens every year, and heading into the playoffs last year, they were the team favored to win it all before getting upset by the Buckeyes. Yes, they have just 11 returning starters including only four back on offense, but the Tide just rolls new players into the key spots each year. The biggest loss on offense is WR Amari Cooper, but they have one of the best sets of running backs in the country, and keep in mind Blake Sims had no starting experience last year, so this year's QB could put up similar stats in the Lane Kiffin offense. With seven starters back from a Defense that is always at the top, Alabama will Dinitely be in the top 5, and I think they land as high as No. 3.

4. Baylor Bears

Baylor finished last year No. 7, and had it not blown a late lead against Michigan State in the Goodyear Cotton Bowl Classic, it would have finished even higher. This year, the Bears have an amazing 17 returning starters, and it seems that no matter who they put at QB, they have outstanding success in this system. Baylor is known for its offense, but it has one of the best Defensive lines in the country. The Bears play TCU and Kansas State on the road but will be a determined team after just missing out on the playoffs last year.

5. Oregon Ducks

While he's not guaranteed a starting job (see Jake Coker with Alabama last year), bringing in Vernon Adams is huge for Oregon, as he had great success against the two Pac-12 teams he faced the last two years and threw for 10,438 yards with 110 touchdowns and 31 interceptions, while twice being the runner-up for the Walter Payton Award (FCS equivalent to the Heisman) at Eastern Washington. Adams should be a fine replacement for Marcus Mariota, and the Ducks have a great deal of depth at RB and WR with seven offensive starters back. Oregon does play Michigan State, Arizona State and Stanford on the road, but it's been pretty much an automatic as the Ducks' preseason ranking has been No. 3, No. 5, No. 3 and No. 3 the past four years.

6. Michigan State Spartans

MSU made my article for the first time last year when I pegged them to be No. 8 in the AP preseason poll, and that is exactly where the Spartans opened up. That comeback win against Baylor in the Cotton Bowl was huge, and they do have 13 returning starters (including QB Connor Cook, which is always a good place to start) and a veteran O-line. The Spartans' Defense is always solid and has seven starters back. They have one road game against a team that finished in the AP Top 25, and that a big one (Ohio State). They do get to host Oregon in Week 2 with the Ducks breaking in a new QB.

7. USC Trojans

USC got a nice blowout win over Notre Dame and a bowl win to finish last year at No. 20. This year, the sanctions are gone, the depth returns, they have 14 returning starters and two key things happened in the postseason. QB Cody Kessler opted to stay, and he was the best QB you never heard of last year, throwing for 3,826 yards (69.7 percent, 39 touchdowns, five interceptions), and they also brought in one of the best recruiting classes in the country. Their starting 22 can match up with almost every other team in the country, and those final 2 factors put the Trojans into the top 10.

8. Florida State Seminoles

One game. FSU has lost a grand total of one game the past two years. In fact, the Seminoles are 39-3 the past three years. Jimbo Fisher brings in an elite recruiting class year in and year out. Yes, there are some losses for the Seminoles, as just 11 startersreturn, and they lose 2013 Heisman winner Jameis Winston. Still, talent abounds, and their Defense this year will more resemble 2013 (281 ypg) than last year's numbers (397 ypg) with seven starters back. They have just five road games this year with Georgia Tech, Clemson and Florida the trickiest, but they will likely be favored in all three.

9. Auburn Tigers

Just two years ago, Auburn was in the national title game despite not even being ranked in the preseason. Last year, the Tigers underachieved as they opened up preseason No. 6 and finished No. 22, including an Outback Bowl loss to Wisconsin. While they lose their QB, Jeremy Johnson looked great taking over for Nick Marshall and has a lot of talent to work with. Defense has not been a strong suit for Auburn in recent years, but with eight returning starters and Will Muschamp as the Defensive coordinator, it will be this year. Auburn has just four true road games, and none of the four teams finished 2014 ranked. With another great recruiting class coming in, Auburn should make the preseason top 10.

10. Georgia Bulldogs

Last year seemed like a very disappointing year for Georgia and yet it still finished at No. 9. I don't think the AP voters will put three teams from the SEC West in the top 10, as they will knock each other off, but UGA is the clear-cut front-runner to win the SEC East. At times last season, the Bulldogs looked like the best team in college football, and they return their star-studded backfield led by Nick Chubb and bring in another tremendous recruiting class. With Florida at a neutral site, they have just three true SEC road games this year, and while they do play both Alabama and Georgia Tech, I think UGA will be the No. 10 team in the preseason AP poll.

Next week, I will release a couple of more teams on Twitter (@philsteele042) as well as online at philsteele.com. After hitting on 93.3 percent of these preseason AP top 10 projections last year, hopefully I'll go 10-for-10 again this year.

Team	7	RET STR'S QB*	Yard YPG F		Passir YPG Ran		Rushii YPG Rani		Scor YPG R	
Alabama	0	4	485	(17)	277.9	(29)	206.6	(37)	36.8	(16)
Alabama	D	7	312	(11)	223.7	(61)	88.7	(2)	16.6	(4)
Arkansas	0	9*	406	(63)	188.0	(102)	218.0	(26)	31.9	(45)
Arkansas	D	6	345	(23)	221.4	(57)	124.0	(22)	20.3	(16)
Auburn	0	4	485	(18)	229.5	(67)	255.5	(14)	35.5	(26)
Auburn	D	8	389	(61)	239.2	(86)	149.5	(46)	26.1	(60)
Florida	0	4*	368	(96)	179.9	(106)	187.7	(43)	30.3	(56)
Florida	D	6	311	(9)	194.2	(23)	116.8	(12)	21.2	(23)
Georgia	0	7	458	(30)	199.9	(90)	257.8	(12)	41.3	(8)
Georgia	D	5	334	(18)	158.4	(2)	175.6	(78)	21.3	(25)
Kentucky	0	7*	385	(82)	231.2	(64)	153.3	(79)	29.2	(64)
Kentucky	D	7	407	(79)	215.8	(46)	191.2	(92)	31.3	(94 <u>)</u>
LSU	0	9*	387	(80)	162.9	(116)	224.5	(25)	27.6	(74)
LSU	D	6	306	(8)	162.3	(4)	143.5	(38)	16.4	(3)
Mississippi St	0	5*	514	(8)	280.7	(23)	233.1	(23)	36.9	(15)
Mississippi St	D	4	412	(82)	285.2	(125)	126.5	(25)	19.4	(10)
Missouri	0	7*	367	(97)	189.1	(101)	177.9	(55)	27.8	(72)
Missouri	Ď	6	345	(24)	208.5	(39)	136.0	(30)	21.4	(26)
Ole Miss	0	9	419	(54)	263.6	(38)	155.5	(75)	28.3	(70)
Ole Miss	Ď	7	321	(13)	187.6	(16)	133.6	(29)	13.8	(1)
South Carolina	0	4	443	(35)	281.6	(22)	161.0	(67)	32.6	(42)
South Carolina	_	8	434	(93)	219.2	(53)	214.4	(109)	31.2	(93)
Tennessee	0	10*	371	(93)	224.2	(71)	146.4	(92)	28.9	(65)
Tennessee	Ď	8	360	(35)	197.8	(29)	162.1	(66)	23.9	(40)
Texas A&M	0	8*	455	(32)	305.5	(12)	149.9	(84)	35.2	(28)
Texas A&M	D	7	449	(103)	225.5	(64)	223.5	(114)	27.3	(71)
Vanderbilt	0	9*	288	(125)	179.1	(107)	109.3	(116)	17.2	(119)
Vanderbilt	D	9	402	(72)	218.3	(52)	183.8	(88)	33.3	(106)
Team	DEF	QB*		Rank	Passii YPG Ran	ık	Rushi YPG Ran	k	Scoi YPG R	ank
Illinois	DEF O	STR'S QB* 8*	YPG 1 367	(98)	YPG Ran 249.8	(49)	YPG Ran 117.5	(114)	YPG R 25.9	(86)
Illinois Illinois	O D	STR'S QB* 8* 7	367 464	(98) (115)	249.8 214.8	(49) (45)	YPG Ran 117.5 249.6	(114) (123)	YPG R 25.9 33.9	(86) (109)
Illinois Illinois Indiana	O D O	STR'S QB* 8* 7	367 464 405	(98) (115) (64)	249.8 214.8 141.4	(49) (45) (122)	117.5 249.6 263.6	(114) (123) (10)	25.9 33.9 25.1	(86) (109) (90)
Illinois Illinois Indiana Indiana	O D O D	STR'S QB* 8* 7 6* 6	367 464 405 434	(98) (115) (64) (94)	249.8 214.8 141.4 251.1	(49) (45) (122) (98)	117.5 249.6 263.6 182.7	(114) (123) (10) (84)	25.9 33.9 25.1 32.8	(86) (109) (90) (102)
Illinois Illinois Indiana Indiana Iowa	O D O D O	STR'S QB* 8* 7 6* 6	367 464 405 434 400	(98) (115) (64) (94) (66)	249.8 214.8 141.4 251.1 237.0	(49) (45) (122) (98) (56)	117.5 249.6 263.6 182.7 163.1	(114) (123) (10) (84) (63)	25.9 33.9 25.1 32.8 28.1	(86) (109) (90) (102) (71)
Illinois Illinois Indiana Indiana Iowa Iowa		8* 7 6* 6 7	367 464 405 434 400 335	(98) (115) (64) (94) (66) (19)	249.8 214.8 141.4 251.1 237.0 175.8	(49) (45) (122) (98) (56) (8)	117.5 249.6 263.6 182.7 163.1 158.8	(114) (123) (10) (84) (63) (59)	25.9 33.9 25.1 32.8 28.1 24.0	(86) (109) (90) (102) (71) (41)
Illinois Illinois Indiana Indiana Iowa Iowa Maryland	O D O D O	8* 7 6* 6 5 7 6	367 464 405 434 400 335 342	(98) (115) (64) (94) (66) (19) (112)	249.8 214.8 141.4 251.1 237.0 175.8 220.2	(49) (45) (122) (98) (56) (8) (73)	117.5 249.6 263.6 182.7 163.1 158.8 121.7	(114) (123) (10) (84) (63) (59) (111)	25.9 33.9 25.1 32.8 28.1 24.0 28.5	(86) (109) (90) (102) (71) (41) (68)
Illinois Illinois Indiana Indiana Iowa Iowa Maryland Maryland		8* 7 6* 6 4	367 464 405 434 400 335 342 438	(98) (115) (64) (94) (66) (19) (112) (97)	249.8 214.8 141.4 251.1 237.0 175.8 220.2 236.5	(49) (45) (122) (98) (56) (8) (73) (80)	117.5 249.6 263.6 182.7 163.1 158.8 121.7 201.6	(114) (123) (10) (84) (63) (59) (111) (100)	25.9 33.9 25.1 32.8 28.1 24.0 28.5 28.9	(86) (109) (90) (102) (71) (41) (68) (83)
Illinois Illinois Indiana Indiana Iowa Iowa Maryland Maryland Michigan	00000000	8* 7 6* 6 5 7 6 4 9	367 464 405 434 400 335 342 438 333	(98) (115) (64) (94) (66) (19) (112) (97) (115)	249.8 214.8 141.4 251.1 237.0 175.8 220.2 236.5 170.2	(49) (45) (122) (98) (56) (8) (73) (80) (112)	117.5 249.6 263.6 182.7 163.1 158.8 121.7 201.6 162.8	(114) (123) (10) (84) (63) (59) (111) (100) (64)	25.9 33.9 25.1 32.8 28.1 24.0 28.5 28.9 20.9	(86) (109) (90) (102) (71) (41) (68) (83) (110)
Illinois Illinois Indiana Indiana Iowa Iowa Maryland Maryland Michigan Michigan		8* 7 6* 6 4 9 8	367 464 405 434 400 335 342 438 333 311	(98) (115) (64) (94) (66) (19) (112) (97) (115) (10)	249.8 214.8 141.4 251.1 237.0 175.8 220.2 236.5 170.2 193.7	(49) (45) (122) (98) (56) (8) (73) (80) (112) (21)	117.5 249.6 263.6 182.7 163.1 158.8 121.7 201.6 162.8 117.7	(114) (123) (10) (84) (63) (59) (111) (100) (64) (15)	25.9 33.9 25.1 32.8 28.1 24.0 28.5 28.9 20.9 22.4	(86) (109) (90) (102) (71) (41) (68) (83) (110) (28)
Illinois Illinois Indiana Indiana Iowa Iowa Maryland Maryland Michigan Michigan Michigan St		8*7 6*6 57 64 9 8*	367 464 405 434 400 335 342 438 333 311 501	(98) (115) (64) (94) (66) (19) (112) (97) (115) (10) (11)	249.8 214.8 141.4 251.1 237.0 175.8 220.2 236.5 170.2 193.7 265.6	(49) (45) (122) (98) (56) (8) (73) (80) (112) (21) (36)	117.5 249.6 263.6 182.7 163.1 158.8 121.7 201.6 162.8 117.7 235.2	(114) (123) (10) (84) (63) (59) (111) (100) (64) (15) (21)	25.9 33.9 25.1 32.8 28.1 24.0 28.5 28.9 20.9 22.4 43.0	(86) (109) (90) (102) (71) (41) (68) (83) (110) (28) (7)
Illinois Illinois Indiana Indiana Iowa Iowa Maryland Maryland Michigan Michigan Michigan St Michigan St		8* 7 6* 6 4 9 8 6* 7	367 464 405 434 400 335 342 438 333 311 501 294	(98) (115) (64) (94) (66) (19) (112) (97) (115) (10) (11) (7)	249.8 214.8 141.4 251.1 237.0 175.8 220.2 236.5 170.2 193.7 265.6 196.0	(49) (45) (122) (98) (56) (8) (73) (80) (112) (21) (36) (26)	117.5 249.6 263.6 182.7 163.1 158.8 121.7 201.6 162.8 117.7 235.2 97.5	(114) (123) (10) (84) (63) (59) (111) (100) (64) (15) (21) (6)	25.9 33.9 25.1 32.8 28.1 24.0 28.5 28.9 20.9 22.4 43.0 19.9	(86) (109) (90) (102) (71) (41) (68) (83) (110) (28) (7) (12)
Illinois Illinois Indiana Indiana Iowa Iowa Maryland Maryland Michigan Michigan Michigan St Michigan St Minnesota		8* 7 6* 6 5 7 6 4 9 8 6* 7 5*	367 464 405 434 400 335 342 438 333 311 501 294 357	(98) (115) (64) (94) (66) (19) (112) (97) (115) (10) (11) (7) (106)	249.8 214.8 141.4 251.1 237.0 175.8 220.2 236.5 170.2 193.7 265.6 196.0 141.8	(49) (45) (122) (98) (56) (8) (73) (80) (112) (21) (36) (26) (121)	117.5 249.6 263.6 182.7 163.1 158.8 121.7 201.6 162.8 117.7 235.2 97.5 215.5	(114) (123) (10) (84) (63) (59) (111) (100) (64) (15) (21) (6)	25.9 33.9 25.1 32.8 28.1 24.0 28.5 28.9 20.9 22.4 43.0 19.9 28.4	(86) (109) (90) (102) (71) (41) (68) (83) (110) (28) (7) (12) (69)
Illinois Illinois Indiana Indiana Iowa Iowa Iowa Maryland Michigan Michigan Michigan St Michigan St Minnesota Minnesota		8* 7 6* 6 4 9 8 6* 7 5* 7	367 464 405 434 400 335 342 438 333 311 501 294 357 363	(98) (115) (64) (94) (66) (19) (112) (97) (115) (10) (11) (7) (106) (38)	249.8 214.8 141.4 251.1 237.0 175.8 220.2 236.5 170.2 193.7 265.6 196.0 141.8 201.5	(49) (45) (122) (98) (56) (8) (73) (80) (112) (21) (36) (26) (121) (33)	117.5 249.6 263.6 182.7 163.1 158.8 121.7 201.6 162.8 117.7 235.2 97.5 215.5 161.2	(114) (123) (10) (84) (63) (59) (111) (100) (64) (15) (21) (6) (30) (62)	25.9 33.9 25.1 32.8 28.1 24.0 28.5 28.9 20.9 22.4 43.0 19.9 28.4 23.4	(86) (109) (90) (102) (71) (41) (68) (83) (110) (28) (7) (12) (69) (34)
Illinois Illinois Indiana Indiana Iowa Iowa Iowa Maryland Michigan Michigan Michigan St Michigan St Minnesota Minnesota Nebraska		8* 7 6* 6 4 9 8 6* 7 5* 7 6*	367 464 405 434 400 335 342 438 333 311 501 294 357 363 452	(98) (115) (64) (94) (66) (19) (112) (97) (115) (10) (11) (7) (106) (38) (33)	249.8 214.8 141.4 251.1 237.0 175.8 220.2 236.5 170.2 193.7 265.6 196.0 141.8 201.5 212.1	(49) (45) (122) (98) (56) (8) (73) (80) (112) (21) (36) (26) (121) (33) (82)	117.5 249.6 263.6 182.7 163.1 158.8 121.7 201.6 162.8 117.7 235.2 97.5 215.5 161.2 240.2	(114) (123) (10) (84) (63) (59) (111) (100) (64) (15) (21) (6) (30) (62) (19)	25.9 33.9 25.1 32.8 28.1 24.0 28.5 28.9 20.9 22.4 43.0 19.9 28.4 23.4 37.8	(86) (109) (90) (102) (71) (41) (68) (83) (110) (28) (7) (12) (69) (34) (13)
Illinois Illinois Indiana Indiana Iowa Iowa Iowa Maryland Michigan Michigan Michigan St Michigan St Michigan St Minnesota Minnesota Nebraska Nebraska	000000000000000	8*7 6*6 57 64 9 8 6*7 5*7 6*6	367 464 405 434 400 335 342 438 333 311 501 294 357 363 452 373	(98) (115) (64) (94) (66) (19) (112) (97) (115) (10) (11) (7) (106) (38) (33) (48)	249.8 214.8 141.4 251.1 237.0 175.8 220.2 236.5 170.2 193.7 265.6 196.0 141.8 201.5 212.1 196.3	(49) (45) (122) (98) (56) (8) (73) (80) (112) (21) (36) (26) (121) (33) (82) (27)	117.5 249.6 263.6 182.7 163.1 158.8 121.7 201.6 162.8 117.7 235.2 97.5 215.5 161.2 240.2 176.5	(114) (123) (10) (84) (63) (59) (111) (100) (64) (15) (21) (6) (30) (62) (19) (80)	25.9 33.9 25.1 32.8 28.1 24.0 28.5 28.9 20.9 22.4 43.0 19.9 28.4 23.4 37.8 24.8	(86) (109) (90) (102) (71) (41) (68) (83) (110) (28) (7) (12) (69) (34) (13) (49)
Illinois Illinois Indiana Indiana Iowa Iowa Iowa Maryland Michigan Michigan Michigan St Michigan St Minnesota Nebraska Nebraska Northwestern		8*7 6*6 57 64 9 8 6*7 5*7 6*6 6	367 464 405 434 400 335 342 438 333 311 501 294 357 363 452 373 353	(98) (115) (64) (94) (66) (19) (112) (97) (115) (10) (11) (7) (106) (38) (33) (48) (107)	249.8 214.8 141.4 251.1 237.0 175.8 220.2 236.5 170.2 193.7 265.6 196.0 141.8 201.5 212.1 196.3 216.5	(49) (45) (122) (98) (56) (8) (73) (80) (112) (21) (36) (26) (121) (33) (82) (27) (79)	117.5 249.6 263.6 182.7 163.1 158.8 121.7 201.6 162.8 117.7 235.2 97.5 215.5 161.2 240.2 176.5	(114) (123) (10) (84) (63) (59) (111) (100) (64) (15) (21) (6) (30) (62) (19) (80) (103)	25.9 33.9 25.1 32.8 28.1 24.0 28.5 28.9 20.9 22.4 43.0 19.9 28.4 23.4 37.8 24.8 23.0	(86) (109) (90) (102) (71) (41) (68) (83) (110) (28) (7) (12) (69) (34) (13) (49) (100)
Illinois Illinois Indiana Indiana Iowa Iowa Iowa Maryland Michigan Michigan Michigan St Michigan St Minnesota Nebraska Nebraska Northwestern Northwestern		8*7 6*6 57 64 98 6*7 5*7 6*6 6	367 464 405 434 400 335 342 438 333 311 501 294 357 363 452 373 353 384	(98) (115) (64) (94) (66) (19) (112) (97) (115) (10) (11) (7) (106) (38) (33) (48) (107) (57)	249.8 214.8 141.4 251.1 237.0 175.8 220.2 236.5 170.2 193.7 265.6 196.0 141.8 201.5 212.1 196.3 216.5 214.3	(49) (45) (122) (98) (56) (8) (73) (80) (112) (21) (36) (26) (121) (33) (82) (27) (79) (44)	117.5 249.6 263.6 182.7 163.1 158.8 121.7 201.6 162.8 117.7 235.2 97.5 215.5 161.2 240.2 176.5 136.6 169.9	(114) (123) (10) (84) (63) (59) (111) (100) (64) (15) (21) (6) (30) (62) (19) (80) (103) (73)	25.9 33.9 25.1 32.8 28.1 24.0 28.5 28.9 20.9 22.4 43.0 19.9 28.4 23.4 37.8 24.8 23.0 25.2	(86) (109) (90) (102) (71) (41) (68) (83) (110) (28) (7) (12) (69) (34) (13) (49) (100) (54)
Illinois Illinois Indiana Indiana Iowa Iowa Iowa Maryland Michigan Michigan Michigan St Michigan St Minnesota Nebraska Nebraska Northwestern Northwestern Ohio St		8* 7 6* 6 4 9 8 6* 7 6* 6 6 6 7 9*	367 464 405 434 400 335 342 438 333 311 501 294 357 363 452 373 353 384 512	(98) (115) (64) (94) (66) (19) (112) (97) (115) (10) (11) (7) (106) (38) (33) (48) (107) (57)	249.8 214.8 141.4 251.1 237.0 175.8 220.2 236.5 170.2 193.7 265.6 196.0 141.8 201.5 212.1 196.3 216.5 214.3	(49) (45) (122) (98) (56) (8) (73) (80) (112) (21) (36) (26) (121) (33) (82) (27) (79) (44) (52)	117.5 249.6 263.6 182.7 163.1 158.8 121.7 201.6 162.8 117.7 235.2 97.5 215.5 161.2 240.2 176.5 136.6 169.9 264.5	(114) (123) (10) (84) (63) (59) (111) (100) (64) (15) (21) (6) (30) (62) (19) (80) (103) (73) (9)	25.9 33.9 25.1 32.8 28.1 24.0 28.5 28.9 20.9 22.4 43.0 19.9 28.4 23.4 37.8 24.8 23.0 25.2	(86) (109) (90) (102) (71) (41) (68) (83) (110) (28) (7) (12) (69) (34) (13) (49) (100) (54) (5)
Illinois Illinois Indiana Indiana Iowa Iowa Iowa Maryland Michigan Michigan Michigan St Michigan St Minnesota Minnesota Nebraska Northwestern Northwestern Ohio St Ohio St		8* 7 6* 6 4 9 8 6* 7 6* 6 6 6 7 9* 6 6	367 464 405 434 400 335 342 438 333 311 501 294 357 363 452 373 353 384 512 328	(98) (115) (64) (94) (66) (19) (112) (97) (115) (10) (11) (7) (106) (38) (33) (48) (107) (57) (9) (15)	249.8 214.8 141.4 251.1 237.0 175.8 220.2 236.5 170.2 193.7 265.6 196.0 141.8 201.5 212.1 196.3 216.5 214.3 247.1 188.2	(49) (45) (122) (98) (56) (8) (73) (80) (112) (21) (36) (26) (121) (33) (82) (27) (79) (44) (52) (17)	117.5 249.6 263.6 182.7 163.1 158.8 121.7 201.6 162.8 117.7 235.2 97.5 215.5 161.2 240.2 176.5 136.6 169.9 264.5 139.8	(114) (123) (10) (84) (63) (59) (111) (100) (64) (15) (21) (6) (30) (62) (19) (80) (103) (73) (9) (33)	25.9 33.9 25.1 32.8 28.1 24.0 28.5 28.9 20.9 22.4 43.0 19.9 28.4 23.4 37.8 24.8 23.0 25.2 44.8 21.2	(86) (109) (90) (102) (71) (41) (68) (83) (110) (28) (7) (12) (69) (34) (13) (49) (100) (54) (5) (24)
Illinois Illinois Indiana Indiana Iowa Iowa Iowa Maryland Michigan Michigan Michigan St Michigan St Minnesota Minnesota Nebraska Nebraska Northwestern Northwestern Ohio St Ohio St Penn St		8*7 6*6 6 5 7 6 4 9 8 6*7 5*7 6*6 6 6 7 9*6	367 464 405 434 400 335 342 438 333 311 501 294 357 363 452 373 353 384 512 328 335	(98) (115) (64) (94) (66) (19) (112) (97) (115) (10) (106) (38) (33) (48) (107) (57) (9) (114)	249.8 214.8 141.4 251.1 237.0 175.8 220.2 236.5 170.2 193.7 265.6 196.0 141.8 201.5 212.1 196.3 216.5 214.3 247.1 188.2 233.4	(49) (45) (122) (98) (56) (8) (73) (80) (112) (21) (36) (26) (121) (33) (82) (27) (79) (44) (52) (17) (62)	117.5 249.6 263.6 182.7 163.1 158.8 121.7 201.6 162.8 117.7 235.2 97.5 215.5 161.2 240.2 176.5 136.6 169.9 264.5 139.8	(114) (123) (10) (84) (63) (59) (111) (100) (64) (15) (21) (6) (30) (62) (19) (80) (103) (73) (9) (33) (120)	25.9 33.9 25.1 32.8 28.1 24.0 28.5 28.9 20.9 22.4 43.0 19.9 28.4 23.4 37.8 24.8 24.8 23.0 25.2 44.8 21.2	(86) (109) (90) (102) (71) (41) (68) (83) (110) (28) (7) (12) (69) (34) (13) (49) (100) (54) (5) (24) (113)
Illinois Illinois Indiana Indiana Iowa Iowa Iowa Maryland Michigan Michigan Michigan St Michigan St Minnesota Nebraska Nebraska Northwestern Northwestern Ohio St Ohio St Penn St		8* 7 6 6 6 5 7 6 4 9 8 6 7 7 6 6 6 6 7 9 6 6 9 6 6 6 7	367 464 405 434 400 335 342 438 333 311 501 294 357 363 452 373 353 384 512 328 335 270	(98) (115) (64) (94) (66) (19) (112) (97) (115) (100) (38) (33) (48) (107) (57) (9) (15) (114) (2)	249.8 214.8 141.4 251.1 237.0 175.8 220.2 236.5 170.2 193.7 265.6 196.0 141.8 201.5 212.1 196.3 216.5 214.3 247.1 188.2 233.4 185.0	(49) (45) (122) (98) (56) (8) (73) (80) (112) (21) (36) (26) (121) (33) (82) (27) (79) (44) (52) (17) (62) (10)	117.5 249.6 263.6 182.7 163.1 158.8 121.7 201.6 162.8 117.7 235.2 97.5 215.5 161.2 240.2 176.5 136.6 169.9 264.5 139.8	(114) (123) (10) (84) (63) (59) (111) (100) (64) (15) (21) (6) (30) (62) (19) (80) (103) (73) (9) (33) (120) (1)	25.9 33.9 25.1 32.8 28.1 24.0 28.5 28.9 20.9 22.4 43.0 19.9 28.4 23.4 37.8 24.8 24.8 21.2 20.6 17.7	(86) (109) (90) (102) (71) (41) (68) (83) (110) (28) (7) (12) (69) (34) (13) (49) (100) (54) (5) (24) (113) (8)
Illinois Illinois Indiana Indiana Iowa Iowa Iowa Maryland Michigan Michigan Michigan St Michigan St Minnesota Nebraska Nebraska Northwestern Northwestern Ohio St Penn St Penn St Purdue		8* 7 6 6 6 9 6 8 8 6 8 6 8 6 6 8 6 6 8 6 6 6 6	367 464 405 434 400 335 342 438 333 311 501 294 357 363 452 373 353 384 512 328 335 270 345	(98) (115) (64) (94) (66) (19) (112) (97) (115) (10) (11) (7) (106) (38) (33) (48) (107) (57) (9) (114) (2) (111)	249.8 214.8 141.4 251.1 237.0 175.8 220.2 236.5 170.2 193.7 265.6 196.0 141.8 201.5 212.1 196.3 216.5 214.3 247.1 188.2 233.4 185.0 187.4	(49) (45) (122) (98) (56) (8) (73) (80) (112) (21) (36) (26) (121) (33) (82) (27) (79) (44) (52) (17) (62) (10) (103)	117.5 249.6 263.6 182.7 163.1 158.8 121.7 201.6 162.8 117.7 235.2 97.5 215.5 161.2 240.2 176.5 136.6 169.9 264.5 139.8 101.9 84.6 157.2	(114) (123) (10) (84) (63) (59) (111) (100) (64) (15) (21) (6) (30) (62) (19) (80) (103) (73) (9) (33) (120) (1)	25.9 33.9 25.1 32.8 28.1 24.0 28.5 28.9 20.9 22.4 43.0 19.9 28.4 23.4 27.8 24.8 21.2 20.6 17.7 23.8	(86) (109) (90) (102) (71) (41) (68) (83) (110) (28) (7) (12) (69) (34) (13) (49) (100) (54) (5) (24) (113) (8) (96)
Illinois Illinois Indiana Indiana Iowa Iowa Iowa Maryland Michigan Michigan Michigan St Minnesota Minnesota Nebraska Nebraska Northwestern Northwestern Ohio St Penn St Penn St Purdue Purdue		8*7 6*6 57 64 98 6*7 5*7 6*6 67 9*6 8*7	367 464 405 434 400 335 342 438 333 311 501 294 357 363 452 373 353 384 512 328 335 270 345 416	(98) (115) (64) (94) (66) (19) (112) (97) (115) (10) (11) (7) (106) (38) (33) (48) (107) (57) (9) (114) (2) (111) (85)	249.8 214.8 141.4 251.1 237.0 175.8 220.2 236.5 170.2 193.7 265.6 196.0 141.8 201.5 212.1 196.3 216.5 214.3 247.1 188.2 233.4 185.0 187.4 221.9	(49) (45) (122) (98) (56) (8) (73) (80) (112) (21) (36) (26) (121) (33) (82) (27) (79) (44) (52) (17) (62) (10) (103) (58)	117.5 249.6 263.6 182.7 163.1 158.8 121.7 201.6 162.8 117.7 235.2 97.5 215.5 161.2 240.2 176.5 136.6 169.9 264.5 139.8 101.9 84.6 157.2 194.1	(114) (123) (10) (84) (63) (59) (111) (100) (64) (15) (21) (6) (30) (62) (19) (80) (103) (73) (9) (33) (120) (1) (73) (96)	25.9 33.9 25.1 32.8 28.1 24.0 28.5 28.9 20.9 22.4 43.0 19.9 28.4 23.4 37.8 24.8 23.0 25.2 44.8 21.2 20.6 17.7 23.8 31.7	(86) (109) (90) (102) (71) (41) (68) (83) (110) (28) (7) (12) (69) (34) (13) (49) (100) (54) (5) (24) (113) (8) (96) (98)
Illinois Illinois Indiana Indiana Iowa Iowa Iowa Maryland Michigan Michigan Michigan St Minnesota Minnesota Nebraska Nebraska Northwestern Northwestern Ohio St Penn St Penn St Purdue Purdue Rutgers		8* 7 6 6 6 6 7 9 8 6 6 7 9 8 6 8 7 5 5 5 7 5 6 6 8 7 5 6 6 8 7 5 6 6 8 7 5 6 6 8 7 5 6 6 8 7 5 6 6 8 7 5 6 6 8 7 5 6 6 8 7 5 6 6 6 7 7 5 6 6 8 7 5 6 6 8 7 5 6 6 8 7 5 6 6 8 7 5 6 6 6 7 7 5 6 6 6 7 7 5 6 6 6 7 7 5 6 6 6 7 7 5 6 6 6 7 7 5 6 6 7 7 5 6 6 7 7 5 6 6 7 7 5 6 6 7 7 7 5 6 6 7 7 7 7	367 464 405 434 400 335 342 438 333 311 501 294 357 363 452 373 353 384 512 328 335 270 345 416 390	(98) (115) (64) (94) (66) (19) (112) (97) (115) (10) (11) (7) (106) (38) (33) (48) (107) (57) (9) (114) (2) (111) (85) (76)	249.8 214.8 141.4 251.1 237.0 175.8 220.2 236.5 170.2 193.7 265.6 196.0 141.8 201.5 212.1 196.3 216.5 214.3 247.1 188.2 233.4 185.0 187.4 221.9 227.4	(49) (45) (122) (98) (56) (8) (73) (80) (112) (21) (36) (26) (121) (33) (82) (27) (79) (44) (52) (17) (62) (10) (103) (58) (69)	117.5 249.6 263.6 182.7 163.1 158.8 121.7 201.6 162.8 117.7 235.2 97.5 215.5 161.2 240.2 176.5 136.6 169.9 264.5 139.8 101.9 84.6 157.2 194.1	(114) (123) (10) (84) (63) (59) (111) (100) (64) (15) (21) (6) (30) (62) (19) (80) (103) (73) (9) (33) (120) (1) (73) (96) (65)	25.9 33.9 25.1 32.8 28.1 24.0 28.5 28.9 20.9 22.4 43.0 19.9 28.4 23.4 37.8 24.8 23.0 25.2 44.8 21.2 20.6 17.7 23.8 31.7 26.7	(86) (109) (90) (102) (71) (41) (68) (83) (110) (28) (7) (12) (69) (34) (13) (49) (100) (54) (5) (24) (113) (8) (96) (98) (83)
Illinois Illinois Indiana Indiana Iowa Iowa Iowa Maryland Michigan Michigan Michigan St Michigan St Minnesota Minnesota Nebraska Nebraska Northwestern Northwestern Ohio St Penn St Penn St Purdue Purdue Rutgers Rutgers		8*7 66 66 57 64 98 6*7 5*7 66 66 7 9*6 8*7 55 55	367 464 405 434 400 335 342 438 333 311 501 294 357 363 452 373 353 384 512 328 335 270 345 416 390 440	(98) (115) (64) (94) (66) (19) (112) (97) (115) (10) (11) (7) (106) (38) (33) (48) (107) (57) (9) (15) (114) (2) (111) (85) (76) (98)	249.8 214.8 141.4 251.1 237.0 175.8 220.2 236.5 170.2 193.7 265.6 196.0 141.8 201.5 212.1 196.3 216.5 214.3 247.1 188.2 233.4 185.0 187.4 221.9 227.4 227.8	(49) (45) (122) (98) (56) (8) (73) (80) (112) (21) (36) (26) (121) (33) (82) (27) (79) (44) (52) (17) (62) (10) (103) (58) (69) (69)	117.5 249.6 263.6 182.7 163.1 158.8 121.7 201.6 162.8 117.7 235.2 97.5 215.5 161.2 240.2 176.5 136.6 169.9 264.5 139.8 101.9 84.6 157.2 194.1 162.6 211.8	(114) (123) (10) (84) (63) (59) (111) (100) (64) (15) (21) (6) (30) (62) (19) (80) (103) (73) (9) (33) (120) (1) (73) (96) (65) (107)	25.9 33.9 25.1 32.8 28.1 24.0 28.5 28.9 20.9 22.4 43.0 19.9 28.4 23.4 37.8 24.8 23.0 25.2 44.8 21.2 20.6 17.7 23.8 31.7 26.7 30.9	(86) (109) (90) (102) (71) (41) (68) (83) (110) (28) (7) (12) (69) (34) (13) (49) (100) (54) (5) (24) (113) (8) (96) (98) (83) (92)
Illinois Illinois Indiana Indiana Iowa Iowa Iowa Maryland Michigan Michigan Michigan St Michigan St Minnesota Minnesota Nebraska Nebraska Northwestern Northwestern Ohio St Penn St Penn St Purdue Purdue Rutgers		8* 7 6 6 6 6 7 9 8 6 6 7 9 8 6 8 7 5 5 5 7 5 6 6 8 7 5 6 6 8 7 5 6 6 8 7 5 6 6 8 7 5 6 6 8 7 5 6 6 8 7 5 6 6 8 7 5 6 6 8 7 5 6 6 6 7 7 5 6 6 8 7 5 6 6 8 7 5 6 6 8 7 5 6 6 8 7 5 6 6 6 7 7 5 6 6 6 7 7 5 6 6 6 7 7 5 6 6 6 7 7 5 6 6 6 7 7 5 6 6 7 7 5 6 6 7 7 5 6 6 7 7 5 6 6 7 7 7 5 6 6 7 7 7 7	367 464 405 434 400 335 342 438 333 311 501 294 357 363 452 373 353 384 512 328 335 270 345 416 390	(98) (115) (64) (94) (66) (19) (112) (97) (115) (10) (11) (7) (106) (38) (33) (48) (107) (57) (9) (114) (2) (111) (85) (76)	249.8 214.8 141.4 251.1 237.0 175.8 220.2 236.5 170.2 193.7 265.6 196.0 141.8 201.5 212.1 196.3 216.5 214.3 247.1 188.2 233.4 185.0 187.4 221.9 227.4	(49) (45) (122) (98) (56) (8) (73) (80) (112) (21) (36) (26) (121) (33) (82) (27) (79) (44) (52) (17) (62) (10) (103) (58) (69)	117.5 249.6 263.6 182.7 163.1 158.8 121.7 201.6 162.8 117.7 235.2 97.5 215.5 161.2 240.2 176.5 136.6 169.9 264.5 139.8 101.9 84.6 157.2 194.1	(114) (123) (10) (84) (63) (59) (111) (100) (64) (15) (21) (6) (30) (62) (19) (80) (103) (73) (9) (33) (120) (1) (73) (96) (65)	25.9 33.9 25.1 32.8 28.1 24.0 28.5 28.9 20.9 22.4 43.0 19.9 28.4 23.4 37.8 24.8 23.0 25.2 44.8 21.2 20.6 17.7 23.8 31.7 26.7	(86) (109) (90) (102) (71) (41) (68) (83) (110) (28) (7) (12) (69) (34) (13) (49) (100) (54) (5) (24) (113) (8) (96) (98) (83)

SEC - Returning Starters, Last Years Rankings & Stats





Big-10 - Returning Starters, Last Years Rankings & Stats





		RET STR'S QB*	Yaro YPG F		Passir YPG Ran		Rushi YPG Ran	ng ^k	Scoi YPG R		
Boston College		3	384	(83)	129.3	(124)	254.4	(15)	25.8	(87)	
Boston College	D	6	313	(12)	218.0	(49)	94.8	(4)	20.5	(18)	
Clemson	0	7*	408	(61)	261.8	(39)	146.5	(91)	30.8	(54)	
Clemson	D	3	260	(1)	161.9	(3)	97.7	(7)	17.6	(7)	
Duke	0	6	398	(69)	216.5	(78)	181.8	(49)	32.4	(43)	
Duke	D	7	400	(69)	204.0	(36)	196.3	(97)	20.6	(20)	
Florida St	0	4	441	(38)	303.3	(14)	138.1	(98)	33.7	(37)	
Florida St	D	7	378	(52)	218.2	(51)	160.1	(60)	23.0	(30)	
Georgia Tech	0	5*	477	(20)	134.4	(123)	342.1	(2)	37.9	(12)	
Georgia Tech	D	8	396	(65)	227.6	(67)	168.8	(71)	25.1	(52)	
Louisville	0	5*	395	(72)	252.0	(47)	142.7	(95)	31.2	(53)	
Louisville		4 5*	293	(6)	199.6	(31)	93.7	(3)	20.5	(18)	
Miami (FL)	0	5* 6	430	(47)	249.9	(48)	180.4	(50)	29.2	(62)	
Miami (FL) North Carolina		10*	328 430	(14) (48)	183.7	(9) (28)	143.9 151.8	(39)	24.3 32.8	(45) (41)	
			496		278.0 263.5	(108)	232.2	(117)	38.9		
North Carolina NC St		7 7*	490	(118) (60)	204.0	(84)	204.5	(39)	30.2	(119) (57)	
NC St	D	8	373	(51)	204.0 197.5	(28)	175.6	(39)	27.0	(68)	
Pittsburgh		o 8*	435	(43)	185.9	(104)	249.5	(16)	31.8	(46)	
Pittsburgh	D	7	349	(29)	192.7	(20)	156.0	(51)	25.6	(56)	
Syracuse	0	8*	330	(116)	184.1	(105)	145.8	(93)	17.1	(121)	
Syracuse	D	3	349	(28)	209.9	(41)	139.3	(32)	24.3	(45)	
Virginia	0	5*	374	(90)	236.4	(58)	137.8	(99)	25.8	(88)	
Virginia	Ď	5	353	(31)	232.5	(75)	120.7	(20)	24.1	(42)	
Virginia Tech	0	8*	365	(99)	217.4	(77)	147.9	(89)	24.1	(94)	
Virginia Tech	Ď	8	332	(17)	186.8	(14)	144.8	(41)	20.4	(17)	
Wake Forest	Ō	9*	216	(128)	176.3	(109)	39.9	(127)	14.8	(127)	
	Ď	7	369	(42)	186.6	(13)	182.7	(84)	26.4	(64)	
_											
Team	DEF	RET STR'S QB*		Rank	Passir YPG Rani	Č	Rushi YPG Ran	k	Scor YPG R	ank	
Arizona	DEF O	STR'S QB* 7*	YPG F 464	Rank (25)	YPG Ranl 281.8	(21)	YPG Ran 181.9	(47)	YPG R 34.5	ank (29)	
Arizona Arizona		STR'S QB* 7* 5	YPG F 464 449	(25) (104)	281.8 279.1	(21) (121)	181.9 170.4	(47) (74)	YPG R 34.5 27.5	(29) (74)	
Arizona Arizona Arizona St	DEF O D O	STR'S QB* 7* 5	464 449 442	(25) (104) (36)	281.8 279.1 273.5	(21) (121) (33)	181.9 170.4 168.8	(47) (74) (58)	34.5 27.5 36.4	(29) (74) (19)	
Arizona <u>Arizona</u> Arizona St Arizona St		STR'S QB* 7* 5 7	464 449 442 419	(25) (104) (36) (87)	281.8 279.1 273.5 261.8	(21) (121) (33) (106)	181.9 170.4 168.8 156.8	(47) (74) (58) (52)	34.5 27.5 36.4 27.7	(29) (74) (19) (75)	
Arizona Arizona Arizona St Arizona St California		STR'S QB* 7* 5 7 9 8*	464 449 442 419 495	(25) (104) (36) (87) (13)	281.8 279.1 273.5 261.8 346.0	(21) (121) (33) (106) (6)	181.9 170.4 168.8 156.8 149.2	(47) (74) (58) (52) (87)	34.5 27.5 36.4 27.7 38.3	(29) (74) (19) (75) (11)	
Arizona Arizona Arizona St Arizona St California California		STR'S QB* 7* 5 7 9 8* 9	464 449 442 419 495 512	(25) (104) (36) (87) (13) (124)	281.8 279.1 273.5 261.8 346.0 367.2	(21) (121) (33) (106) (6) (128)	181.9 170.4 168.8 156.8 149.2 144.7	(47) (74) (58) (52) (87) (40)	34.5 27.5 36.4 27.7 38.3 39.8	(29) (74) (19) (75) (11) (124)	
Arizona Arizona Arizona St Arizona St California California Colorado		STR'S QB* 7* 5 7 9 8* 9 7*	464 449 442 419 495 512 439	(25) (104) (36) (87) (13) (124) (40)	281.8 279.1 273.5 261.8 346.0 367.2 284.6	(21) (121) (33) (106) (6) (128) (20)	181.9 170.4 168.8 156.8 149.2 144.7	(47) (74) (58) (52) (87) (40) (77)	34.5 27.5 36.4 27.7 38.3 39.8 28.5	(29) (74) (19) (75) (11) (124) (67)	
Arizona Arizona Arizona St Arizona St California California Colorado Colorado		STR'S QB* 7* 5 7 9 8* 9 7*	464 449 442 419 495 512 439 461	(25) (104) (36) (87) (13) (124) (40) (113)	281.8 279.1 273.5 261.8 346.0 367.2 284.6 256.2	(21) (121) (33) (106) (6) (128) (20) (102)	181.9 170.4 168.8 156.8 149.2 144.7 154.6 204.8	(47) (74) (58) (52) (87) (40) (77) (103)	34.5 27.5 36.4 27.7 38.3 39.8 28.5 39.0	(29) (74) (19) (75) (11) (124) (67) (120)	
Arizona Arizona St Arizona St Arizona St California California Colorado Colorado Oregon		STR'S QB* 7* 5 9 8* 9 7* 9 7	464 449 442 419 495 512 439 461 547	(25) (104) (36) (87) (13) (124) (40) (113) (3)	281.8 279.1 273.5 261.8 346.0 367.2 284.6 256.2 312.5	(21) (121) (33) (106) (6) (128) (20) (102) (10)	181.9 170.4 168.8 156.8 149.2 144.7 154.6 204.8 234.5	(47) (74) (58) (52) (87) (40) (77) (103)	34.5 27.5 36.4 27.7 38.3 39.8 28.5 39.0 45.4	(29) (74) (19) (75) (11) (124) (67) (120) (4)	
Arizona Arizona St Arizona St Arizona St California California Colorado Colorado Oregon Oregon		STR'S QB* 7* 5 9 8* 9 7* 9 7	464 449 442 419 495 512 439 461 547 414	(25) (104) (36) (87) (13) (124) (40) (113) (3) (83)	281.8 279.1 273.5 261.8 346.0 367.2 284.6 256.2 312.5 259.5	(21) (121) (33) (106) (6) (128) (20) (102) (10) (103)	181.9 170.4 168.8 156.8 149.2 144.7 154.6 204.8 234.5 154.2	(47) (74) (58) (52) (87) (40) (77) (103) (22) (50)	34.5 27.5 36.4 27.7 38.3 39.8 28.5 39.0 45.4 22.5	(29) (74) (19) (75) (11) (124) (67) (120) (4) (29)	
Arizona Arizona St Arizona St California California Colorado Colorado Oregon Oregon Oregon St		STR'S QB* 7* 5 7 9 8* 9 7* 9 7 8	464 449 442 419 495 512 439 461 547 414 394	(25) (104) (36) (87) (13) (124) (40) (113) (3) (83) (75)	281.8 279.1 273.5 261.8 346.0 367.2 284.6 256.2 312.5 259.5	(21) (121) (33) (106) (6) (128) (20) (102) (10) (103) (32)	181.9 170.4 168.8 156.8 149.2 144.7 154.6 204.8 234.5 154.2	(47) (74) (58) (52) (87) (40) (77) (103) (22) (50) (113)	34.5 27.5 36.4 27.7 38.3 39.8 28.5 39.0 45.4 22.5 25.7	(29) (74) (19) (75) (11) (124) (67) (120) (4) (29) (89)	
Arizona Arizona St Arizona St Arizona St California California Colorado Colorado Oregon Oregon Oregon St Oregon St		STR'S QB* 7* 5 7 9 8* 9 7* 5 8 2	464 449 442 419 495 512 439 461 547 414 394 406	(25) (104) (36) (87) (13) (124) (40) (113) (3) (83) (75) (78)	281.8 279.1 273.5 261.8 346.0 367.2 284.6 256.2 312.5 259.5 275.4 248.1	(21) (121) (33) (106) (6) (128) (20) (102) (10) (103) (32) (95)	181.9 170.4 168.8 156.8 149.2 144.7 154.6 204.8 234.5 154.2 118.1 158.2	(47) (74) (58) (52) (87) (40) (77) (103) (22) (50) (113) (57)	34.5 27.5 36.4 27.7 38.3 39.8 28.5 39.0 45.4 22.5 25.7 31.6	(29) (74) (19) (75) (11) (124) (67) (120) (4) (29) (89) (97)	
Arizona Arizona St Arizona St California California Colorado Colorado Oregon Oregon Oregon St Oregon St Oregon St		8* 9 7 5 8 2 9 *	464 449 442 419 495 512 439 461 547 414 394 406 389	(25) (104) (36) (87) (13) (124) (40) (113) (3) (83) (75) (78)	281.8 279.1 273.5 261.8 346.0 367.2 284.6 256.2 312.5 259.5 275.4 248.1 229.8	(21) (121) (33) (106) (6) (128) (20) (102) (10) (103) (32) (95) (66)	181.9 170.4 168.8 156.8 149.2 144.7 154.6 204.8 234.5 154.2 118.1 158.2 158.8	(47) (74) (58) (52) (87) (40) (77) (103) (22) (50) (113) (57) (72)	34.5 27.5 36.4 27.7 38.3 39.8 28.5 39.0 45.4 22.5 25.7 31.6 27.2	(29) (74) (19) (75) (11) (124) (67) (120) (4) (29) (89) (97) (80)	
Arizona Arizona Arizona St Arizona St California California Colorado Colorado Oregon Oregon Oregon St Oregon St Stanford Stanford		STR'S QB* 7* 5 9 7 5 8 2 9 4 4	464 449 442 419 495 512 439 461 547 414 394 406 389 287	(25) (104) (36) (87) (13) (124) (40) (113) (3) (83) (75) (78) (78)	281.8 279.1 273.5 261.8 346.0 367.2 284.6 256.2 312.5 259.5 275.4 248.1 229.8 175.7	(21) (121) (33) (106) (6) (128) (20) (102) (10) (103) (32) (95) (66) (7)	181.9 170.4 168.8 156.8 149.2 144.7 154.6 204.8 234.5 154.2 118.1 158.2 158.8 111.8	(47) (74) (58) (52) (87) (40) (77) (103) (22) (50) (113) (57) (72) (11)	34.5 27.5 36.4 27.7 38.3 39.8 28.5 39.0 45.4 22.5 25.7 31.6 27.2 16.0	(29) (74) (19) (75) (11) (124) (67) (120) (4) (29) (89) (97) (80)	
Arizona Arizona Arizona St Arizona St California California Colorado Colorado Oregon Oregon Oregon St Oregon St Stanford UCLA		STR'S 0B* 7* 5 8* 9 7 5 8 2 9* 4 10	464 449 442 419 495 512 439 461 547 414 394 406 389 287 468	(25) (104) (36) (87) (13) (124) (40) (113) (3) (83) (75) (78) (5) (23)	281.8 279.1 273.5 261.8 346.0 367.2 284.6 256.2 312.5 259.5 275.4 248.1 229.8 175.7 258.3	(21) (121) (33) (106) (6) (128) (20) (102) (10) (103) (32) (95) (66) (7) (43)	181.9 170.4 168.8 156.8 149.2 144.7 154.6 204.8 234.5 154.2 118.1 158.2 158.8 111.8 209.5	(47) (74) (58) (52) (87) (40) (77) (103) (22) (50) (113) (57) (72) (11) (34)	34.5 27.5 36.4 27.7 38.3 39.8 28.5 39.0 45.4 22.5 25.7 31.6 27.2 16.0 33.5	(29) (74) (19) (75) (11) (124) (67) (120) (4) (29) (89) (97) (80) (2) (36)	
Arizona Arizona Arizona St Arizona St California California Colorado Colorado Oregon Oregon Oregon St Oregon St Stanford UCLA		STR'S QB* 7* 5 9 7 5 8 2 9 4 4	464 449 442 419 495 512 439 461 547 414 394 406 389 287	(25) (104) (36) (87) (13) (124) (40) (113) (3) (83) (75) (78) (5) (23) (70)	281.8 279.1 273.5 261.8 346.0 367.2 284.6 256.2 312.5 259.5 275.4 248.1 229.8 175.7 258.3 243.3	(21) (121) (33) (106) (6) (128) (20) (102) (10) (103) (32) (95) (66) (7) (43) (89)	181.9 170.4 168.8 156.8 149.2 144.7 154.6 204.8 234.5 154.2 118.1 158.2 158.8 111.8 209.5 157.7	(47) (74) (58) (52) (87) (40) (77) (103) (22) (50) (113) (57) (72) (11) (34) (54)	34.5 27.5 36.4 27.7 38.3 39.8 28.5 39.0 45.4 22.5 25.7 31.6 27.2 16.0	(29) (74) (19) (75) (11) (124) (67) (120) (4) (29) (89) (97) (80) (2) (36) (73)	
Arizona Arizona Arizona St Arizona St California California Colorado Colorado Oregon Oregon Oregon St Oregon St Stanford UCLA UCLA USC		STR'S 0B* 7* 5 7 9 8* 9 7 5 8 2 9* 4 10 8	464 449 442 419 495 512 439 461 547 414 394 406 389 287 468 401 458	(25) (104) (36) (87) (13) (124) (40) (113) (3) (83) (75) (78) (78) (5) (23) (70) (31)	281.8 279.1 273.5 261.8 346.0 367.2 284.6 256.2 312.5 259.5 275.4 248.1 229.8 175.7 258.3 243.3 296.6	(21) (121) (33) (106) (6) (128) (20) (102) (10) (103) (32) (95) (66) (7) (43) (89) (15)	181.9 170.4 168.8 156.8 149.2 144.7 154.6 204.8 234.5 154.2 118.1 158.2 158.8 111.8 209.5 157.7 160.9	(47) (74) (58) (52) (87) (40) (77) (103) (22) (50) (113) (57) (72) (11) (34) (54) (68)	34.5 27.5 36.4 27.7 38.3 39.8 28.5 39.0 45.4 22.5 25.7 31.6 27.2 16.0 33.5 27.5 35.8	(29) (74) (19) (75) (11) (124) (67) (120) (4) (29) (89) (97) (80) (2) (36) (73) (23)	
Arizona Arizona Arizona St Arizona St California California Colorado Colorado Oregon Oregon Oregon St Oregon St Stanford UCLA USC USC		8* 9 7* 5 8 2 9* 4 10 8 7*	464 449 442 419 495 512 439 461 547 414 394 406 389 287 468 401	(25) (104) (36) (87) (13) (124) (40) (113) (3) (83) (75) (78) (78) (5) (23) (70) (31) (67)	281.8 279.1 273.5 261.8 346.0 367.2 284.6 256.2 312.5 259.5 275.4 248.1 229.8 175.7 258.3 243.3	(21) (121) (33) (106) (6) (128) (20) (102) (103) (32) (95) (66) (7) (43) (89) (15) (110)	181.9 170.4 168.8 156.8 149.2 144.7 154.6 204.8 234.5 154.2 118.1 158.2 158.8 111.8 209.5 157.7	(47) (74) (58) (52) (87) (40) (77) (103) (22) (50) (113) (57) (72) (11) (34) (54)	34.5 27.5 36.4 27.7 38.3 39.8 28.5 39.0 45.4 22.5 25.7 31.6 27.2 16.0 33.5 27.5	(29) (74) (19) (75) (11) (124) (67) (120) (4) (29) (89) (97) (80) (2) (36) (73) (23) (38)	
Arizona Arizona Arizona St Arizona St California California Colorado Colorado Oregon Oregon Oregon St Oregon St Stanford UCLA UCLA USC USC Utah Utah		8tr's 7* 5 7 9 8* 9 7* 9 7 5 8 2 9* 4 10 8 7* 7 7	464 449 442 419 495 512 439 461 547 414 394 406 389 287 468 401 458 398	(25) (104) (36) (87) (13) (124) (40) (113) (3) (83) (75) (78) (78) (5) (23) (70) (31)	281.8 279.1 273.5 261.8 346.0 367.2 284.6 256.2 312.5 259.5 275.4 248.1 229.8 175.7 258.3 243.3 296.6 265.7	(21) (121) (33) (106) (6) (128) (20) (102) (10) (103) (32) (95) (66) (7) (43) (89) (15) (110)	181.9 170.4 168.8 156.8 149.2 144.7 154.6 204.8 234.5 154.2 118.1 158.2 158.8 111.8 209.5 157.7 160.9 132.5	(47) (74) (58) (52) (87) (40) (77) (103) (22) (50) (113) (57) (72) (11) (34) (54) (68) (27)	34.5 27.5 36.4 27.7 38.3 39.8 28.5 39.0 45.4 22.5 25.7 31.6 27.2 16.0 33.5 27.5 35.8 23.8	(29) (74) (19) (75) (11) (124) (67) (120) (4) (29) (89) (97) (80) (2) (36) (73) (23)	
Arizona Arizona Arizona St Arizona St California California Colorado Colorado Oregon Oregon Oregon St Oregon St Stanford UCLA UCLA USC USC Utah Utah		8TR'S 0B* 7* 9 8* 9 7 5 8 2 9* 4 10 8 7* 7 7* 7*	464 449 442 419 495 512 439 461 547 414 394 406 389 287 468 401 458 398 388	(25) (104) (36) (87) (13) (124) (40) (113) (83) (75) (78) (78) (5) (23) (70) (31) (67) (79)	281.8 279.1 273.5 261.8 346.0 367.2 284.6 256.2 312.5 259.5 275.4 248.1 229.8 175.7 258.3 243.3 296.6 265.7 197.7	(21) (121) (33) (106) (6) (128) (20) (102) (10) (103) (32) (95) (66) (7) (43) (89) (15) (110) (95) (92)	181.9 170.4 168.8 156.8 149.2 144.7 154.6 204.8 234.5 154.2 118.1 158.2 158.8 111.8 209.5 157.7 160.9 132.5 190.4	(47) (74) (58) (52) (87) (40) (77) (103) (22) (50) (113) (57) (72) (11) (34) (54) (68) (27) (41)	34.5 27.5 36.4 27.7 38.3 39.8 28.5 39.0 45.4 22.5 25.7 31.6 27.2 16.0 33.5 27.5 35.8 23.8 31.3	(29) (74) (19) (75) (11) (124) (67) (120) (4) (29) (89) (97) (80) (2) (36) (73) (23) (38) (52)	
Arizona Arizona Arizona St Arizona St California California Colorado Colorado Oregon Oregon Oregon St Stanford Stanford UCLA UCLA USC USC Utah Utah Washington Washington		8* 9 7* 9 7 5 8 2 9 * 4 10 8 7* 7 7 6*	464 449 442 419 495 512 439 461 547 414 394 406 389 287 468 401 458 398 388 403	(25) (104) (36) (87) (13) (124) (40) (113) (75) (78) (78) (5) (23) (70) (31) (67) (79) (74)	281.8 279.1 273.5 261.8 346.0 367.2 284.6 256.2 312.5 259.5 275.4 248.1 229.8 175.7 258.3 243.3 296.6 265.7 197.7 245.0	(21) (121) (33) (106) (6) (128) (20) (102) (10) (103) (32) (95) (66) (7) (43) (89) (15) (110)	181.9 170.4 168.8 156.8 149.2 144.7 154.6 204.8 234.5 154.2 118.1 158.2 158.8 111.8 209.5 157.7 160.9 132.5 190.4 158.1	(47) (74) (58) (52) (87) (40) (77) (103) (22) (50) (113) (57) (72) (11) (34) (54) (68) (27) (41) (56) (42) (21)	34.5 27.5 36.4 27.7 38.3 39.8 28.5 39.0 45.4 22.5 25.7 31.6 27.2 16.0 33.5 27.5 35.8 23.8 31.3 26.2	(29) (74) (19) (75) (11) (124) (67) (120) (4) (29) (89) (97) (80) (2) (36) (73) (23) (38) (52) (61) (61) (47)	
Arizona Arizona Arizona St Arizona St California California Colorado Colorado Oregon Oregon Oregon St Stanford Stanford UCLA UCLA UCLA USC USC Utah Utah Washington		8tr's 7* 5 7 9 8* 9 7* 9 7 5 8 2 9* 4 10 8 7* 7 7	464 449 442 419 495 512 439 461 547 414 394 406 389 287 468 401 458 398 388 403 389	(25) (104) (36) (87) (13) (124) (40) (113) (75) (78) (78) (5) (23) (70) (31) (67) (79) (74)	281.8 279.1 273.5 261.8 346.0 367.2 284.6 256.2 312.5 259.5 275.4 248.1 229.8 175.7 258.3 243.3 296.6 265.7 197.7 245.0 200.1	(21) (121) (33) (106) (6) (128) (20) (102) (10) (103) (32) (95) (66) (7) (43) (89) (15) (110) (95) (95) (95)	181.9 170.4 168.8 156.8 149.2 144.7 154.6 204.8 234.5 154.2 118.1 158.2 158.8 111.8 209.5 157.7 160.9 132.5 190.4 158.1 188.6	(47) (74) (58) (52) (87) (40) (77) (103) (22) (50) (113) (57) (72) (11) (34) (54) (68) (27) (41) (56)	34.5 27.5 36.4 27.7 38.3 39.8 28.5 39.0 45.4 22.5 25.7 31.6 27.2 16.0 33.5 27.5 35.8 23.8 31.3 26.2 29.4	(29) (74) (19) (75) (11) (124) (67) (120) (4) (29) (89) (97) (80) (2) (36) (73) (23) (38) (52) (61) (61)	
Arizona Arizona Arizona St Arizona St California California Colorado Colorado Oregon Oregon Oregon St Oregon St Stanford Stanford UCLA UCLA UCLA USC USC Utah Utah Washington Washington		8* 9 7* 9 7 5 8 2 9 * 4 10 8 7* 7 7 6*	464 449 442 419 495 512 439 461 547 414 394 406 389 287 468 401 458 398 388 403 389 406	(25) (104) (36) (87) (13) (124) (40) (113) (3) (83) (75) (78) (78) (5) (23) (70) (31) (67) (79) (74) (77) (76)	281.8 279.1 273.5 261.8 346.0 367.2 284.6 256.2 312.5 259.5 275.4 248.1 229.8 175.7 258.3 243.3 296.6 265.7 197.7 245.0 200.1 283.9	(21) (121) (33) (106) (6) (128) (20) (102) (10) (103) (32) (95) (66) (7) (43) (89) (15) (110) (95) (92) (89) (124)	181.9 170.4 168.8 156.8 149.2 144.7 154.6 204.8 234.5 154.2 118.1 158.2 158.8 111.8 209.5 157.7 160.9 132.5 190.4 158.1 188.6 121.9	(47) (74) (58) (52) (87) (40) (77) (103) (22) (50) (113) (57) (72) (11) (34) (54) (68) (27) (41) (56) (42) (21)	34.5 27.5 36.4 27.7 38.3 39.8 28.5 39.0 45.4 22.5 25.7 31.6 27.2 16.0 33.5 27.5 35.8 23.8 31.3 26.2 29.4 24.4	(29) (74) (19) (75) (11) (124) (67) (120) (4) (29) (89) (97) (80) (2) (36) (73) (23) (38) (52) (61) (61) (47)	

ACC - Returning Starters, Last Years Rankings & Stats





Pac-12 - Returning Starters, Last Years Rankings & Stats





Team		RET STR'S	Yards YPG Rank	Passing YPG Rank	Rushing YPG Rank	Scoring YPG Rank	
Baylor	0	QB*	581 (1)	365.9 (4)	215.5 (29)	48.2 (1)	
Baylor	Ď	9	368 (41)	260.0 (104)	107.7 (9)	24.2 (43)	
lowa St	Ō	7*	373 (92)	248.4 (51)	124.1 (108)	23.2 (98)	
lowa St	Ď	6	529 (128)	282.7 (123)	246.3 (122)	38.8 (118)	
Kansas	Ö	4*	324 (118)	202.9 (86)	121.2 (112)	17.8 (118)	
Kansas	Ď	4	453 (110)	243.5 (91)	209.7 (106)	33.3 (106)	
Kansas St	Ö	6	422 (50)	287.4 (17)	134.2 (104)	35.8 (25)	
Kansas St	Ď	6	361 (36)	236.8 (81)	124.4 (23)	21.8 (27)	
Oklahoma	Ö	7*	465 (24)	203.5 (85)	261.2 (11)	36.2 (20)	
Oklahoma	Ď	6	382 (54)	272.7 (118)	109.6 (10)	24.8 (48)	
Oklahoma St	0	8*	379 (86)	242.2 (54)	136.6 (102)	27.6 (74)	
Oklahoma St	D	8	437 (96)	269.3 (113)	168.0 (69)	32.0 (100)	
TCU	6	10*			206.8 (36)		
TCU		-					
	0	5 8*	360 (34)	242.4 (88)	117.1 (13)		
Texas		-	337 (113)	199.9 (90)	137.4 (101)	21.4 (108)	
Texas	D	5	348 (27)	186.3 (12)	162.1 (66)	23.3 (33)	
Texas Tech	0	9*	504 (10)	351.1 (5)	153.0 (82)	30.5 (55)	
Texas Tech	D	8	513 (125)	253.2 (99)	259.5 (124)	41.3 (127)	
West Virginia	0	6	500 (12)	317.0 (9)	182.8 (45)	33.5 (37)	
West Virginia	D	8	389 (60)	226.0 (65)	162.6 (68)	26.2 (62)	
Team		RET STR'S QB*	Yards YPG Rank	Passing YPG Rank	Rushing YPG Rank	Scoring YPG Rank	
Army	0	5	359 (105)	62.3 (128)	296.5 (6)	24.9 (91)	
<u>Armý</u>	D	4	431 (92)	237.8 (84)	193.0 (95)	32.9 (104)	
BYÚ	0	8*	460 (28)	278.7 (27)	181.8 (48)	36.8 (17)	
BYU	lD	6	384 (56)	266.7 (112)	117.5 (14)	25.3 (55)	
Navy	Ō	5*	419 (53)	81.4 (127)	338.1 (3)	31.8 (46)	
Navý	D	6	410 (80)	210.6 (42)	199.7 (98)	28.3 (80)	
Notre Dame	0	9*	445 (34)	285.5 (19)	159.5 (70)	32.8 (40)	
Notre Dame	Ď	10	402 (71)	239.8 (87)	161.7 (64)	29.3 (86)	
Team	OFF	RET	Yards	Passing YPG Rank	Rushing	Scoring	
		STR'S	YPG Rank	TPG HallK	YPG Rank	YPG Rank	
	DEF	STR'S QB*				YPG Rank	
Cincinnati	DEF O	STR'S QB* 8*	460 (29)	303.6 (13)	156.5 (74)	YPG Rank 34.0 (31)	
Cincinnati Cincinnati	O D	STR'S QB* 8* 4	460 (29) 448 (102)	303.6 (13) 266.3 (111)	156.5 (74) 181.5 (82)	YPG Rank 34.0 (31) 26.8 (67)	
Cincinnati Cincinnati Connecticut	O D O	STR'S QB* 8* 4	460 (29) 448 (102) 276 (126)	303.6 (13) 266.3 (111) 169.3 (113)	156.5 (74) 181.5 (82) 106.9 (119)	34.0 (31) 26.8 (67) 15.5 (124)	
Cincinnati Cincinnati Connecticut Connecticut	O D O	STR'S QB* 8* 4 6	460 (29) 448 (102) 276 (126) 379 (53)	303.6 (13) 266.3 (111) 169.3 (113) 208.8 (40)	156.5 (74) 181.5 (82) 106.9 (119) 169.8 (72)	34.0 (31) 26.8 (67) 15.5 (124) 29.8 (88)	
Cincinnati Cincinnati Connecticut Connecticut East Carolina		STR'S OB* 8* 4 6 8	460 (29) 448 (102) 276 (126) 379 (53) 533 (5)	303.6 (13) 266.3 (111) 169.3 (113) 208.8 (40) 371.9 (3)	156.5 (74) 181.5 (82) 106.9 (119) 169.8 (72) 161.1 (66)	34.0 (31) 26.8 (67) 15.5 (124) 29.8 (88) 35.8 (23)	
Cincinnati Cincinnati Connecticut Connecticut East Carolina East Carolina		STR'S QB* 8* 4 6 8 5	460 (29) 448 (102) 276 (126) 379 (53) 533 (5) 370 (44)	303.6 (13) 266.3 (111) 169.3 (113) 208.8 (40) 371.9 (3) 262.6 (107)	156.5 (74) 181.5 (82) 106.9 (119) 169.8 (72) 161.1 (66) 107.1 (8)	34.0 (31) 26.8 (67) 15.5 (124) 29.8 (88) 35.8 (23) 25.7 (57)	
Cincinnati Cincinnati Connecticut Connecticut East Carolina East Carolina Houston		STR'S QB* 8* 4 6 8 6 5 6*	460 (29) 448 (102) 276 (126) 379 (53) 533 (5) 370 (44) 414 (58)	303.6 (13) 266.3 (111) 169.3 (113) 208.8 (40) 371.9 (3) 262.6 (107) 230.2 (65)	156.5 (74) 181.5 (82) 106.9 (119) 169.8 (72) 161.1 (66) 107.1 (8) 183.8 (44)	34.0 (31) 26.8 (67) 15.5 (124) 29.8 (88) 35.8 (23) 25.7 (57) 29.8 (59)	
Cincinnati Cincinnati Connecticut Connecticut East Carolina East Carolina Houston Houston		STR'S QB* 8* 4 6 8 6 5 6* 7	460 (29) 448 (102) 276 (126) 379 (53) 533 (5) 370 (44) 414 (58) 335 (20)	303.6 (13) 266.3 (111) 169.3 (113) 208.8 (40) 371.9 (3) 262.6 (107) 230.2 (65) 198.3 (30)	156.5 (74) 181.5 (82) 106.9 (119) 169.8 (72) 161.1 (66) 107.1 (8) 183.8 (44) 136.3 (31)	34.0 (31) 26.8 (67) 15.5 (124) 29.8 (88) 35.8 (23) 25.7 (57) 29.8 (59) 19.5 (11)	
Cincinnati Cincinnati Connecticut Connecticut East Carolina East Carolina Houston Houston Memphis		8* 4 6 8 6 5 6* 7	460 (29) 448 (102) 276 (126) 379 (53) 533 (5) 370 (44) 414 (58) 335 (20) 427 (49)	303.6 (13) 266.3 (111) 169.3 (113) 208.8 (40) 371.9 (3) 262.6 (107) 230.2 (65) 198.3 (30) 236.6 (57)	156.5 (74) 181.5 (82) 106.9 (119) 169.8 (72) 161.1 (66) 107.1 (8) 183.8 (44) 136.3 (31) 190.5 (40)	34.0 (31) 26.8 (67) 15.5 (124) 29.8 (88) 35.8 (23) 25.7 (57) 29.8 (59) 19.5 (11) 36.2 (20)	
Cincinnati Cincinnati Connecticut Connecticut East Carolina East Carolina Houston Houston Memphis Memphis		STR'S QB* 8* 4 6 8 6 5 6* 7 8* 3	460 (29) 448 (102) 276 (126) 379 (53) 533 (5) 370 (44) 414 (58) 335 (20) 427 (49) 343 (22)	303.6 (13) 266.3 (111) 169.3 (113) 208.8 (40) 371.9 (3) 262.6 (107) 230.2 (65) 198.3 (30) 236.6 (57) 218.0 (49)	156.5 (74) 181.5 (82) 106.9 (119) 169.8 (72) 161.1 (66) 107.1 (8) 183.8 (44) 136.3 (31) 190.5 (40) 125.3 (24)	34.0 (31) 26.8 (67) 15.5 (124) 29.8 (88) 35.8 (23) 25.7 (57) 29.8 (59) 19.5 (11) 36.2 (20) 17.1 (5)	
Cincinnati Cincinnati Connecticut Connecticut East Carolina East Carolina Houston Houston Memphis Memphis SMU		STR'S QB* 4 6 8 6 5 6* 7 8* 3 8*	460 (29) 448 (102) 276 (126) 379 (53) 533 (5) 370 (44) 414 (58) 335 (20) 427 (49) 343 (22) 269 (127)	303.6 (13) 266.3 (111) 169.3 (113) 208.8 (40) 371.9 (3) 262.6 (107) 230.2 (65) 198.3 (30) 236.6 (57) 218.0 (49) 168.7 (114)	156.5 (74) 181.5 (82) 106.9 (119) 169.8 (72) 161.1 (66) 107.1 (8) 183.8 (44) 136.3 (31) 190.5 (40) 125.3 (24) 100.3 (121)	34.0 (31) 26.8 (67) 15.5 (124) 29.8 (88) 35.8 (23) 25.7 (57) 29.8 (59) 19.5 (11) 36.2 (20) 17.1 (5) 11.1 (128)	
Cincinnati Cincinnati Connecticut Connecticut East Carolina East Carolina Houston Houston Memphis Memphis SMU SMU		STR'S QB* 8* 4 6 8 6 5 6* 7 8* 3 8* 7	460 (29) 448 (102) 276 (126) 379 (53) 533 (5) 370 (44) 414 (58) 335 (20) 427 (49) 343 (22) 269 (127) 499 (121)	303.6 (13) 266.3 (111) 169.3 (113) 208.8 (40) 371.9 (3) 262.6 (107) 230.2 (65) 198.3 (30) 236.6 (57) 218.0 (49) 168.7 (114) 263.7 (109)	156.5 (74) 181.5 (82) 106.9 (119) 169.8 (72) 161.1 (66) 107.1 (8) 183.8 (44) 136.3 (31) 190.5 (40) 125.3 (24) 100.3 (121) 235.8 (118)	34.0 (31) 26.8 (67) 15.5 (124) 29.8 (88) 35.8 (23) 25.7 (57) 29.8 (59) 19.5 (11) 36.2 (20) 17.1 (5) 11.1 (128) 41.3 (126)	
Cincinnati Cincinnati Connecticut Connecticut East Carolina East Carolina Houston Houston Memphis Memphis SMU SMU USF	O D O D O D O D O D O	878'8 88' 44 66 8 65 5 68' 7 88' 3 8' 7 5'	460 (29) 448 (102) 276 (126) 379 (53) 533 (5) 370 (44) 414 (58) 335 (20) 427 (49) 343 (22) 269 (127) 499 (121) 305 (121)	303.6 (13) 266.3 (111) 169.3 (113) 208.8 (40) 371.9 (3) 262.6 (107) 230.2 (65) 198.3 (30) 236.6 (57) 218.0 (49) 168.7 (114) 263.7 (109) 196.8 (97)	156.5 (74) 181.5 (82) 106.9 (119) 169.8 (72) 161.1 (66) 107.1 (8) 183.8 (44) 136.3 (31) 190.5 (40) 125.3 (24) 100.3 (121) 235.8 (118) 107.9 (117)	34.0 (31) 26.8 (67) 15.5 (124) 29.8 (88) 35.8 (23) 25.7 (57) 29.8 (59) 19.5 (11) 36.2 (20) 17.1 (5) 11.1 (128) 41.3 (126) 17.2 (119)	
Cincinnati Cincinnati Connecticut Connecticut East Carolina East Carolina Houston Houston Memphis Memphis SMU USF USF		878'8 88' 4 6 8 6 5 6* 7 8* 3 8* 7	460 (29) 448 (102) 276 (126) 379 (53) 533 (5) 370 (44) 414 (58) 335 (20) 427 (49) 343 (22) 269 (127) 499 (121) 305 (121) 403 (74)	303.6 (13) 266.3 (111) 169.3 (113) 208.8 (40) 371.9 (3) 262.6 (107) 230.2 (65) 198.3 (30) 236.6 (57) 218.0 (49) 168.7 (114) 263.7 (109) 196.8 (97) 220.2 (56)	156.5 (74) 181.5 (82) 106.9 (119) 169.8 (72) 161.1 (66) 107.1 (8) 183.8 (44) 136.3 (31) 190.5 (40) 125.3 (24) 100.3 (121) 235.8 (118) 107.9 (117) 182.9 (86)	34.0 (31) 26.8 (67) 15.5 (124) 29.8 (88) 35.8 (23) 25.7 (57) 29.8 (59) 19.5 (11) 36.2 (20) 17.1 (5) 11.1 (128) 41.3 (126) 17.2 (119) 27.0 (68)	
Cincinnati Cincinnati Connecticut Connecticut East Carolina East Carolina Houston Houston Memphis Memphis SMU USF USF Temple		878'8 88' 44' 66' 88' 65' 66' 7' 88' 38' 7' 55' 7' 88'	460 (29) 448 (102) 276 (126) 379 (53) 533 (5) 370 (44) 414 (58) 335 (20) 427 (49) 343 (22) 269 (127) 499 (121) 305 (121) 403 (74) 308 (120)	303.6 (13) 266.3 (111) 169.3 (113) 208.8 (40) 371.9 (3) 262.6 (107) 230.2 (65) 198.3 (30) 236.6 (57) 218.0 (49) 168.7 (114) 263.7 (109) 196.8 (97) 220.2 (56) 200.7 (88)	156.5 (74) 181.5 (82) 106.9 (119) 169.8 (72) 161.1 (66) 107.1 (8) 183.8 (44) 136.3 (31) 190.5 (40) 125.3 (24) 100.3 (121) 235.8 (118) 107.9 (117) 182.9 (86) 107.8 (118)	34.0 (31) 26.8 (67) 15.5 (124) 29.8 (88) 35.8 (23) 25.7 (57) 29.8 (59) 19.5 (11) 36.2 (20) 17.1 (5) 11.1 (128) 41.3 (126) 17.2 (119) 27.0 (68) 23.1 (99)	
Cincinnati Cincinnati Connecticut Connecticut East Carolina East Carolina Houston Houston Memphis Memphis SMU USF USF Temple Temple		878'88' 44 66 8 65 66' 7 8' 3 8' 7 8' 11	460 (29) 448 (102) 276 (126) 379 (53) 533 (5) 370 (44) 414 (58) 335 (20) 427 (49) 343 (22) 269 (127) 499 (121) 305 (121) 403 (74) 308 (120) 347 (25)	303.6 (13) 266.3 (111) 169.3 (113) 208.8 (40) 371.9 (3) 262.6 (107) 230.2 (65) 198.3 (30) 236.6 (57) 218.0 (49) 168.7 (114) 263.7 (109) 196.8 (97) 220.2 (56) 200.7 (88) 186.9 (15)	156.5 (74) 181.5 (82) 106.9 (119) 169.8 (72) 161.1 (66) 107.1 (8) 183.8 (44) 136.3 (31) 190.5 (40) 125.3 (24) 100.3 (121) 235.8 (118) 107.9 (117) 182.9 (86) 107.8 (118) 160.2 (61)	34.0 (31) 26.8 (67) 15.5 (124) 29.8 (88) 35.8 (23) 25.7 (57) 29.8 (59) 19.5 (11) 36.2 (20) 17.1 (5) 11.1 (128) 41.3 (126) 17.2 (119) 27.0 (68) 23.1 (99) 17.5 (6)	
Cincinnati Cincinnati Connecticut Connecticut East Carolina East Carolina Houston Houston Memphis Memphis SMU SMU USF USF Temple Temple Tulane		8TR'S QB* 4 6 8 6 5 6* 7 8* 7 5* 7 8* 11 8*	460 (29) 448 (102) 276 (126) 379 (53) 533 (5) 370 (44) 414 (58) 335 (20) 427 (49) 343 (22) 269 (127) 499 (121) 305 (121) 403 (74) 308 (120) 347 (25) 347 (110)	303.6 (13) 266.3 (111) 169.3 (113) 208.8 (40) 371.9 (3) 262.6 (107) 230.2 (65) 198.3 (30) 236.6 (57) 218.0 (49) 168.7 (114) 263.7 (109) 196.8 (97) 220.2 (56) 200.7 (88) 186.9 (15) 201.3 (87)	156.5 (74) 181.5 (82) 106.9 (119) 169.8 (72) 161.1 (66) 107.1 (8) 183.8 (44) 136.3 (31) 190.5 (40) 125.3 (24) 100.3 (121) 235.8 (118) 107.9 (117) 182.9 (86) 107.8 (118) 160.2 (61) 145.5 (94)	34.0 (31) 26.8 (67) 15.5 (124) 29.8 (88) 35.8 (23) 25.7 (57) 29.8 (59) 19.5 (11) 36.2 (20) 17.1 (5) 11.1 (128) 41.3 (126) 17.2 (119) 27.0 (68) 23.1 (99) 17.5 (6) 15.8 (123)	
Cincinnati Cincinnati Connecticut Connecticut East Carolina East Carolina Houston Houston Memphis Memphis SMU SMU USF USF Temple Temple Tulane Tulane		878'8 88' 4 6 8 6 5 6 5 8 8 7 7 5 7 8 8 1 1 8 8 7 7	460 (29) 448 (102) 276 (126) 379 (53) 533 (5) 370 (44) 414 (58) 335 (20) 427 (49) 343 (22) 269 (127) 499 (121) 305 (121) 403 (74) 308 (120) 347 (25) 347 (110) 388 (59)	303.6 (13) 266.3 (111) 169.3 (113) 208.8 (40) 371.9 (3) 262.6 (107) 230.2 (65) 198.3 (30) 236.6 (57) 218.0 (49) 168.7 (114) 263.7 (109) 196.8 (97) 220.2 (56) 200.7 (88) 186.9 (15) 201.3 (87) 229.9 (72)	156.5 (74) 181.5 (82) 106.9 (119) 169.8 (72) 161.1 (66) 107.1 (8) 183.8 (44) 136.3 (31) 190.5 (40) 125.3 (24) 100.3 (121) 235.8 (118) 107.9 (117) 182.9 (86) 107.8 (118) 160.2 (61) 145.5 (94) 157.9 (55)	34.0 (31) 26.8 (67) 15.5 (124) 29.8 (88) 35.8 (23) 25.7 (57) 29.8 (59) 19.5 (11) 36.2 (20) 17.1 (5) 11.1 (128) 41.3 (126) 17.2 (119) 27.0 (68) 23.1 (99) 17.5 (6) 15.8 (123) 28.4 (81)	
Cincinnati Cincinnati Connecticut Connecticut East Carolina East Carolina Houston Houston Memphis Memphis SMU USF USF Temple Temple Tulane Tulane Tulsa		8TR'S QB* 4 6 8 6 5 6 7 8 7 5 7 8 8 1 1 8 7 1 0 *	460 (29) 448 (102) 276 (126) 379 (53) 533 (5) 370 (44) 414 (58) 335 (20) 427 (49) 343 (22) 269 (127) 499 (121) 305 (121) 403 (74) 308 (120) 347 (25) 347 (110) 388 (59) 413 (59)	303.6 (13) 266.3 (111) 169.3 (113) 208.8 (40) 371.9 (3) 262.6 (107) 230.2 (65) 198.3 (30) 236.6 (57) 218.0 (49) 168.7 (114) 263.7 (109) 196.8 (97) 220.2 (56) 200.7 (88) 186.9 (15) 201.3 (87) 229.9 (72) 264.7 (37)	156.5 (74) 181.5 (82) 106.9 (119) 169.8 (72) 161.1 (66) 107.1 (8) 183.8 (44) 136.3 (31) 190.5 (40) 125.3 (24) 100.3 (121) 235.8 (118) 107.9 (117) 182.9 (86) 107.8 (118) 160.2 (61) 145.5 (94) 157.9 (55) 147.8 (90)	34.0 (31) 26.8 (67) 15.5 (124) 29.8 (88) 35.8 (23) 25.7 (57) 29.8 (59) 19.5 (11) 36.2 (20) 17.1 (5) 11.1 (128) 41.3 (126) 17.2 (119) 27.0 (68) 23.1 (99) 17.5 (6) 15.8 (123) 28.4 (81) 24.7 (92)	
Cincinnati Cincinnati Connecticut Connecticut East Carolina East Carolina Houston Houston Memphis Memphis SMU USF USF Temple Temple Tulane Tulane Tulsa Tulsa		8TR'S QB* 4 6 8 6 5 6 7 8 8 7 7 8 8 1 1 8 8 7 1 1 0 7 7	460 (29) 448 (102) 276 (126) 379 (53) 533 (5) 370 (44) 414 (58) 335 (20) 427 (49) 343 (22) 269 (127) 499 (121) 305 (121) 403 (74) 308 (120) 347 (25) 347 (110) 388 (59) 413 (59) 487 (117)	303.6 (13) 266.3 (111) 169.3 (113) 208.8 (40) 371.9 (3) 262.6 (107) 230.2 (65) 198.3 (30) 236.6 (57) 218.0 (49) 168.7 (114) 263.7 (109) 196.8 (97) 220.2 (56) 200.7 (88) 186.9 (15) 201.3 (87) 229.9 (72) 264.7 (37) 272.1 (116)	156.5 (74) 181.5 (82) 106.9 (119) 169.8 (72) 161.1 (66) 107.1 (8) 183.8 (44) 136.3 (31) 190.5 (40) 125.3 (24) 100.3 (121) 235.8 (118) 107.9 (117) 182.9 (86) 107.8 (118) 160.2 (61) 145.5 (94) 157.9 (55) 147.8 (90) 214.7 (110)	34.0 (31) 26.8 (67) 15.5 (124) 29.8 (88) 35.8 (23) 25.7 (57) 29.8 (59) 19.5 (11) 36.2 (20) 17.1 (5) 11.1 (128) 41.3 (126) 17.2 (119) 27.0 (68) 23.1 (99) 17.5 (6) 15.8 (123) 28.4 (81) 24.7 (92) 39.3 (122)	
Cincinnati Cincinnati Connecticut Connecticut East Carolina East Carolina Houston Houston Memphis Memphis SMU USF USF Temple Temple Tulane Tulane Tulsa Tulsa UCF		878 88 4 6 8 6 5 6 6 7 8 8 7 7 8 8 1 1 8 7 7 1 0 7 5 5 7	460 (29) 448 (102) 276 (126) 379 (53) 533 (5) 370 (44) 414 (58) 335 (20) 427 (49) 343 (22) 269 (127) 499 (121) 305 (121) 403 (74) 308 (120) 347 (25) 347 (110) 388 (59) 413 (59) 487 (117) 364 (102)	303.6 (13) 266.3 (111) 169.3 (113) 208.8 (40) 371.9 (3) 262.6 (107) 230.2 (65) 198.3 (30) 236.6 (57) 218.0 (49) 168.7 (114) 263.7 (109) 196.8 (97) 220.2 (56) 200.7 (88) 186.9 (15) 201.3 (87) 229.9 (72) 264.7 (37) 272.1 (116) 235.3 (59)	156.5 (74) 181.5 (82) 106.9 (119) 169.8 (72) 161.1 (66) 107.1 (8) 183.8 (44) 136.3 (31) 190.5 (40) 125.3 (24) 100.3 (121) 235.8 (118) 107.9 (117) 182.9 (86) 107.8 (118) 160.2 (61) 145.5 (94) 157.9 (55) 147.8 (90) 214.7 (110) 128.3 (106)	34.0 (31) 26.8 (67) 15.5 (124) 29.8 (88) 35.8 (23) 25.7 (57) 29.8 (59) 19.5 (11) 36.2 (20) 17.1 (5) 11.1 (128) 41.3 (126) 17.2 (119) 27.0 (68) 23.1 (99) 17.5 (6) 15.8 (123) 28.4 (81) 24.7 (92) 39.3 (122) 27.6 (74)	
Cincinnati Cincinnati Connecticut Connecticut East Carolina East Carolina Houston Houston Memphis Memphis SMU USF USF Temple Temple Tulane Tulane Tulsa Tulsa UCF UCF		8TR'S QB* 4 6 8 6 5 6 7 8 8 7 7 8 8 1 1 8 8 7 1 1 0 7 7	460 (29) 448 (102) 276 (126) 379 (53) 533 (5) 370 (44) 414 (58) 335 (20) 427 (49) 343 (22) 269 (127) 499 (121) 305 (121) 403 (74) 308 (120) 347 (25) 347 (110) 388 (59) 413 (59) 487 (117)	303.6 (13) 266.3 (111) 169.3 (113) 208.8 (40) 371.9 (3) 262.6 (107) 230.2 (65) 198.3 (30) 236.6 (57) 218.0 (49) 168.7 (114) 263.7 (109) 196.8 (97) 220.2 (56) 200.7 (88) 186.9 (15) 201.3 (87) 229.9 (72) 264.7 (37) 272.1 (116)	156.5 (74) 181.5 (82) 106.9 (119) 169.8 (72) 161.1 (66) 107.1 (8) 183.8 (44) 136.3 (31) 190.5 (40) 125.3 (24) 100.3 (121) 235.8 (118) 107.9 (117) 182.9 (86) 107.8 (118) 160.2 (61) 145.5 (94) 157.9 (55) 147.8 (90) 214.7 (110)	34.0 (31) 26.8 (67) 15.5 (124) 29.8 (88) 35.8 (23) 25.7 (57) 29.8 (59) 19.5 (11) 36.2 (20) 17.1 (5) 11.1 (128) 41.3 (126) 17.2 (119) 27.0 (68) 23.1 (99) 17.5 (6) 15.8 (123) 28.4 (81) 24.7 (92) 39.3 (122)	

Big-12 - Returning Starters, Last Years Rankings & Stats





IND - Returning Starters, Last Years Rankings & Stats



AAC- Returning Starters, Last Years Rankings & Stats





Team		RET STR'S QB*		Rank	Passir YPG Rani	Č	Rushi YPG Ran		Scor YPG Ra	ank
Air Force	0	7	419	(55)	145.6	(119)	273.1	(7)	31.5	(50)
Air Force	D	4	396	(64)	256.0	(101)	140.3	(35)	24.2	(43)
Boise St	0	8	494	(14)	280.4	(24)	213.9	(31)	39.7	(9)
Boise St	D	8	366	(40)	225.0	(63)	141.5	(36)	26.5	(65)
Colorado St	0	6	481	(19)	321.6	(8)	159.3	(71)	33.9	(32)
Colorado St	D	7	415	(84)	227.2	(66)	187.6	(89)	23.4	(34)
Fresno St	0	7*	406	(62)	223.7	(72)	182.4	(46)	26.5	(85)
Fresno St	D	6	455	(111)	248.5	(96)	206.9	(104)	32.6	(101)
Hawaii	0	7*	364	(101)	214.9	(81)	149.5	(85)	20.9	(111)
Hawaii	D	6	418	(86)	245.8	(94)	172.3	(75)	26.8	(66)
Nevada	0	7	398	(71)	192.2	(98)	205.5	(38)	29.2	(64)
<u>Nevada</u>	D	5	450	(105)	271.0	(115)	179.1	(81)	28.2	(79)
New Mexico	0	7*	400	(67)	89.1	(126)	310.4	(5)	27.5	(77)
New Mexico	D	7	519	(127)	250.0	(97)	269.0	(125)	35.9	(112)
San Diego St	0	7	394	(74)	178.4	(108)	216.1	(28)	22.3	(104)
San Diego St	D	7	338	(21)	192.0	(19)	145.6	(42)	20.1	(14)
San José St	0	9*	395	(73)	253.2	(45)	141.3	(97)	19.3	(116)
San José St	D	6	357	(33)	117.8	(1)	239.4	(119)	29.4	(87)
UNLV	0	6*	387	(81)	258.2	(44)	129.2	(105)	21.9	(106)
UNLV	D	5	513	(126)	219.6	(55)	293.8	(126)	38.5	(116)
Utah St	0	9*	379	(85)	198.7	(94)	180.1	(51)	26.9	(81)
Utah St	D	6	362	(37)	233.1	(76)	129.2	(26)	20.8	(21)
Wyoming	0	6	381	(84)	227.8	(68)	153.2	(80)	21.1	(109)
Wyoming	D	4	431	(91)	227.8	(68)	203.0	(102)	32.8	(102)


MW - Returning Starters, Last Years Rankings & Stats





MAC - Returning Starters, Last Years Rankings & Stats





Team	DEF QB*			Passing YPG Rank	Rushing YPG Rank	Scoring YPG Rank
Akron	0	6*	373 (91)	249.6 (50)	123.7 (109)	22.6 (103)
Akron	D	6	371 (47)	222.5 (59)	148.6 (45)	23.1 (31)
Ball St	0	10*	369 (95)	215.8 (80)	153.4 (78)	27.7 (73)
Ball St	D	8	429 (89)	237.8 (83)	191.1 (91)	<u>27.2 (70)</u>
Bowling Green	0	10*	433 (44)	259.9 (41)	173.0 (56)	30.0 (58)
Bowling Green	D	4	500 (122)	292.4 (126)	207.2 (105)	33.9 (108)
Buffalo	0	7*	438 (42)	259.5 (42)	178.6 (54)	32.3 (44)
Buffalo	D	4	398 (68)	222.5 (60)	175.2 (77)	31.5 (95 <u>)</u>
Central Mich	0	6*	398 (70)	242.8 (53)	155.2 (76)	26.9 (82)
Central Mich	D	6	331 (16)	211.4 (43)	119.8 (18)	23.2 (32)
Eastern Mich	0	5*	290 (124)	151.8 (117)	137.8 (100)	15.2 (125)
Eastern Mich	D	8	499 (120)	273.5 (119)	225.3 (115)	40.9 (125)
Kent St	Ō	8*	315 (119)	233.6 (61)	81.8 (125)	15.2 (126)
Kent St	D	8	430 (90)	216.3 (48)	214.0 (108)	29.0 (84)
Massachusetts	0	10*	421 (51)	311.8 (11)	109.3 (115)	27.3 (78)
Massachusetts	D	9	448 (101)	255.8 (100)	191.8 (93)	33.0 (105)
Miami (OH)	0	4	375 (88)	277.8 (30)	97.6 (122)	22.3 (105)
Miami (OH)	D	8	434 (95)	234.3 (77)	199.9 (99)	31.8 (99)
Northern Illinois		6*	441 (39)	192.1 (99)	249.1 (17)	31.5 (51)
Northern Illinois	D	8	383 (55)	224.5 (62)	158.5 (58)	23.6 (37)
Ohio	0	8*	370 (94)	206.2 (83)	164.1 (61)	20.5 (114)
Ohio	D	7	394 (63)	261.4 (105)	132.9 (28)	24.8 (49)
Toledo	0	5*	491 (15)	234.8 (60)	256.4 (13)	36.6 (18)
Toledo	D	8	403 (73)	282.4 (122)	120.5 (19)	29.3 (85)
Western Mich	0	9*	438 (41)	267.3 (35)	170.8 (57)	33.8 (34)
Western Mich	D	7	373 (48)	230.1 (73)	142.7 (37)	23.8 (39)

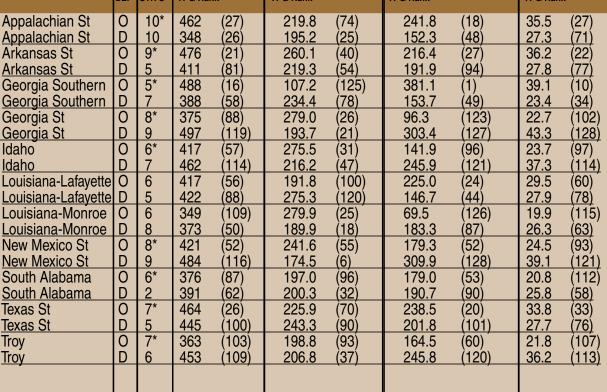
Team	OFF DEF		ET TR'S	Yard YPG F			Passing (PG Rank			shing Rank			Scori YPG Ra		
Florida Atlantic	0	_		363	(104)		99.5	(92)		63.6	(62)		24.0	(95)	Ī
Florida Atlantic	D	6		<u>461</u>	(112)		238.7	(85)		22.1	(112)		34.4	(110)	l
FIU	0	_		293	(123)		68.0	(115)		25.2	(107)		23.0	(100)	
FIU	D	8		<u>365</u>	(39)	2	03.3	(35)		61.4	(63)		24.8	(49)	
Louisiana Tech	0	7		401	(65)		52.2	(46)		48.6	(88)		37.4	(14)	١
Louisiana Tech	D	5		<u>356</u>	(32)		237.8	(82)		17.9	(16)		<u>25.2</u>	(53)	
Marshall	0	6		559	(2)		287.3	(18)		71.9	(8)		45.6	(3)	
Marshall Middle Tennesses	ΔО	5		<u>352</u> 431	(30)		94.7 217.5	(24)		57.2 13.8	(53)		20.8 31.6	(22)	
Middle Tennessee Middle Tennessee				451 452	(46) (108)		17.5 269.7	(76) (114)		13.6 82.6	(32) (83)		31.5	(49) (96)	
North Texas	6			452 326	(117)		73.3	(111)		53.2	(81)		<u>31.5 </u>	(96) (79)	
North Texas		16		369	(43)		207.7	(38)		61.8	(65)		27.2 29.8	(88)	l
Old Dominion	0	8		303 442	(37)		. <u>07.7</u> .92.5	(16)		49.4	(86)		<u>23.6 </u>	(36)	
Old Dominion		5		452	(107)		29.7	(71)		22.5	(113)		38.0	(115)	l
Rice	Ö			399	(68)		31.5	(63)		67.8	(59)		28.8	(66)	
Rice	Ď	14		397	(66)		245.1	(93)		51.8	(47)		30.3	(91)	L
Southern Miss	Ō			365	(100)		269.3	(34)		5.8	(124)		19.0	(117)	
Southern Miss	D	4	.	451	(106)		235.1	(79)	2	16.3	(111)		35.4	(111)	
UAB	0	0)	432	(45)	2	219.8	(74)		12.1	(33)		33.2	(39)	
UAB	D			406	(77)	2	231.0	(74)	1	75.1	(76)		29.9	<u>(90)</u>	
UTEP	0	6		351	(108)	1	42.9	(120)		07.8	(35)		26.6	(84)	
UTEP	D	6		370	(46)		202.0	(34)	1	68.3	(70)		28.7	(82)	
UTSA	0	2		298	(122)		75.3	(110)		22.2	(110)		17.1	(121)	
UTSA	D	4		<u>370</u>	(44)		29.5	(70)		40.2	(34)		25.9	(59)	
WKU	0			535	(4)		374.3	(2)		60.3	(69)		44.4	(6)	
WKU	D	9		502	(123)	_2	72.2	(117)	2	29.7	(116)		39.3	(122)	<u></u>
Team			RET STR'S		r ds G Rank		Passing YPG Rank	1		Rushir YPG Rank				Scorin YPG Rank	
Appalachian St)	10*	46	2 (27)		219.8	(74)	241.	8 (18)		35.5	(

CUSA - Returning Starters, Last Years Rankings & Stats





	OFF DEF		Yards YPG Ran	ık	Passing YPG Rank		Rushing YPG Rank		Scorir YPG Ran	ıg	SBC - Returning Starters, Last Years Rankings & Stats
opalachian St	C	10*	462	(27)	219.8	(74)	241.8	(18)	35.5	(27)	





									3		ES	2	015	
1 2	Alabama USC	65 66	San Jose St UCF						Ž Ž					
3	Florida St	67	Kansas)L					
4	Auburn	68	Boise St						77					
5	Tennessee	69	BYU				_					E	_	
6	Georgia	70	San Diego St				(H		To L	nk-Team				
7	Ohio St Clemson	71 72	Colorado Oregon St		1	Alabama		1		1 Ohio St	7	1	Florida St	3
8	LSU	73	Marshall		2	Auburn		4		2 Penn St	16	2	Clemson	8
10	S Carolina	74	Temple		3	Tennesse	e	5		3 Michigan		3	Louisville	25
11	Texas A&M	75	Memphis		4	Georgia		6		4 Nebraska	36	4	Miami, FI	27
12	Texas	76	Arkansas St		5	LSU		9		5 Wisconsin		5 6	N Carolina Va Tech	28 31
13	Mississippi St	77	Louisiana		6	So Caroli		10 11		6 Michigan7 Illinois	40 45	7	NC State	38
14	UCLA	78	Western Mich		7 8	Texas A& Mississip				7 Illinois 8 Indiana	45 49	8	Ga Tech	43
15	Notre Dame	79 80	Fla Atlantic Toledo		9	Mississip	pi St ni	19		9 Maryland	51	9	Virginia	48
16 17	Penn St Oklahoma	81	SMU		10	Missouri	μ.	22		10 Minnesota		10		50
18	Oregon	82	La Tech		11	Florida		23		11 Northwest		11		
19	Mississippi	83	Miami, Oh		12	Arkansas		24		12 Purdue	62	12 13		55
20	Stanford	84	Northern Illinois		13 14	Kentucky Vanderbil		42 47		13 Rutgers 14 Iowa	63 64	14		96 30 61
21	Arizona St	85	Fresno St		14	vanderbii	τ	47		14 lowa	04	•	•	
22	Missouri	86	Southern Miss		1	Texas		12		TODAS	I av	1	USC	2
23	Florida	87 88	Ga Southern South Alabama		2	Oklahom	а	17		TOP25	L/I	2	UCLA	14 18
24 25	Arkansas Louisville	89	North Texas		3	Oklahom	a St	29		These teams have		4	Oregon Stanford	20
26	Michigan St	90	Tulane		4	Baylor	.!!.	34	t	op 25 ranking each	year s/'09.	5	Arizona St	21
27	Miami, Fl	91	Houston		5 6	West Virg		35 37	ı,	Elorido St. Coo	raio I CII	6	Washington	30
28	N Carolina	92	Middle Tenn		7	TCU	, 111	41	ľ	Florida St, Geor Notre Dame, C	rgia, LSU, Thio St	•	California	32
29	Oklahoma St	93	Texas St		8	Kansas S	St	52	L	Oklahoma, So (8	Arizona	33
30	Washington	94	Appalachian St		9	Iowa St		57		ennessee, Texa		9 10	Wash St) Utah	44 46
31	Virginia Tech	95 96	UTSA Ohio		10	Kansas		67	1	omioooo, roxa		11		71
32	California	30	OHIO											
1 22	Arizona	97	FIII									12	2 Oregon St	72
33	Arizona Baylor	97 98	FIU Connecticut						1	Notre Dame	15	12	2 Oregon St	72
34	Baylor	97 98 99	FIU Connecticut New Mexico						1 2	BYU	69	12	2 Oregon St	72
34 35 36		98 99 100	Connecticut New Mexico ULM		1	USE		53	1 2 3			■ 12	ŭ	
34 35 36 37	Baylor West Virginia Nebraska Texas Tech	98 99 100 101	Connecticut New Mexico ULM Navy		1 2	USF Cincinnati		53 60		BYU	69	1	Arkansas St	76
34 35 36 37 38	Baylor West Virginia Nebraska Texas Tech NC State	98 99 100 101 102	Connecticut New Mexico ULM Navy Rice		1 2 3	Cincinnati		60		BYU Army	69 109	1 2	Arkansas St Louisiana	76 77
34 35 36 37 38 39	Baylor West Virginia Nebraska Texas Tech NC State Wisconsin	98 99 100 101 102 103	Connecticut New Mexico ULM Navy Rice Bowling Green		1 2 3 4					BYU Army	69 109	1 2 3	Arkansas St Louisiana Ga Southern	76 77 87
34 35 36 37 38 39 40	Baylor West Virginia Nebraska Texas Tech NC State Wisconsin Michigan	98 99 100 101 102 103 104	Connecticut New Mexico ULM Navy Rice Bowling Green Central Mich		3	Cincinnati UCF		60 66 74 75		BYU Army	69 109 ma	1 2 3 4	Arkansas St Louisiana Ga Southern South Alabama	76 77 87 a 88
34 35 36 37 38 39 40 41	Baylor West Virginia Nebraska Texas Tech NC State Wisconsin Michigan TCU	98 99 100 101 102 103	Connecticut New Mexico ULM Navy Rice Bowling Green		3 4 5 6	Cincinnati UCF Temple Memphis SMU		60 66 74 75 81	3	BYU Army Alaba This is their	69 109 2.ma 5th #1	1 2 3	Arkansas St Louisiana Ga Southern	76 77 87 a 88 93
34 35 36 37 38 39 40	Baylor West Virginia Nebraska Texas Tech NC State Wisconsin Michigan TCU Kentucky	98 99 100 101 102 103 104 105	Connecticut New Mexico ULM Navy Rice Bowling Green Central Mich East Carolina Tulsa Kent St		3 4 5 6 7	Cincinnati UCF Temple Memphis SMU Tulane		60 66 74 75 81 90	3	BYU Army	69 109 2.ma 5th #1	1 2 3 4 5	Arkansas St Louisiana Ga Southern South Alabama Texas St	76 77 87 a 88 93
34 35 36 37 38 39 40 41 42 43 44	Baylor West Virginia Nebraska Texas Tech NC State Wisconsin Michigan TCU Kentucky Georgia Tech Wash St	98 99 100 101 102 103 104 105 106 107 108	Connecticut New Mexico ULM Navy Rice Bowling Green Central Mich East Carolina Tulsa Kent St UNLV		3 4 5 6 7 8	Cincinnati UCF Temple Memphis SMU Tulane Houston		60 66 74 75 81 90 91	3	BYU Army Alaba This is their	69 109 2112 5th #1 7Y. They	1 2 3 4 5 6 7 8	Arkansas St Louisiana Ga Southern South Alabama Texas St Appalachian S ULM Troy	76 77 87 a 88 93 t 94 100 118
34 35 36 37 38 39 40 41 42 43 44	Baylor West Virginia Nebraska Texas Tech NC State Wisconsin Michigan TCU Kentucky Georgia Tech Wash St Illinois	98 99 100 101 102 103 104 105 106 107 108 109	Connecticut New Mexico ULM Navy Rice Bowling Green Central Mich East Carolina Tulsa Kent St UNLV Army		3 4 5 6 7 8 9	Cincinnati UCF Temple Memphis SMU Tulane Houston Connecticu	t	60 66 74 75 81 90 91	3	BYU Army Claba This is their finish in the Lifinished #3 arms	69 109 2000 5th #1 7Y. They nd #5 in	1 2 3 4 5 6 7 8 9	Arkansas St Louisiana Ga Southern South Alabama Texas St Appalachian S ULM Troy Georgia St	76 77 87 a 88 93 t 94 100 118 121
34 35 36 37 38 39 40 41 42 43 44 45 46	Baylor West Virginia Nebraska Texas Tech NC State Wisconsin Michigan TCU Kentucky Georgia Tech Wash St Illinois Utah	98 99 100 101 102 103 104 105 106 107 108 109 110	Connecticut New Mexico ULM Navy Rice Bowling Green Central Mich East Carolina Tulsa Kent St UNLV Army Nevada		3 4 5 6 7 8 9	Cincinnati UCF Temple Memphis SMU Tulane Houston Connecticu Navy		60 66 74 75 81 90 91 98 101	3	BYU Army Alaba This is their finish in the L	69 109 2000 5th #1 7Y. They nd #5 in	1 2 3 4 5 6 7 8 9	Arkansas St Louisiana Ga Southern South Alabama Texas St Appalachian S ULM Troy Georgia St New Mex St	76 77 87 a 88 93 t 94 100 118 121 124
34 35 36 37 38 39 40 41 42 43 44 45 46 47	Baylor West Virginia Nebraska Texas Tech NC State Wisconsin Michigan TCU Kentucky Georgia Tech Wash St Illinois Utah Vanderbilt	98 99 100 101 102 103 104 105 106 107 108 109 110	Connecticut New Mexico ULM Navy Rice Bowling Green Central Mich East Carolina Tulsa Kent St UNLV Army Nevada Colorado St		3 4 5 6 7 8 9 10 11	Cincinnati UCF Temple Memphis SMU Tulane Houston Connecticu Navy East Caroli		60 66 74 75 81 90 91 98 101 105	3	BYU Army Claba This is their finish in the Lifinished #3 arms	69 109 2000 5th #1 7Y. They nd #5 in	1 2 3 4 5 6 7 8 9	Arkansas St Louisiana Ga Southern South Alabama Texas St Appalachian S ULM Troy Georgia St	76 77 87 a 88 93 t 94 100 118 121
34 35 36 37 38 39 40 41 42 43 44 45 46 47	Baylor West Virginia Nebraska Texas Tech NC State Wisconsin Michigan TCU Kentucky Georgia Tech Wash St Illinois Utah Vanderbilt Virginia	98 99 100 101 102 103 104 105 106 107 108 109 110 111 112	Connecticut New Mexico ULM Navy Rice Bowling Green Central Mich East Carolina Tulsa Kent St UNLV Army Nevada Colorado St Wyoming		3 4 5 6 7 8 9	Cincinnati UCF Temple Memphis SMU Tulane Houston Connecticu Navy		60 66 74 75 81 90 91 98 101	3	BYU Army Claba This is their finish in the Lifinished #3 arms	69 109 2000 5th #1 7Y. They nd #5 in	1 2 3 4 5 6 7 8 9	Arkansas St Louisiana Ga Southern South Alabama Texas St Appalachian S ULM Troy Georgia St New Mex St	76 77 87 a 88 93 t 94 100 118 121 124
34 35 36 37 38 39 40 41 42 43 44 45 46 47 48	Baylor West Virginia Nebraska Texas Tech NC State Wisconsin Michigan TCU Kentucky Georgia Tech Wash St Illinois Utah Vanderbilt	98 99 100 101 102 103 104 105 106 107 108 109 110	Connecticut New Mexico ULM Navy Rice Bowling Green Central Mich East Carolina Tulsa Kent St UNLV Army Nevada Colorado St		3 4 5 6 7 8 9 10 11	Cincinnati UCF Temple Memphis SMU Tulane Houston Connecticu Navy East Caroli		60 66 74 75 81 90 91 98 101 105	3	BYU Army Claba This is their finish in the L finished #3 and the other 2 se	69 109 2112 5th #1 7Y. They nd #5 in easons!	1 2 3 4 5 6 7 8 9	Arkansas St Louisiana Ga Southern South Alabama Texas St Appalachian S ULM Troy Georgia St New Mex St Idaho	76 77 87 a 88 93 t 94 100 118 121 124 125
34 35 36 37 38 39 40 41 42 43 44 45 46 47 48 9 50	Baylor West Virginia Nebraska Texas Tech NC State Wisconsin Michigan TCU Kentucky Georgia Tech Wash St Illinois Utah Vanderbilt Virginia Indiana Duke Maryland	98 99 100 101 102 103 104 105 106 107 108 110 111 112 113 114 115	Connecticut New Mexico ULM Navy Rice Bowling Green Central Mich East Carolina Tulsa Kent St UNLV Army Nevada Colorado St Wyoming WKU Ball St Old Dominion	1	3 4 5 6 7 8 9 10 11 12	Cincinnati UCF Temple Memphis SMU Tulane Houston Connecticu Navy East Caroli		60 66 74 75 81 90 91 98 101 105	3	BYU Army Claba This is their finish in the Lifinished #3 arms	69 109 2000 5th #1 7Y. They nd #5 in	1 2 3 4 5 6 7 8 9 10 11	Arkansas St Louisiana Ga Southern South Alabama Texas St Appalachian S ULM Troy Georgia St New Mex St Idaho	76 77 87 a 88 93 t 94 100 118 121 124 125
34 35 36 37 38 39 40 41 42 43 44 45 46 47 48 50 51 52	Baylor West Virginia Nebraska Texas Tech NC State Wisconsin Michigan TCU Kentucky Georgia Tech Wash St Illinois Utah Vanderbilt Virginia Indiana Duke Maryland Kansas St	98 99 100 101 102 103 104 105 106 107 108 110 111 112 113 114 115 116	Connecticut New Mexico ULM Navy Rice Bowling Green Central Mich East Carolina Tulsa Kent St UNLV Army Nevada Colorado St Wyoming WKU Ball St Old Dominion Charlotte	2	3 4 5 6 7 8 9 10 11 12	Cincinnati UCF Temple Memphis SMU Tulane Houston Connecticu Navy East Caroli Tulsa	na 73 79	60 66 74 75 81 90 91 98 101 105	1	BYU Army Claba This is their finish in the Lifinished #3 ar the other 2 se	69 109 2411 5th #1 7Y. They nd #5 in easons!	1 2 3 4 5 6 7 8 9 10 11	Arkansas St Louisiana Ga Southern South Alabama Texas St Appalachian S ULM Troy Georgia St New Mex St Idaho San Jose St Boise St	76 77 87 8 88 93 t 94 100 118 121 124 125
34 35 36 37 38 39 40 41 42 43 44 45 46 47 48 50 51 52 53	Baylor West Virginia Nebraska Texas Tech NC State Wisconsin Michigan TCU Kentucky Georgia Tech Wash St Illinois Utah Vanderbilt Virginia Indiana Duke Maryland Kansas St USF	98 99 100 101 102 103 104 105 106 107 108 110 111 112 113 114 115 116	Connecticut New Mexico ULM Navy Rice Bowling Green Central Mich East Carolina Tulsa Kent St UNLV Army Nevada Colorado St Wyoming WKU Ball St Old Dominion Charlotte Utah St	2 3	3 4 5 6 7 8 9 10 11 12 Mar Fla La 1	Cincinnati UCF Temple Memphis SMU Tulane Houston Connecticu Navy East Caroli Tulsa Tulsa Tshall Atlantic	73 79 82	60 66 74 75 81 90 91 98 101 105	1 2 3 4	BYU Army Claba This is their finish in the Lifinished #3 ar the other 2 set Western Mich Toledo Miami, Oh N Illinois	69 109 2000 5th #1 7Y. They nd #5 in easons! 78 80 83 84	1 2 3 4 5 6 7 8 9 10 11	Arkansas St Louisiana Ga Southern South Alabama Texas St Appalachian S ULM Troy Georgia St New Mex St Idaho San Jose St Boise St San Diego St	76 77 87 a 88 93 t 94 100 118 121 124 125
34 35 36 37 38 39 40 41 42 43 44 45 46 47 48 49 50 51 52 53 54	Baylor West Virginia Nebraska Texas Tech NC State Wisconsin Michigan TCU Kentucky Georgia Tech Wash St Illinois Utah Vanderbilt Virginia Indiana Duke Maryland Kansas St USF Wake Forest	98 99 100 101 102 103 104 105 106 107 108 119 111 112 113 114 115 116 117	Connecticut New Mexico ULM Navy Rice Bowling Green Central Mich East Carolina Tulsa Kent St UNLV Army Nevada Colorado St Wyoming WKU Ball St Old Dominion Charlotte Utah St Troy	2 3 4	3 4 5 6 7 8 9 10 11 12 Mar Fla La T	Cincinnati UCF Temple Memphis SMU Tulane Houston Connecticu Navy East Caroli Tulsa Tulsa That antic Fech Ithern Miss	73 79 82 86	60 66 74 75 81 90 91 98 101 105	1 2 3 4 5	BYU Army Claba This is their finish in the Lifinished #3 at the other 2 set Western Mich Toledo Miami, Oh N Illinois Ohio	69 109 2000 5th #1 7Y. They nd #5 in easons! 78 80 83 84 96	1 2 3 4 5 6 7 8 9 10 11	Arkansas St Louisiana Ga Southern South Alabama Texas St Appalachian S ULM Troy Georgia St New Mex St Idaho San Jose St Boise St San Diego St Fresno St	76 77 87 a 88 93 t 94 100 118 121 124 125 65 68 70 85
34 35 36 37 38 39 40 41 42 43 44 45 46 47 48 49 50 51 52 53 54 55	Baylor West Virginia Nebraska Texas Tech NC State Wisconsin Michigan TCU Kentucky Georgia Tech Wash St Illinois Utah Vanderbilt Virginia Indiana Duke Maryland Kansas St USF Wake Forest Pittsburgh	98 99 100 101 102 103 104 105 106 107 108 109 110 111 112 113 114 115 116 117 118	Connecticut New Mexico ULM Navy Rice Bowling Green Central Mich East Carolina Tulsa Kent St UNLV Army Nevada Colorado St Wyoming WKU Ball St Old Dominion Charlotte Utah St Troy UMass	2 3 4 5	3 4 5 6 7 8 9 10 11 12 Mar Fla La T Sou Nor	Cincinnati UCF Temple Memphis SMU Tulane Houston Connecticu Navy East Caroli Tulsa rshall Atlantic Fech uthern Miss th Texas	73 79 82 86 89	60 66 74 75 81 90 91 98 101 105	1 2 3 4 5 6	BYU Army Claba This is their finish in the Lifinished #3 are the other 2 set Western Mich Toledo Miami, Oh N Illinois Ohio Bowling Green	69 109 2002 5th #1 7Y. They nd #5 in easons! 78 80 83 84 96 103	1 2 3 4 5 6 7 8 9 10 11	Arkansas St Louisiana Ga Southern South Alabama Texas St Appalachian S ULM Troy Georgia St New Mex St Idaho San Jose St Boise St San Diego St Fresno St New Mexico	76 77 87 a 88 93 t 94 100 118 121 124 125 65 68 70 85 99
34 35 36 37 38 39 40 41 42 43 44 45 46 47 48 49 50 51 52 53 54	Baylor West Virginia Nebraska Texas Tech NC State Wisconsin Michigan TCU Kentucky Georgia Tech Wash St Illinois Utah Vanderbilt Virginia Indiana Duke Maryland Kansas St USF Wake Forest	98 99 100 101 102 103 104 105 106 107 108 119 111 112 113 114 115 116 117	Connecticut New Mexico ULM Navy Rice Bowling Green Central Mich East Carolina Tulsa Kent St UNLV Army Nevada Colorado St Wyoming WKU Ball St Old Dominion Charlotte Utah St Troy	2 3 4 5 6	3 4 5 6 7 8 9 10 11 12 Mar Fla La T Sou Nor Mid	Cincinnati UCF Temple Memphis SMU Tulane Houston Connecticu Navy East Caroli Tulsa Tulsa The Atlantic Fech othern Miss th Texas dle Tenn	73 79 82 86 89 92	60 66 74 75 81 90 91 98 101 105	1 2 3 4 5 6 7	BYU Army Claba This is their finish in the L finished #3 and the other 2 set Western Mich Toledo Miami, Oh N Illinois Ohio Bowling Green Central Mich	69 109 5th #1 7Y. They nd #5 in easons! 78 80 83 84 96 103 104	1 2 3 4 5 6 7 8 9 10 11	Arkansas St Louisiana Ga Southern South Alabama Texas St Appalachian S ULM Troy Georgia St New Mex St Idaho San Jose St Boise St San Diego St Fresno St New Mexico UNLV	76 77 87 a 88 93 t 94 100 118 121 124 125 65 68 70 85 99 108
34 35 36 37 38 39 40 41 42 43 44 45 46 47 48 49 50 51 52 53 54 55 56 57 58	Baylor West Virginia Nebraska Texas Tech NC State Wisconsin Michigan TCU Kentucky Georgia Tech Wash St Illinois Utah Vanderbilt Virginia Indiana Duke Maryland Kansas St USF Wake Forest Pittsburgh Minnesota	98 99 100 101 102 103 104 105 106 107 108 110 111 112 113 114 115 116 117 118 119 120 121 122	Connecticut New Mexico ULM Navy Rice Bowling Green Central Mich East Carolina Tulsa Kent St UNLV Army Nevada Colorado St Wyoming WKU Ball St Old Dominion Charlotte Utah St Troy UMass Eastern Mich Georgia St Air Force	2 3 4 5 6 7	3 4 5 6 7 8 9 10 11 12 Mar Fla La T Sou Nor Mid- UTS	Cincinnati UCF Temple Memphis SMU Tulane Houston Connecticu Navy East Caroli Tulsa Tulsa Teshall Atlantic Tech tthern Miss th Texas dle Tenn SA	73 79 82 86 89 92 95	60 66 74 75 81 90 91 98 101 105	1 2 3 4 5 6 7 8	BYU Army Claba This is their finish in the Lifinished #3 ar the other 2 set Western Mich Toledo Miami, Oh N Illinois Ohio Bowling Green Central Mich Kent St	69 109 5th #1 7Y. They nd #5 in easons! 78 80 83 84 96 103 104 107	1 2 3 4 5 6 7 8 9 10 11 1 2 3 4 5 6 7	Arkansas St Louisiana Ga Southern South Alabama Texas St Appalachian S ULM Troy Georgia St New Mex St Idaho San Jose St Boise St San Diego St Fresno St New Mexico UNLV Nevada	76 77 87 a 88 93 t 94 100 118 121 124 125 65 68 70 85 99 108 110
34 35 36 37 38 39 40 41 42 43 44 45 46 47 48 49 50 51 52 56 57 58 59 59 59 59 59 59 59 59 59 59 59 59 59	Baylor West Virginia Nebraska Texas Tech NC State Wisconsin Michigan TCU Kentucky Georgia Tech Wash St Illinois Utah Vanderbilt Virginia Indiana Duke Maryland Kansas St USF Wake Forest Pittsburgh Minnesota Iowa St Bost College Northwestern	98 99 100 101 102 103 104 105 106 107 108 109 110 111 112 113 114 115 116 117 118 119 120 121 122 123	Connecticut New Mexico ULM Navy Rice Bowling Green Central Mich East Carolina Tulsa Kent St UNLV Army Nevada Colorado St Wyoming WKU Ball St Old Dominion Charlotte Utah St Troy UMass Eastern Mich Georgia St Air Force Hawaii	2 3 4 5 6 7 8	3 4 5 6 7 8 9 10 11 12 Mar Fla La T Sou Nor Mid- UTS FIU	Cincinnati UCF Temple Memphis SMU Tulane Houston Connecticu Navy East Caroli Tulsa Tshall Atlantic Tech othern Miss th Texas dle Tenn SA	73 79 82 86 89 92 95 97	60 66 74 75 81 90 91 98 101 105	1 2 3 4 5 6 7 8 9	BYU Army Claba This is their finish in the Lifinished #3 are the other 2 set	69 109 5th #1 7Y. They nd #5 in easons! 78 80 83 84 96 103 104 107 114	1 2 3 4 5 6 7 8 9 10 11 1 2 3 4 5 6 7 8	Arkansas St Louisiana Ga Southern South Alabama Texas St Appalachian S ULM Troy Georgia St New Mex St Idaho San Jose St Boise St San Diego St Fresno St New Mexico UNLV Nevada Colorado St	76 77 87 a 88 93 t 94 100 118 121 124 125 65 68 70 85 99 108 110 111
34 35 36 37 38 39 40 41 42 43 44 45 46 47 48 49 50 51 52 55 56 57 58 59 60 60 60 60 60 60 60 60 60 60 60 60 60	Baylor West Virginia Nebraska Texas Tech NC State Wisconsin Michigan TCU Kentucky Georgia Tech Wash St Illinois Utah Vanderbilt Virginia Indiana Duke Maryland Kansas St USF Wake Forest Pittsburgh Minnesota Iowa St Bost College Northwestern Cincinnati	98 99 100 101 102 103 104 105 106 107 108 109 110 111 112 113 114 115 116 117 118 119 120 121 122 123 124	Connecticut New Mexico ULM Navy Rice Bowling Green Central Mich East Carolina Tulsa Kent St UNLV Army Nevada Colorado St Wyoming WKU Ball St Old Dominion Charlotte Utah St Troy UMass Eastern Mich Georgia St Air Force Hawaii New Mex St	2 3 4 5 6 7 8 9	3 4 5 6 7 8 9 10 11 12 Mar Fla La T Sou Nor Mid- UTS FIU Rice	Cincinnati UCF Temple Memphis SMU Tulane Houston Connecticu Navy East Caroli Tulsa Tulsa Tulsa Therm Miss th Texas dle Tenn SA	73 79 82 86 89 92 95 97 102	60 66 74 75 81 90 91 98 101 105	1 2 3 4 5 6 7 8 9 10	BYU Army Clabo This is their finish in the Lifinished #3 are the other 2 set	69 109 5th #1 7Y. They nd #5 in easons! 78 80 83 84 96 103 104 107 114 119	1 2 3 4 5 6 7 8 9 10 11 1 2 3 4 5 6 7 8 9	Arkansas St Louisiana Ga Southern South Alabama Texas St Appalachian S ULM Troy Georgia St New Mex St Idaho San Jose St Boise St San Diego St Fresno St New Mexico UNLV Nevada Colorado St Wyoming	76 77 87 a 88 93 t 94 100 118 121 124 125 65 68 70 85 99 108 110
34 35 36 37 38 39 40 41 42 43 44 45 46 47 48 49 50 51 55 55 56 57 56 56 56 56 56 56 56 56 56 56 56 56 56	Baylor West Virginia Nebraska Texas Tech NC State Wisconsin Michigan TCU Kentucky Georgia Tech Wash St Illinois Utah Vanderbilt Virginia Indiana Duke Maryland Kansas St USF Wake Forest Pittsburgh Minnesota Iowa St Bost College Northwestern Cincinnati Syracuse	98 99 100 101 102 103 104 105 106 107 108 109 110 111 112 113 114 115 116 117 120 121 122 123 124 125	Connecticut New Mexico ULM Navy Rice Bowling Green Central Mich East Carolina Tulsa Kent St UNLV Army Nevada Colorado St Wyoming WKU Ball St Old Dominion Charlotte Utah St Troy UMass Eastern Mich Georgia St Air Force Hawaii New Mex St Idaho	2 3 4 5 6 7 8 9 10	3 4 5 6 7 8 9 10 11 12 Mar Fla La T Sou Nor Mid UTS FIU Rice WK	Cincinnati UCF Temple Memphis SMU Tulane Houston Connecticu Navy East Caroli Tulsa shall Atlantic Fech Ithern Miss th Texas dle Tenn SA e U	73 79 82 86 89 92 95 97 102 113	60 66 74 75 81 90 91 98 101 105	1 2 3 4 5 6 7 8 9 10 11	BYU Army Claba This is their finish in the Lifinished #3 and the other 2 set	69 109 5th #1 7Y. They nd #5 in easons! 78 80 83 84 96 103 104 107 114 119 120	1 2 3 4 5 6 7 8 9 10 11 1 1 2 3 4 5 6 7 8 9 10	Arkansas St Louisiana Ga Southern South Alabama Texas St Appalachian S ULM Troy Georgia St New Mex St Idaho San Jose St Boise St San Diego St Fresno St New Mexico UNLV Nevada Colorado St Wyoming Utah St	76 77 87 8 88 93 t 94 100 118 121 124 125 65 68 70 85 99 108 110 111 111
34 35 36 37 38 39 40 41 42 43 44 45 46 47 48 49 50 51 52 55 56 57 56 56 56 56 56 56 56 56 56 56 56 56 56	Baylor West Virginia Nebraska Texas Tech NC State Wisconsin Michigan TCU Kentucky Georgia Tech Wash St Illinois Utah Vanderbilt Virginia Indiana Duke Maryland Kansas St USF Wake Forest Pittsburgh Minnesota Iowa St Bost College Northwestern Cincinnati Syracuse Purdue	98 99 100 101 102 103 104 105 106 107 108 110 111 112 113 114 115 116 117 121 122 123 124 125 126	Connecticut New Mexico ULM Navy Rice Bowling Green Central Mich East Carolina Tulsa Kent St UNLV Army Nevada Colorado St Wyoming WKU Ball St Old Dominion Charlotte Utah St Troy UMass Eastern Mich Georgia St Air Force Hawaii New Mex St Idaho Buffalo	2 3 4 5 6 7 8 9	3 4 5 6 7 8 9 10 11 12 Mar Fla 1 Sou Nor Mid UTS FIU Rice WK Old	Cincinnati UCF Temple Memphis SMU Tulane Houston Connecticu Navy East Caroli Tulsa Tulsa Tulsa Therm Miss th Texas dle Tenn SA	73 79 82 86 89 92 95 97 102	60 66 74 75 81 90 91 98 101 105	1 2 3 4 5 6 7 8 9 10 11 12	BYU Army Claba This is their finish in the Lifinished #3 are the other 2 set	69 109 5th #1 7Y. They nd #5 in easons! 78 80 83 84 96 103 104 107 114 119 120 126	1 2 3 4 5 6 7 8 9 10 11 1 1 2 3 4 5 6 7 8 9 10 11	Arkansas St Louisiana Ga Southern South Alabama Texas St Appalachian S ULM Troy Georgia St New Mex St Idaho San Jose St Boise St San Diego St Fresno St New Mexico UNLV Nevada Colorado St Wyoming Utah St Air Force	76 77 87 a 88 93 t 94 100 118 121 124 125 65 68 70 85 99 108 110 111 112 117
34 35 36 37 38 39 40 41 42 43 44 45 46 47 48 49 50 51 55 55 56 57 56 56 56 56 56 56 56 56 56 56 56 56 56	Baylor West Virginia Nebraska Texas Tech NC State Wisconsin Michigan TCU Kentucky Georgia Tech Wash St Illinois Utah Vanderbilt Virginia Indiana Duke Maryland Kansas St USF Wake Forest Pittsburgh Minnesota Iowa St Bost College Northwestern Cincinnati Syracuse	98 99 100 101 102 103 104 105 106 107 108 109 110 111 112 113 114 115 116 117 120 121 122 123 124 125	Connecticut New Mexico ULM Navy Rice Bowling Green Central Mich East Carolina Tulsa Kent St UNLV Army Nevada Colorado St Wyoming WKU Ball St Old Dominion Charlotte Utah St Troy UMass Eastern Mich Georgia St Air Force Hawaii New Mex St Idaho	2 3 4 5 6 7 8 9 10	3 4 5 6 7 8 9 10 11 12 Mar Fla 1 Sou Nor Mid UTS FIU Rice WK Old	Cincinnati UCF Temple Memphis SMU Tulane Houston Connecticu Navy East Caroli Tulsa Tulsa Tech Inthern Miss Inthe Texas Inthe	73 79 82 86 89 92 95 97 102 113 115	60 66 74 75 81 90 91 98 101 105	1 2 3 4 5 6 7 8 9 10 11	BYU Army Claba This is their finish in the Lifinished #3 and the other 2 set	69 109 5th #1 7Y. They nd #5 in easons! 78 80 83 84 96 103 104 107 114 119 120	1 2 3 4 5 6 7 8 9 10 11 1 1 2 3 4 5 6 7 8 9 10 11	Arkansas St Louisiana Ga Southern South Alabama Texas St Appalachian S ULM Troy Georgia St New Mex St Idaho San Jose St Boise St San Diego St Fresno St New Mexico UNLV Nevada Colorado St Wyoming Utah St Air Force	76 77 87 a 88 93 t 94 100 118 121 124 125 65 68 70 85 99 108 110 111 112 117 122

PHIL STEELE'S 2014 POSTSEASON ALL-SEC TEAM bold players are returning

SEC - East Missouri Georgia Florida Tennessee South Carolina Kentucky Vanderbilt	W-L 7-1 6-2 4-4 3-5 3-5 2-6 0-8	PF 191 310 199 204 272 183 102	PA 153 195 206 217 294 300 283	W-L 11-3 10-3 7-5 7-6 7-6 5-7 3-9	PF 389 537 363 376 424 350 206	PA 295 269 253 315 395 375 399	STRK W1 W1 W1 W2 W1 L6 L3
SEC - West Alabama Mississippi State Ole Miss Auburn LSU Texas A&M Arkansas	W-L	PF	PA	W-L	PF	PA	STRK
	7-1	266	154	12-2	517	258	L1
	6-2	270	180	10-3	480	282	L2
	5-3	202	135	9-4	368	208	L1
	4-4	275	262	8-5	461	347	L2
	4-4	153	166	8-5	359	228	L1
	3-5	223	293	8-5	458	365	W1
	2-6	165	177	7-6	415	250	W1



3rd TEAM

Nick Marshall, Auburn

Travin Dural, LSU

Alex Collins, Arkansas

Jimmie Hunt, Missouri

Max Garcia, Florida

Greg Pyke, Georgia

Brev Cook, Arkansas

Mitch Morse, Missouri

Darius Philon, Arkansas

Danielle Hunter, LSU

Robert Nkemdiche, Ole Miss

Kentrell Brothers, Missouri

Curt Maggitt, Tennessee

Jordan Jenkins, Georgia

Cameron Sutton, Tennessee

Josh Forrest, Kentucky

Cyrus Jones, Alabama

Ronald Martin, LSU **Tony Conner, Ole Miss**

A'Shawn Robinson, Alabama

3rd TEAM

Jonathan Williams, Arkansas

Demarcus Robinson, Florida

Steven Scheu, Vanderbilt

Denver Kirkland, Arkansas

OFFENSE -

1st TEAM

QB Dak Prescott, Mississippi St

RB Nick Chubb, Georgia

RB Cameron Artis-Payne, Auburn

WR Amari Cooper, Alabama

WR Pharoh Cooper, South Carolina

WR Bud Sasser, Missouri

TE Evan Engram, Ole Miss

Reese Dismukes, Auburn C

OI AJ Cann. South Carolina

OL Arie Kouandjio, Alabama

OL Ben Beckwith, Mississippi St

OL La'el Collins, LSU

1st TEAM

DL Shane Ray, Missouri

DL Dante Fowler, Florida

DL Bud Dupree, Kentucky

DL Preston Smith, Mississippi St

Benardrick McKinney, Mississippi St LB

Martrell Spaight, Arkansas LB

LB Reggie Ragland, Alabama

Amarlo Herrera, Georgia LB

DB Senguez Golson, Ole Miss

DB Vernon Hargreaves, Florida

DB Landon Collins, Alabama

DB Cody Prewitt, Ole Miss

2nd TEAM

Blake Sims, Alabama Josh Robinson, Mississippi St

TJ Yeldon, Alabama

Josh Reynolds, Texas A&M

Sammie Coates, Auburn

D'haquille Williams, Auburn

Hunter Henry, Arkansas

David Andrews, Georgia

Cedric Ogbuehi, Texas A&M

Vadal Alexander, LSU

Laremy Tunsil, Ole Miss

– DEFENSE –

Myles Garrett, Texas A&M

Trey Flowers, Arkansas

Derek Barnett, Tennessee

Markus Golden, Missouri

Ramik Wilson, Georgia

Antonio Morrison, Florida

Damian Swann, Georgia

Jamie Keehn, LSU

Christion Jones, Alabama

Andre Debose, Florida

SPECIAL TEAMS -

1st TEAM 2nd TEAM

Κ **Austin MacGinnis, Kentucky**

Ρ JK Scott, Alabama

KR Marcus Murphy, Missouri

PR Quan Bray, Auburn

Austin Shepherd, Alabama

2nd TEAM

Trey DePriest, Alabama

Kwon Alexander, LSU

Braylon Webb, Missouri

Jonathan Jones, Auburn

Jonathon Mincy, Auburn

Elliott Fry, South Carolina Drew Kaser, Texas A&M Darrius Sims, Vanderbilt Isaiah McKenzie, Georgia

3rd TEAM Josh Lambo, Texas A&M

The SEC 2015 Schedules

Alabama Crimson Tide
S 5 Wisconsin
S 12 Middle Tenn
S 19 Ole Miss
S 26 ULM
O 3 @ Georgia
O 10 Arkansas
O 17 @ Texas A&M
O 24 Tennessee
O 31 BYE
N 7 LSU
N 14 @ MissSt
N 21 CharSouthern
N 28 @ Auburn

Georgia Bulldogs

S 5 ULM S 12 @ Vanderbilt S 19 So Carolina S 26 Southern U O₃ Alabama O 10 @ Tennessee O 17 Missouri O 24 BYE O 31 @ Florida N 7 Kentucky N 14 @ Auburn N 21 GaSouthern N 28 @ Georgia Tech

Missouri Tigers S 5 SE Missouri St S 12 @ Arkansas St S 19 Connecticut S 26 @ Kentucky O 3 So Carolina O 10 Florida O 17 @ Georgia O 24 @ Vanderbilt O 31 BYE N 5 MissSt N 14 BYU N 21 Tennessee N 28 @ Arkansas

Texas A&M Aggies S 5 Arizona St

S 12 BallSt S 19 Nevada S 26 @ Arkansas O 3 MissSt O 10 BYE O 17 Alabama O 24 @ Ole Miss O 31 So Carolina N 7 Auburn N 14 Western Carolina N 21 @ Vanderbilt N 28 @ LSU

Arkansas Razorbacks

S 5 UTEP S 12 Toledo S 19 Texas Tech S 26 Texas A&M O 3 @ Tennessee O 10 @ Alabama **O 17 BYE** O 24 Auburn O 31 UT Martin N 7 @ Ole Miss N 14 @ LSU N 21 MissSt N 28 Missouri

Kentucky Wildcats

S 5 Louisiana S 12 @ So Carolina S 19 Florida S 26 Missouri O 3 Eastern Ky **O 10 BYE** O 15 Auburn O 24 @ MissSt O 31 Tennessee N 7 @ Georgia N 14 @ Vanderbilt N 21 Charlotte N 28 Louisville

Ole Miss Rebels

S 5 UT Martin S 12 Fresno St S 19 @ Alabama S 26 Vanderbilt O3 @ Florida O 10 New Mexico St O 17 @ Memphis O 24 Texas A&M O 31 @ Auburn N 7 Arkansas N 14 BYE N 21 LSU N 28 @ MissSt

Vanderbilt Commodores

S 5 WKU S 12 Georgia S 19 Austin Peay S 26 @ Ole Miss O 3 @ Middle Tenn **O 10 BYE** O 17 @ So Carolina O 24 Missouri O 31 @ Houston N 7 @ Florida N 14 Kentucky N 21 Texas A&M N 28 @ Tennessee

Auburn Tigers S 5 Louisville S 12 Jacksonville St S 19 @ LSU S 26 MissSt O 3 San Jose St O 10 BYE O 15 @ Kentucky O 24 @ Arkansas O 31 Ole Miss N 7 @ Texas A&M N 14 Georgia N 21 Idaho

LSU Tigers

N 28 Alabama

S 5 McNeese St S 12 @ MissSt S 19 Auburn S 26 @ Syracuse O 3 Eastern Mich O 10 @ So Carolina O 17 Florida **O 24 WKU O 31 BYE** N 7 @ Alabama N 14 Arkansas N 21 @ Ole Miss N 28 Texas A&M

South Carolina Gamecocks

S 3 @ North Carolina S 12 Kentucky S 19 @ Georgia **S 26 UCF** O 3 @ Missouri O 10 LSU O 17 Vanderbilt **O 24 BYE** O 31 @ Texas A&M N 7 @ Tennessee N 14 Florida N 21 Citadel N 28 Clemson

Florida Gators

S 5 New Mexico St S 12 East Carolina S 19 @ Kentucky S 26 Tennessee O 3 Ole Miss O 10 @ Missouri O 17 @ LSU **O 24 BYE** O 31 Georgia N 7 Vanderbilt N 14 @ So Carolina N 21 Fla Atlantic N 28 Florida St

Mississippi St Bulldogs

S 5 @ Southern Miss S 12 LSU S 19 Northwestern St S 26 @ Auburn O 3 @ Texas A&M O 10 Trov O 17 Louisiana Tech O 24 Kentucky **O 31 BYE** N 5 @ Missouri N 14 Alabama N 21 @ Arkansas N 28 Ole Miss

Tennessee Volunteers

S 5 Bowling Green

S 12 Oklahoma S 19 Western Carolina S 26 @ Florida O₃ Arkansas O 10 Georgia **O 17 BYE** O 24 @ Alabama O 31 @ Kentucky N 7 So Carolina N 14 North Texas N 21 @ Missouri N 28 Vanderbilt



PHIL STEELE'S 2014 POSTSEASON ALL-BIG TEN TEAM bold players are returning

Big Ten - East Ohio St Michigan St Maryland Rutgers Michigan Penn State Indiana Big Ten - West Wisconsin Minnesota Nebraska Iowa Illinois Northwestern	W-L 8-0 7-1 4-4 3-5 3-5 2-6 1-7 W-L 7-1 5-3 4-4 3-5 3-5	PF 358 316 202 166 155 112 151 PF 294 244 267 250 188 170	PA 195 158 263 278 188 165 288 PA 143 200 217 212 277 201	W-L 14-1 11-2 7-6 8-5 5-7 7-6 4-8 W-L 11-3 8-5 9-4 7-6 6-7 5-7	PF 672 559 370 347 251 268 301 PF 484 369 491 367 337 276	PA 330 280 392 392 269 242 394 PA 291 314 343 333 442 302	STRK W13 W4 L2 W2 L2 W1 W1 STRK W1 L2 L1 L3 L1 L1
Northwestern	3-5	170	201	5-7	276	302	L1
Purdue	1-7	177	265	3-9	286	380	L6

· OFFENSE ---

1st TEAM

QB JT Barrett, Ohio St

RB* Melvin Gordon, Wisconsin RB Tevin Coleman, Indiana

WR Tony Lippett, Michigan St

WR Leonte Carroo, Rutgers WR Devin Smith, Ohio St

TE Maxx Williams, Minnesota C

Jack Allen, Michigan St

OL Brandon Scherff, Iowa OL Pat Elflein, Ohio St

OL Kyle Costigan, Wisconsin

OL Rob Havenstein, Wisconsin

1st TEAM

Joey Bosa, Ohio St DL DL

Shilique Calhoun, Michigan St

Randy Gregory, Nebraska DL

Anthony Zettel, Penn St DL

LB Mike Hull, Penn St

LB Jake Ryan, Michigan

Derek Landisch, Wisconsin LB

Damien Wilson, Minnesota LB

DB Kurtis Drummond, Michigan St

William Likely, Maryland DB

DB Trae Waynes, Michigan St

DB Michael Caputo, Wisconsin

1st TEAM

Brad Craddock, Maryland Κ Peter Mortell, Minnesota Ρ **Janarion Grant, Rutgers** KR

De'Mornay Pierson-El, Nebraska PR

2nd TEAM

Connor Cook, Michigan St **Ezekiel Elliott. Ohio St**

Ameer Abdullah, Nebraska Kenny Bell, Nebraska

DaeSean Hamilton, Penn St

Mike Dudek, Illinois

Josiah Price, Michigan St Dan Voltz, Wisconsin Zac Epping, Minnesota

Travis Jackson, Michigan St Jack Conklin, Michigan St Taylor Decker, Ohio St

- DEFENSE ---

2nd TEAM

Carl Davis, Iowa Louis Trinca-Pasat, Iowa

Maliek Collins, Nebraska

Michael Bennett, Ohio St

Quinton Alston, Iowa

Taiwan Jones, Michigan St

Joshua Perry, Ohio St Vince Biegel, Wisconsin

Briean Boddy-Calhoun, Minnesota Frankie Williams, Purdue

Eric Murray, Minnesota

SPECIAL TEAMS -

Nate Gerry, Nebraska

Doran Grant, Ohio St

2nd TEAM

Sam Ficken, Penn St Justin DuVernois, Illinois **RJ Shelton, Michigan St** Jalin Marshall, Ohio St

3rd TEAM

Justin Jackson*, Northwestern Jeremy Langford, Mich St David Cobb, Minnesota Stefon Diggs, Maryland Devin Funchess, Michigan Shane Wynn, Indiana Jeff Heuerman, Ohio St Brandon Vitabile, Northwestern Kaleb Johnson, Rutgers Jake Cotton, Nebraska Austin Blythe, Iowa Collin Rahrig, Indiana

3rd TEAM

Andre Monroe, Maryland **Darius Hamilton, Rutgers Drew Ott, Iowa** Deion Barnes, Penn St Mason Monheim, Illinois Zaire Anderson, Nebraska Cole Farrand, Maryland Marcus Trotter, Wisconsin Landon Feichter, Purdue Jordan Lucas, Penn St Nick VanHoose, Northwestern

3rd TEAM

Rafael Gaglianone, Wisconsin Cameron Johnston, Ohio St Jalen Myrick, Minnesota Kenzel Doe, Wisconsin

The Big Ten Conference 2015 Schedules

Illinois Fighting Illini
S 4 Kent St
S 12 Western Ill
S 19 @ North Carolina
S 26 Middle Tenn
O 3 Nebraska
O 10 @ Iowa
O 17 BYE
O 24 Wisconsin
O 31 @ Penn St
N 7 @ Purdue
N 14 OhioSt
N 21 @ Minnesota
N 28 Northwestern

Michigan Wolverines S 3 @ Utah S 12 Oregon St S 19 UNLV S 26 BYU O 3 @ Maryland O 10 Northwestern O 17 Michigan St O 24 BYE O 31 @ Minnesota N 7 Rutgers N 14 @ Indiana N 21 @ Penn St

N 28 OhioSt
Northwestern Wildcats
S 5 Stanford
S 12 Eastern Ill
S 19 @ Duke
S 26 BallSt
O 3 Minnesota
O 10 @ Michigan
O 17 Iowa
O 24 @ Nebraska
O 31 BYE
N 7 Penn St
N 14 Purdue
N 21 @ Wisconsin
N 28 @ Illinois
DutaoroCoorlot Vnighto

RutgersScarlet Knights
S 5 Norfolk St
S 12 Washington St
S 19 @ Penn St
S 26 Kansas
O 3 BYE
O 10 Michigan St
O 17 @ Indiana
O 24 OhioSt
O 31 @ Wisconsin
N 7 @ Michigan
N 14 Nebraska
N 21 @ Army
N 28 Maryland

Ir	ıdi	ana Hoosiers
	_	Southern Ill
S	12	FIU
_		WKU
S	26	@ Wake Fore
n	3	Object

O 5 Omost
O 10 @ Penn St
O 17 Rutgers
O 24 @ Michigan St
O 31 BYE
N 7 Iowa
N 14 Michigan
N 21 @ Maryland
N 28 @ Purdue

Michigan St Spartans
S 4 @ Western Mich
S 12 Oregon
S 19 Air Force
S 26 Central Mich
O 3 Purdue
O 10 @ Rutgers
O 17 @ Michigan
O 24 Indiana
O 31 BYE
N 7 @ Nebraska
N 14 Maryland
N 21 @ Ohio St
N 28 Penn St

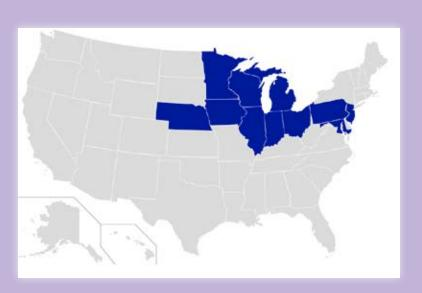
N 28 Penn St
Ohio St Buckeyes
S 7 @ Virginia Tech
S 12 Hawaii
S 19 Northern Ill
S 26 Western Mich
O 3 @ Indiana
O 10 Maryland
O 17 Penn St
O 24 @ Rutgers
O 31 BYE
N 7 Minnesota
N 14 @ Illinois
N 21 Michigan St
N 28 @ Michigan

Wisconsin Badgers
S 5 @ Alabama
S 12 Miami, Oh
S 19 Troy
S 26 Hawaii
O 3 Iowa
O 10 @ Nebraska
O 17 Purdue
O 24 @ Illinois
O 31 Rutgers
N 7 @ Maryland
N 14 BYE
N 21 Northwestern
N 28 @ Minnesota

lowa Hawkeyes	Maryland Terrapins
S 5 Illinois St	S 5 Richmond
S 12 @ Iowa St	S 12 Bowling Green
S 19 Pittsburgh	S 19 USF
S 26 North Texas	S 26 @ West Virginia
O 3 @ Wisconsin	O 3 Michigan
O 10 Illinois	O 10 @ Ohio St
O 17 @ Northwestern	O 17 BYE
O 24 BYE	O 24 Penn St
O 31 Maryland	O 31 @ Iowa
N 7 @ Indiana	N 7 Wisconsin
N 14 Minnesota	N 14 @ Michigan St
N 21 Purdue	N 21 Indiana
N 27 @ Nebraska	N 28 @ Rutgers
Minnesota Golden Gophers	Nebraska Cornhuskers

Minnesota Golden Gophers	Nebraska Cornhusi
S 3 TCU	S 5 BYU
S 12 @ Colorado St	S 12 South Alabama
S 19 Kent St	S 19 @ Miami, Fl
S 26 Ohio U	S 26 Southern Miss
O 3 @ Northwestern	O 3 @ Illinois
O 10 @ Purdue	O 10 Wisconsin
O 17 Nebraska	O 17 @ Minnesota
O 24 BYE	O 24 Northwestern
O 31 Michigan	O 31 @ Purdue
N 7 @ Ohio St	N 7 Michigan St
N 14 @ Iowa	N 14 @ Rutgers
N 21 Illinois	N 21 BYE
N 28 Wisconsin	N 27 Iowa
.	

1 20 Wisconsin	1(2/ 10Wa
Penn St Nittany Lions	Purdue Boilermakers
S 5 @ Temple	S 5 @ Marshall
S 12 Buffalo	S 12 Indiana St
S 19 Rutgers	S 19 Virginia Tech
S 26 San Diego St	S 26 Bowling Green
O 3 Army	O 3 @ Michigan St
O 10 Indiana	O 10 Minnesota
O 17 @ Ohio St	O 17 @ Wisconsin
O 24 @ Maryland	O 24 BYE
O 31 Illinois	O 31 Nebraska
N 7 @ Northwestern	N 7 Illinois
N 14 BYE	N 14 @ Northwestern
N 21 Michigan	N 21 @ Iowa
N 28 @ Michigan St	N 28 Indiana



PHIL STEELE'S 2014 POSTSEASON ALL-ACC TEAM bold players are returning

ACC - Atlantic Florida St Clemson Louisville Boston College North Carolina State Wake Forest Syracuse	W-L 8-0 6-2 5-3 4-4 3-5 1-7	PF 286 204 216 183 197 97 103	PA 175 142 154 174 250 236 198	W-L 13-1 10-3 9-4 7-6 8-5 3-9 3-9	PF 472 401 405 341 392 178 205	PA 358 217 283 277 351 317 292	STRK L1 W3 L1 L1 W3 L1 L5
ACC - Coastal Georgia Tech Duke North Carolina Pittsburgh Virginia Tech Miami (FL) Virginia	W-L 6-2 5-3 4-4 4-4 3-5 3-5 3-5	PF 298 216 240 246 155 191 167	PA 187 201 291 237 170 190 194	W-L 11-3 9-4 6-7 6-7 7-6 6-7 5-7	PF 530 421 432 414 313 380 310	PA 360 283 507 342 262 316 289	STRK W1 L1 L2 L1 W2 L4 L1



1st TEAM

QB Jameis Winston, Florida St

RB James Conner, Pitt

RB Duke Johnson, Miami

WR Rashad Greene, Florida St

WR Jamison Crowder, Duke

WR Tyler Boyd, Pitt

TE Nick O'Leary, Florida St

OL Shaquille Mason, Georgia Tech

OL Laken Tomlinson, Duke

OL Tre' Jackson, Florida St

OL TJ Clemmings, Pitt

OL Cameron Erving, Florida St

1st TEAM

DL Vic Beasley, Clemson

DL Grady Jarrett, Clemson

DL Eddie Goldman, Florida St

DL Mario Edwards, Florida St

LB Denzel Perryman, Miami

LB Stephone Anthony, Clemson

LB Lorenzo Mauldin, Louisville

LB David Helton, Duke

DB Kendall Fuller, Virginia Tech

DB Jeremy Cash, Duke

DB Gerod Holliman, Louisville

DB Jalen Ramsey, Florida St

— OFFENSE — 2nd TEAM

Justin Thomas, Georgia Tech Dalvin Cook, Florida St

Zach Laskey, Georgia Tech DeVante Parker, Louisville

Phillip Dorsett, Miami

DeAndre Smelter, Georgia Tech

Clive Walford, Miami

Shane McDermott, Miami

Andy Gallik, Boston College Matt Rotheram, Pitt

Ereck Flowers, Miami

Jamon Brown, Louisville

– DEFENSE —

2nd TEAM

Dadi Nicolas, Virginia Tech Adam Gotsis, Georgia Tech

Corey Marshall, Virginia Tech

Eli Harold, Virginia

Terrance Smith, Florida St

Henry Coley, Virginia

Max Valles, Virginia

Quayshawn Nealy, Georgia Tech

PJ Williams, Florida St

Kevin Johnson, Wake Forest

Quin Blanding, Virginia

Garry Peters, Clemson

– SPECIAL TEAMS —

2nd TEAM

lan Frye, Virginia Wil Baumann, NC State

DeVon Edwards, Duke

Tyler Boyd, Pitt

3rd TEAM

Marquise Williams, N Carolina Kevin Parks, Virginia Shadrach Thornton, NC St Mike Williams, Clemson Artavis Scott, Clemson Ryan Switzer, N Carolina Bucky Hodges, Va Tech Matt Skura, Duke Bobby Vardaro, Boston College

Josue Matias, Florida St **Landon Turner, N Carolina** Sean Hickey, Syracuse

3rd TEAM

Sheldon Rankins, Louisville Ken Ekanem, Virginia Tech Connor Wujciak, Boston College Anthony Chickillo, Miami Josh Keyes, Boston College Reggie Northrup, Florida St Cameron Lynch, Syracuse Brandon Chubb, Wake Forest Ronald Darby, Florida St Maurice Canady, Virginia Jamal Golden, Ga Tech Anthony Harris, Virginia

3rd TEAM

Ross Martin, Duke Justin Vogel, Miami Myles Willis, Boston College Rashad Greene, Florida St

1st TEAM

Roberto Aguayo, Florida St P Alex Kinal, Wake Forest

KR Darius Jennings, Virginia

PR Jamison Crowder, Duke

The ACC 2015 Schedules

Boston College Eagles
S 5 Maine
S 12 Howard
S 18 Florida St
S 26 Northern Ill
O 3 @ Duke
O 10 Wake Forest
O 17 @ Clemson
O 24 @ Louisville
O 31 Virginia Tech
N 7 NC St
N 14 BYE
N 21 Notre Dame
N 28 @ Syracuse
- ·

Georgia Tech Yellow Jackets S 3 AlcornSt

S 12 Tulane S 19 @ Notre Dame S 26 @ Duke O 3 North Carolina O 10 @ Clemson O 17 Pittsburgh O 24 Florida Št O 31 @ Virginia N 7 BYE

N 12 Virginia Tech N 21 @ Miami, Fl N 28 Georgia

North Carolina Tar Heels Pittsburgh Panthers

S 3 So Carolina S 12 NC A&T S 19 Illinois S 26 Delaware O 3 @ Georgia Tech O 10 BYE O 17 Wake Forest O 24 Virginia O 29 @ Pittsburgh N 7 Duke N 14 Miami, Fl N 21 @ Virginia Tech N 28 @ NC St

Virginia Tech Hokies

S 7 OhioSt S 12 Furman S 19 @ Purdue S 26 @ East Carolina O 3 Pittsburgh O 9 NC St O 17 @ Miami, Fl

O 31 @ Boston College N 7 BYE

O 24 Duke

N 12 @ Georgia Tech N 21 North Carolina

N 28 @ Virginia

Clemson Tigers

S 5 WOord S 12 Appalachian St S 17 @ Louisville S 26 BYE

O 3 Notre Dame O 10 Georgia Tech O 17 Boston College O 24 @ Miami, Fl O 31 @ NC St N 7 Florida St

N 14 @ Syracuse N 21 Wake Forest N 28 @ So Carolina

Louisville Cardinals

S 5 @ Auburn S 12 Houston S 17 Clemson S 26 Samford 03 @ NC St **O 10 BYE**

O 17 @ Florida St O 24 Boston College O 30 @ Wake Forest N 7 Syracuse N 14 Virginia

N 21 @ Pittsburgh N 28 @ Kentucky

S 5 Youngstown St S 12 @ Akron S 19 @ Iowa S 26 BYE O 3 @ Virginia Tech O 10 Virginia O 17 @ Georgia Tech O 24 @ Syracuse O 29 North Carolina

N 7 Notre Dame N 14 @ Duke N 21 Louisville N 28 Miami, Fl

Duke Blue Devils

S 3 @ Tulane S 12 NC Central S 19 Northwestern S 26 Georgia Tech O 3 Boston College O 10 @ Army **O 17 BYE** O 24 @ Virginia Tech O 31 Miami, Fl N 7 @ North Carolina

N 14 Pittsburgh N 21 @ Virginia N 28 @ Wake Forest

Miami. FI Hurricanes

S 5 Beth-Cookman S 12 @ Fla Atlantic S 19 Nebraska S 26 BYE O 1 @ Cincinnati O 10 @ Florida St O 17 Virginia Tech O 24 Clemson O 31 @ Duke N 7 Virginia N 14 @ North Carolina N 21 Georgia Tech N 28 @ Pittsburgh

Syracuse Orange

S 5 Rhode Island S 12 Wake Forest S 19 Central Mich S 26 LSU O₃ BYE O 10 @ USF O 17 @ Virginia O 24 Pittsburgh O 31 @ Florida St N 7 @ Louisville N 14 Clemson

N 21 @ NC St N 28 Boston College

Florida St Seminoles

S 5 TexasSt **S 12 USF** S 18 @ Boston College **S 26 BYE** O 3 @ Wake Forest O 10 Miami, Fl O 17 Louisville O 24 @ Georgia Tech O 31 Syracuse N 7 @ Clemson N 14 NC St N 21 Chattanooga N 28 @ Florida

NC St Wolfpack S 5 Troy S 12 Eastern Ky S 19 @ Old Dominion S 26 @ S Alabama O 3 Louisville O 9 @ Virginia Tech **O 17 BYE** O 24 @ Wake Forest O 31 Clemson N 7 @ Boston College N 14 @ Florida St N 21 Syracuse N 28 North Carolina

Virginia Cavaliers

S 5 @ UCLA S 12 Notre Dame S 19 William & Mary S 25 BoiseSt O₃ BYE O 10 @ Pittsburgh O 17 Syracuse O 24 @ North Carolina O 31 Georgia Tech N 7 @ Miami, Fl N 14 @ Louisville N 21 Duke

N 28 Virginia Tech

Wake Forest Demon Deacons

S3 Elon S 12 @ Syracuse S 19 @ Army S 26 Indiana O 3 Florida St O 10 @ Boston College O 17 @ North Carolina O 24 NC St O 30 Louisville N 7 BYE N 14 @ Notre Dame N 21 @ Clemson N 28 Duke



PHIL STEELE'S 2014 POSTSEASON ALL-PAC-12 TEAM

bold players are returning

Pac 12 - North Oregon Stanford Washington California Washington State Oregon State	W-L 8-1 5-4 4-5 3-6 2-7 2-7	PF 395 214 236 338 272 213	PA 225 175 216 397 377 328	W-L 13-2 8-5 8-6 5-7 3-9 5-7	PF 681 353 423 459 382 308	PA 354 213 347 477 463 379	STRK L1 W3 L1 L3 L2 L2
Pac 12 - South Arizona UCLA Arizona State USC Utah Colorado	W-L 7-2 6-3 6-3 6-3 5-4 0-9	PF 321 305 286 289 221 263	PA 242 258 264 221 263 387	W-L 10-4 10-3 10-3 9-4 9-4 2-10	PF 483 435 480 466 407 342	PA 395 365 363 327 324 468	STRK L2 W1 W1 W2 W2 L8



1st TEAM

QB Marcus Mariota, Oregon

RB Royce Freeman, Oregon

RB Devontae Booker, Utah

WR Nelson Agholor, USC

WR Jaelen Strong, Arizona St

WR Vince Mayle, Washington St

TE Pharaoh Brown, Oregon

OL Hroniss Grasu, Oregon

OL Jamil Douglas, Arizona St

OL Jake Fisher, Oregon

OL Andrus Peat, Stanford

OL Max Tuerk, USC

1st TEAM

Henry Anderson, Stanford DL

Nate Orchard, Utah DI

Danny Shelton, Washington DL

Leonard Williams, USC DL

Hau'oli Kikaha, Washington LB

Shaq Thompson, Washington LB

Scooby Wright, Arizona LB

Eric Kendricks, UCLA LB

DB Su'a Cravens, USC

Ifo Ekpre-Olomu, Oregon DB

Damarious Randall, Arizona St

DB

Jordan Richards, Stanford DB

· OFFENSE – 2nd TEAM

Brett Hundley, UCLA Paul Perkins, UCLA

Javorius Allen, USC

Nelson Spruce, Colorado

Cayleb Jones, Arizona Jordan Payton, UCLA

Austin Hooper, Stanford

Jake Brendel, UCLA

Steven Gurrola, Arizona

Nick Kelly, Arizona St

Jeremiah Poutasi, Utah

Kyle Murphy, Stanford – DEFENSE —

2nd TEAM

Dorest Buckner, Oregon

Hunter Dimick, Utah

Andrew Hudson, Washington Marcus Hardison, Arizona St

Myles Jack, UCLA

AJ Tarpley, Stanford

Jared Norris, Utah

Hayes Pullard, USC

Jared Tevis, Arizona

Erick Dargan, Oregon

Steven Nelson, Oregon St

Ishmael Adams, UCLA

SPECIAL TEAMS -

2nd TEAM

Cameron Van Winkle, Washington Zane Gonzalez, Arizona St Drew Riggleman, Arizona Adoree Jackson, USC

Ty Montgomery, Stanford

3rd TEAM

Cody Kessler, USC Nick Wilson, Arizona DJ Foster, Arizona St Ty Montgomery, Stanford Byron Marshall, Oregon Isiah Myers, Wash St **Thomas Duarte, UCLA** Mickey Baucus, Arizona **Chris Borrayo**, California Daniel Munyer, Colorado

Joe Dahl, Washington St Micah Hatchie, Washington

3rd TEAM

Kenny Clark, UCLA

Arik Armstead, Oregon Dylan Wynn, Oregon St Owamagbe Odighizuwa, UCLA **Blake Martinez, Stanford** Derrick Malone, Oregon John Timu, Washington Salamo Fiso, Arizona St Troy Hill, Oregon Anthony Jefferson, UCLA Alex Carter, Stanford

Daguawn Brown, Wash St

3rd TEAM

Darragh O'Neill, Colorado John Ross, Washington Nelson Agholor, USC

1st TEAM

K Andy Phillips, Utah

Ρ Tom Hackett, Utah

PR Kaelin Clay, Utah

KR Trevor Davis, California

The Pac-12 Conference 2015 Schedules

Arizona Wildcats

S 3 UTSA

S 12 @ Nevada

S 19 Northern Ariz

S 26 UCLA

O 3 @ Stanford

O 10 Oregon St

O 17 @ Colorado

O 24 Washington St

O 31 @ Washington

N 7 @ USC

N 14 Utah

N 21 @ Arizona St

Oregon Ducks

S 5 Eastern Wash

S 12 @ Michigan St

S 19 Georgia Št

S 26 Utah

O 3 @ Colorado

O 10 Washington St

O 17 @ Washington

O 24 BYE

O 29 @ Arizona St

N 7 California

N 14 @ Stanford

N 21 USC

N 27 OregonSt

USC Troians

S 5 Arkansas St

S 12 Idaho

S 19 Stanford

S 26 @ Arizona St

O3 BYE

O 8 Washington

O 17 @ Notre Dame

O 24 Utah

O 31 @ California

7 Arizona

13 @ Colorado

21 @ Oregon

N 28 UCLA

Arizona StSun Devils

S 5 @ Texas A&M

S 12 Cal Poly

S 18 New Mexico

S 26 USC

O 3 @ UCLA

O 10 Colorado

O 17 @ Utah

O 24 BYE

O 29 Oregon

N 7 @ Wash St

N 14 Washington

N 21 Arizona

N 28 @ California

Oregon St Beavers

S 4 Weber St

S 12 @ Michigan

S 19 San Jose St

S 25 Stanford

O₃ BYE

O 10 @ Arizona

O 17 @ Wash St

O 24 Colorado

O 31 @ Utah

N7 UCLA

N 14 @ California

N 21 Washington

N 27 @ Oregon

Utah Utes

S 3 Michigan

S 12 UtahSt

S 19 @ Fresno St

S 26 @ Oregon

O₃ BYE

O 10 California

O 17 Arizona St

O 24 @ USC

O 31 OregonSt

N 7 @ Washington

N 14 @ Arizona

N 21 UCLA

N 28 Colorado

California Golden Bears

S 5 Grambling

S 12 San Diego St

S 19 @ Texas

S 26 @ Washington

O 3 Washington St

O 10 @ Utah

O 17 BYE

O 22 @ UCLA

O 31 USC

N 7 @ Oregon

N 14 OregonSt

N 21 @ Stanford

N 28 Arizona St

Stanford Cardinal

S 5 @ Northwestern

S 12 UCF

S 19 @ USC

S 25 @ Oregon St

O3 Arizona

O 10 BYE

O 15 UCLA

O 24 Washington

O 31 @ Wash St

N 7 @ Colorado

N 14 Oregon

N 21 California N 28 Notre Dame

Washington Huskies

S 4 @ Boise St

S 12 Sacramento St

S 19 UtahSt

S 26 California

O₃ BYE

O 8 @ USC

O 17 Oregon

O 24 @ Stanford

O 31 Arizona

N 7 Utah

N 14 @ Arizona St

N 21 @ Oregon St

N 27 Washington St

Colorado Buffaloes

S 5 @ Hawaii

S 12 UMass

S 19 @ Colorado St

S 26 Nicholls

O3 Oregon

O 10 @ Arizona St O 17 Arizona

O 24 @ Oregon St

O 31 @ UCLA

N 7 Stanford

N 13 USC

N 21 @ Wash St

N 28 @ Utah

UCLA Bruins

S 5 Virginia S 12 @ UNLV

S 19 BYU

S 26 @ Arizona

O 3 Arizona St

O 10 BYE

O 15 @ Stanford

O 22 California

O 31 Colorado

N 7 @ Oregon St

N 14 Washington St

N 21 @ Utah N 28 @ USC

Washington St Cougars

S 5 Portland St

S 12 @ Rutgers

S 19 Wyoming **S 26 BÝE**

O 3 @ California

O 10 @ Oregon

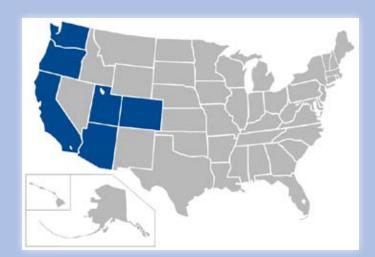
O 17 OregonSt

O 24 @ Arizona

O 31 Stanford N 7 Arizona St

N 14 @ UCLA

N 21 Colorado N 27 @ Washington



PHIL STEELE'S 2014 POSTSEASON ALL-BIG 12 TEAM

bold players are returning

Big 12	W-L	PF	PA	W-L	PF	PA	STRK
Baylor	8-1	408	263	11-2	627	332	L1
TCU	8-1	428	223	12-1	604	247	W8
Kansas State	7-2	303	197	9-4	465	301	L2
Oklahoma	5-4	333	264	8-5	473	337	L2
Texas	5-4	209	211	6-7	278	310	L2
West Virginia	5-4	281	244	7-6	435	359	L1
Oklahoma St	4-5	215	311	7-6	359	406	W2
Texas Tech	2-7	266	385	4-8	366	495	L1
Kansas	1-8	153	320	3-9	214	399	L3
Iowa State	0-9	207	385	2-10	278	466	L6



BIG 12 CONFERENCE

1st TEAM

QB Trevone Boykin, TCU

RB Shock Linwood, Baylor

RB Samaje Perine, Oklahoma

WR Tyler Lockett, Kansas St

WR Corey Coleman, Baylor

WR Kevin White, West Virginia

TE EJ Bibbs, Iowa St

C BJ Finney, Kansas St

OL Spencer Drango, Baylor

OL Daryl Williams, Oklahoma

OL Mark Glowinski, West Virginia

OL Le'Raven Clark, Texas Tech

1st TEAM

DL Emmanuel Ogbah, Oklahoma St

DL Malcom Brown, Texas

DL Shawn Oakman, Baylor

DL Andrew Billings, Baylor

LB Ben Heeney, Kansas

LB Eric Striker, Oklahoma

LB Paul Dawson, TCU

LB Jordan Hicks, Texas

DB Zack Sanchez, Oklahoma

DB JaCorey Shepherd, Kansas

DB Chris Hackett, TCU

DB Sam Carter, TCU

1st TEAM

Κ Josh Lambert, West Virginia

Р Spencer Roth, Baylor

KR Mario Alford, West Virginia

PR Tyler Lockett, Kansas St

– OFFENSE — 2nd TEAM

Bryce Petty, Baylor

Aaron Green, TCU

DeAndre Washington, Texas Tech

Sterling Shepard, Oklahoma

John Harris, Texas

Josh Doctson, TCU

Jimmay Mundine, Kansas

Tyler Orlosky, West Virginia Cody Whitehair, Kansas St

Quinton Spain, West Virginia

Tyrus Thompson, Oklahoma Adam Shead, Oklahoma

- DEFENSE —

2nd TEAM

Cedric Reed, Texas

Chucky Hunter, TCU

Chuka Ndulue, Oklahoma

Ryan Mueller, Kansas St

Jonathan Truman, Kansas St

Pete Robertson, Texas Tech

Bryce Hager, Baylor

Dominique Alexander, Oklahoma

Randall Evans. Kansas St

Kevin White, TCU

Orion Stewart, Baylor Karl Joseph, West Virginia

SPECIAL TEAMS -

2nd TEAM

Jaden Oberkrom, TCU

Trevor Pardula, Kansas

Alex Ross, Oklahoma

Cameron Echols-Luper, TCU

3rd TEAM

Jake Waters, Kansas St

Rushel Shell, West Virginia Malcolm Brown, Texas

Jakeem Grant, Texas Tech

Curry Sexton, Kansas St

Mario Alford, West Virginia

Glenn Gronkowski, Kansas St

Joey Hunt, TCU

Blake Muir, Baylor

Halapoulivaati Vaitai, TCU

Alfredo Morales, Texas Tech

Tavo Fabuluje, TCU

3rd TEAM

Shaq Riddick, West Virginia Cory Morrissey, Iowa St

James Castleman, Okl St

Jordan Phillips, Oklahoma

Steve Edmond, Texas

Nick Kwiatkoski, W Virginia

Marcus Mallet, TCU

Ryan Simmons, Oklahoma St

Nigel Tribune, Iowa St

Dante Barnett, Kansas St

Quandre Diggs, Texas

Danzel McDaniel, Kansas St

3rd TEAM

Matthew McCrane, Kansas St **Taylor Symmank, Texas Tech** Tyreek Hill, Oklahoma St

Nick Harwell, Kansas

The Big 12 Conference 2015 Schedules

Baylor Bears

S 4 @ SMU

S 12 Lamar

S 19 BYE

S 26 Rice

O 3 Texas Tech

O 10 @ Kansas

O 17 West Virginia

O 24 Iowa St

O 31 BYE

N 5 @ Kansas St

14 Oklahoma

21 @ Oklahoma St

N 27 @ TCU

D 5 Texas

OklahomaSooners

S 5 Akron

S 12 @ Tennessee

S 19 Tulsa

S 26 BYE

O 3 West Virginia

O 10 @ Texas

O 17 @ Kansas St

O 24 Texas Tech

O 31 @ Kansas

N 7 Iowa St

N 14 @ Baylor

N 21 TCU

N 28 @ Oklahoma St

Texas Tech Red Raiders

S 5 Sam Houston St

S 12 UTEP

S 19 @ Arkansas

S 26 TCU

O 3 @ Baylor

O 10 Iowa St

O 17 @ Kansas

O 24 @ Oklahoma

O 31 OklahomaSt

N 7 @ West Virginia

N 14 Kansas St

N 21 BYE

N 26 @ Texas

lowa St Cyclones

S 5 Northern Iowa

S 12 Iowa

S 19 @ Toledo

S 26 BYE

O3 Kansas

O 10 @ Texas Tech

O 17 TCU

O 24 @ Baylor

O 31 Texas

N 7 @ Oklahoma

N 14 Oklahoma St

N 21 @ Kansas St

N 28 @ West Virginia

Oklahoma St Cowbovs

S 5 @ Central Mich

S 12 Cent Arkansas

S 19 UTSA

S 26 @ Texas

O 3 Kansas St

O 10 @ West Virginia

O 17 BYE

O 24 Kansas

O 31 @ Texas Tech

N7 TCU

N 14 @ Iowa St

N 21 Baylor

N 28 Oklahoma

Kansas Javhawks

S 5 South Dakota St

S 12 Memphis

S 19 BYE

S 26 @ Rutgers

O 3 @ Iowa St

O 10 Baylor

O 17 Texas Tech

O 24 @ Oklahoma St

O 31 Oklahoma

N 7 @ Texas

N 14 @ TCU

N 21 West Virginia

N 28 Kansas St

TCU Horned Frogs

S 3 @ Minnesota

S 12 SF Austin

S 19 SMU

S 26 @ Texas Tech

O 3 Texas

O 10 @ Kansas St

O 17 @ Iowa St

O 24 BYE

O 29 West Virginia

N 7 @ Oklahoma St

N 14 Kansas

N 21 @ Oklahoma

N 27 Baylor

Kansas St Wildcats

S 5 South Dakota

S 12 @ UTSA

S 19 Louisiana Tech

S 26 BYE

O 3 @ Oklahoma St

O 10 TCU

O 17 Oklahoma

O 24 @ Texas

O 31 BYE

N 5 Baylor

N 14 @ Texas Tech

N 21 Iowa St

N 28 @ Kansas

D 5 West Virginia

Texas Longhorns

S 5 @ Notre Dame

S 12 Rice

S 19 California

S 26 OklahomaSt

03 @ TCU

O 10 Oklahoma

O 17 BYE

O 24 Kansas St

O 31 @ Iowa St

N7 Kansas

N 14 @ West Virginia

N 21 BYE

N 26 Texas Tech

D 5 @ Baylor

West Virginia Mountaineers

S 5 GaSouthern

S 12 Liberty **S 19 BYE** S 26 Maryland O 3 @ Oklahoma O 10 OklahomaSt O 17 @ Baylor **O 24 BYE** O 29 @ TCU N 7 Texas Tech N 14 Texas N 21 @ Kansas N 28 Iowa St

D 5 @ Kansas St



PHIL STEELE'S 2014 POSTSEASON ALL-INDEPENDENT TEAM

bold players are returning - (NAVY IS NOW IN THE AMERICAN, AAC)

FBS Independents	W-L	PF	PA	W-L	PF	PA	STRK
Notre Dame		-	-	8-5	427	379	W1
Navy	-	-	-	8-5	414	355	W4
BYÚ	-	-	-	8-5	482	358	L1
Army	-	-	-	4-8	299	395	L1









	— OFFENSE —	
QB	Keenan Reynolds, Navy	DL
RB	Larry Dixon, Army	DL
RB	Noah Copeland, Navy	DL
WR	Will Fuller, Notre Dame	LB
WR	Mitch Mathews, BYU	ĹΒ
WR	Jordan Leslie, BÝU	LB
TE	Ben Koyack, Notre Dame	LB
OL	Tejan Koroma, BYU	LB
OL	Jake Zuzek, Návy	DB
OL	Ronnie Stanley, Notre Dame	DB
OL	De'Ondre Weśley, BYU	DB
OL	Matt Hugenberg, Army	DB
	5 5 ,	

Jarron Jones, Notre Dame Sheldon Day, Notre Dame Will Anthony, Navy Jaylon Smith, Notre Dame Jeremy Timpf, Army Bronson Kaufusi, BYU Jordan Drake, Navy Joe Schmidt, Notre Dame Josh Jenkins, Army Cole Luke, Notre Dame Robertson Daniel, BYU Skye PoVey, BYU

— SPECIAL TEAMS —

K
P
Scott Arellano, BYU
KR
Adam Hine, BYU
PR
Cody Riggs, Notre Dame




The Independent's 2015 Schedules

Army Black Knights S 4 Fordham S 12 @ Connecticut S 19 Wake Forest S 26 @ Eastern Mich O 3 @ Penn St O 10 Duke O 17 Bucknell O 24 @ Rice O 31 BYE N 7 @ Air Force N 14 Tulane N 21 Rutgers DOUBLE BYE

D 12 @ Navy

BYU Cougars
S 5 @ Nebraska
S 12 BoiseSt
S 19 @ UCLA
S 26 @ Michigan
O 2 Connecticut
O 10 East Carolina
O 17 Cincinnati
O 24 Wagner
O 31 BYE
N 7 @ San Jose St
N 14 @ Missouri
N 21 Fresno St
N 28 @ Utah St

Notre Dame Fighting Irish
S 5 Texas
S 12 @ Virginia
S 19 Georgia Tech
S 26 UMass
O 3 @ Clemson
O 10 Navy
O 17 USČ
O 24 BYE
O 31 @ Temple
N 7 @ Pittsburgh
N 14 Wake Forest
N 21 @ Boston College
N 28 @ Stanford



FOLLOW PHIL STEELE WITH

TWITTER

Join:

Kirk Herbstreit, Erin Andrews Pat Forde, Colin Cowherd

Ronnie Lott, Joe Schad as well as Thousands of Athletic Directors, SID's, College Coaches and Media who follow

@PHILSTEELE042

One of College Football's Top 20 Twitter Accounts



A Very Special "Thank You" to A Pair of Loyal Followers Matt Sillich (@msillich2) & Craig Barker (@cdbarker) We thank you for all your help!

EMAIL CLUB

ae easy as... the club is Go to PhilSteele.com

Fill Out the E-Mail Form

And Enjoy the E-Perks

EVERY MONDAY JAMPACKED Weekly Football Schedule... Previous & Future Opponents • Opening Lines
• Phil's exclusive Unit Rankings

EVERY WEDNESDAY Mid-Week CHEAT SHEET...
Get a Ranking UPDATE Comparing Phil's #'s to the NCAA's • Updated Strength of Schedule

EVERY FRIDAY GAME COMPARISONS...
Starting in week #4 • YTD & last 4 weeks
• NFL stat rankings for the last 4 weeks

GET INSTANT SAVINGS ON PHIL STEELE PUBLICATIONS

\$3°

2014 Phil Steele Pro Preview

Regular Price \$9.99 +\$6 for Priority USPS With coupon code \$6.99 + \$6 for Priority USPS

2015 Phil Steele CFB Preview

Lock in the 2014 price (\$12.99 +\$6 Priority USPS) And Pay ONLY \$9.99 +\$6 Priority USPS Must be ordered and paid for by 9/1/14 \$3°

Inside the Pressbox 2014 College or Pro

\$5°

Take Additional \$\$\$ O either Product (may choose only one) Inside the Pressbox 2014 Pigskin Bundle

\$10°

1-866-918-7711

Prices are only valid by calling our Oice and using the code word: joined

PHIL STEELE'S 2014 POSTSEASON ALL-AAC TEAM

bold players are returning

American Athletic Memphis Cincinnati UCF East Carolina Houston Temple South Florida Tulane Tulsa	W-L 7-1 7-1 5-3 5-3 4-4 3-5 2-6 2-6	PF 279 274 232 273 226 144 126 117 217	PA 122 158 120 206 160 142 193 205 290	W-L 10-3 9-4 9-4 8-5 8-5 6-6 4-8 3-9 2-10	PF 471 442 365 466 387 277 206 192 296	PA 253 354 249 336 268 210 324 341 471	STRK W7 L1 L1 L2 W1 W1 L2 L3 L3
	_				_	_	



1st TEAM

QB Shane Carden, East Carolina
RB Kenneth Farrow, Houston
RB Marlon Mack, USF
WR Breshad Perriman, UCF

WR Justin Hardy, East Carolina

WR Keevan Lucas, Tulsa TE Alan Cross, Memphis

C Taylor Hudson, East Carolina
OL Parker Ehinger, Cincinnati
Rowdy Harper, Houston

OL Eric Lefeld, Cincinnati

OL Al Bond, Memphis

1st TEAM

DL Terrell Hartsfield, Cincinnati DL Terry Williams, East Carolina

DL Joey Mbu, Houston

DL Martin Ifedi, Memphis

LB Terrance Plummer, UCF

LB Jeff Luc, Cincinnati

LB Tank Jakes, Memphis

LB cut

DB Tyler Matakevich, Temple

DB Jacoby Glenn, UCF

DB Josh Hawkins, East Carolina

DB Clayton Geathers, UCF

Adrian McDonald, Houston

1st TEAM

K Andrew Gantz, Cincinnati
 P Mattias Ciabatti, USF
 KR Chris Dunkley, USF
 PR JJ Worton, UCF

— OFFENSE — 2nd TEAM

Paxton Lynch, Memphis
Brandon Hayes, Memphis
Breon Allen, East Carolina
Deontay Greenberry, Houston
Cam Worthy, East Carolina
Jalen Fitzpatrick, Temple
Mike McFarland, USF
Kyle Friend, Temple
Torrian Wilson, UCF
Quinterrius Eatmon, USF
Chris Taylor, Tulane
Garrett Stafford, Tulsa
— DEFENSE —

2nd TEAM

Jaryl Mamea, UCF
Thomas Niles, UCF
Derrick Alexander, Tulsa
Praise Martin-Oguike, Temple
Zeek Bigger, East Carolina
Brandon Williams, East Carolina
Efrem Oliphant, Houston

Nick Temple, Cincinnati
William Jackson, Houston
Lorenzo Doss, Tulane
Bobby McCain, Memphis
Sam Scofield, Tulane

SPECIAL TEAMS -

2nd TEAM Kyle Bullard H

Kyle Bullard, Houston Spencer Smith, Memphis D'Angelo Brewer, Tulsa Keiwone Malone, Memphis

3rd TEAM

Gunner Kiel, Cincinnati
William Stanback, UCF
Zack Langer, Tulsa
Andre Davis, USF
Mekale McKay, Cincinnati
Isaiah Jones, East Carolina
Keyarris Garrett*, Tulsa
Bryce Redman, Houston
(C) Austin Reiter, USF
Ike Harris, East Carolina
(C) Taylor Lasecki, SMU
JT Boyd, East Carolina

3rd TEAM

Royce LaFrance, Tulane Chris Hummingbird, Tulsa Matt Ioannidis, Temple Tyler Gilbert, Tulane Nico Marley, Tulane Stephon Sanders, SMU Marquise Vann, Connecti-

Nigel Harris, USF Tavon Young, Temple Parry Nickerson, Tulane Michael Mudoh, Tulsa Brandon Alexander, UCF

3rd TEAM

Marvin Kloss, USF **Dalton Parks, Tulsa Johnny Holton, Cincinnati**Deshon Foxx, Connecticut

The Amercian Conference 2015 Schedules

Cincinnati Bearcats

S 5 Alabama A&M

S 12 Temple

S 19 @ Miami, Oh

S 24 @ Memphis

O 1 Miami, Fl

O 10 BYE

O 17 @ BYU

O 24 Connecticut

O 31 UCF

N 7 @ Houston

N 14 Tulsa

N 20 @ USF

N 28 @ East Carolina

Memphis Tigers

S 5 Missouri St

S 12 @ Kansas

S 19 @ Bowling Green

S 24 Cincinnati

O 2 @ USF

O 10 BYE

O 17 Ole Miss

O 23 @ Tulsa

O 31 Tulane

N 7 Navy

N 14 @ Houston

N 21 @ Temple

N 28 SMU

Temple Owls

S 5 Penn St

S 12 @ Cincinnati

S 19 @ UMass

S 26 BYE

O 3 @ Charlotte

O 10 Tulane

O 17 UCF

O 22 @ East Carolina

O 31 Notre Dame

N 6 @ SMU

N 14 @ USF

N 21 Memphis

N 28 Connecticut

Connecticut Huskies

S 3 Villanova

S 12 Army

S 19 @ Missouri

S 26 Navy

O 2 @ BYU

O 10 @ UCF

O 17 USF

O 24 @ Cincinnati

O 30 East Carolina

N 7 @ Tulane

N 14 BYE

N 21 Houston

N 28 @ Temple

Navy Midshipmen

S 5 Colgate

S 12 BYE

S 19 East Carolina

S 26 @ Connecticut

O 3 Air Force

O 10 @ Notre Dame

O 17 BYE

O 24 Tulane

O 31 USF

N 7 @ Memphis

N 14 SMU

N 21 @ Tulsa

N 28 @ Houston

D 5 BYE

D 12 Army

Tulane Green Wave

S 3 Duke

S 12 @ Georgia Tech

S 19 Maine

S 26 BYE

O3 UCF

O 10 @ Temple

O 16 Houston

O 24 @ Navv

O 31 @ Memphis

N 7 Connecticut

N 14 @ Army

N 21 @ SMU

N 28 Tulsa

East Carolina Pirates

S 5 Towson

S 12 @ Florida

S 19 @ Navv

S 26 Virginia Tech

03 @ SMU

O 10 @ BYU

O 17 Tulsa

O 22 Temple

O 30 @ Connecticut

N7 USF

N 14 BYE

N 19 @ UCF

N 28 Cincinnati

SMU Mustangs

S 4 Baylor

S 12 North Texas

S 19 @ TCU

S 26 James Madison

O 3 East Carolina

O 8 @ Houston

O 17 BYE

O 24 @ USF

O 31 Tulsa N 6 Temple

N 14 @ Navy

N 21 Tulane

N 28 @ Memphis

Houston Cougars

S 5 Tenn Tech

S 12 @ Louisville

S 19 BYE

S 26 TexasSt

O 3 @ Tulsa

O8 SMU

O 16 @ Tulane

O 24 @ UCF

O 31 Vanderbilt

N 7 Cincinnati

N 14 Memphis

N 21 @ Connecticut

N 28 Navv

South Florida Bulls

S 5 Florida A&M

S 12 @ Florida St

S 19 @ Maryland

S 26 BYE

O 2 Memphis

O 10 Syracuse

O 17 @ Connecticut

O 24 SMU

O 31 @ Navy

N 7 @ East Carolina

N 14 Temple

N 20 Cincinnati

N 27 @ UCF

Tulsa Golden Hurricane

S 12 @ New Mexico

S 19 @ Oklahoma

S 26 BYE

O 3 Houston

O 31 @ SMU

O 17 @ Temple O 24 Houston

S 19 Furman

O 3 @ Tulane

S 26 @ So Carolina

O 10 Connecticut

N 7 @ Tulsa

N 14 BYE

O 31 @ Cincinnati

N 19 East Carolina

UCF Knights S 5 Fla Atlantic S 5 FIU S 12 @ Stanford

O 10 ULM O 17 @ East Carolina

O 23 Memphis

N7 UCF

N 14 @ Cincinnati N 21 Navy

N 28 @ Tulane **N 27 USF**



PHIL STEELE'S 2014 POSTSEASON ALL-MW TEAM

bold players are returning

MW - West Fresno State San Diego State Nevada Hawaii San José St UNLV	W-L 5-3 5-3 4-4 3-5 2-6 1-7	PF 236 202 254 173 139 188	PA 214 154 236 221 219 293	W-L 6-8 7-6 7-6 4-9 3-9 2-11	PF 371 325 379 272 232 285	PA 454 258 354 349 353 500	STRK L2 L1 L1 L1 L6 L6	
MW - Mountain Boise State Colorado State Utah State Air Force New Mexico Wyoming	W-L 7-1 6-2 6-2 5-3 2-6 2-6	PF 350 285 224 226 226 188	PA 236 205 147 209 298 259	W-L 12-2 10-3 10-4 10-3 4-8 4-8	PF 556 441 377 409 332 253	PA 375 326 276 314 431 394	STRK W9 L2 W1 W2 W1 L3	TM

1st TEAM

QB Garrett Grayson, Colorado St

RB Jay Ajayi, Boise St

RB Donnel Pumphrey, San Diego St

WR Josh Harper, Fresno St

WR Rashard Higgins, Colorado St

WR Devonte Boyd, UNLV

TE Steven Walker, Colorado St

C Marcus Henry, Boise St

OL Michael Husar, Air Force

OL Ty Sambrailo, Colorado St

OL (C) LaMar Bratton, New Mexico

OL Kevin Whimpey, Utah St

1st TEAM

DL Kamalei Correa, Boise St

Tyeler Davison, Fresno St

BJ Larsen, Utah St

Eddie Yarbrough, Wyoming

Dakota Cox, New Mexico

LB Nick Vigil, Utah St

LB Zach Vigil, Utah St

DL

LB

PR

DB Jordan Pierce, Air Force

Weston Steelhammer, Air Force

Darian Thompson, Boise St

DB Derron Smith, Fresno St

DB Frankie Sutera, Utah St

K 1st TEAM

P Will Conant, Air Force

KR Scott Harding, Hawaii

Deionte Gaines, Colorado St

JoJo Natson, Utah St

— OFFENSE — 2nd TEAM

Grant Hedrick, Boise St

Marteze Waller, Fresno St

Dee Hart, Colorado St

Tyler Winston, San Jose St

Hunter Sharp, Utah St

Jalen Robinette, Air Force Jarred Gipson, Nevada

Matt Galas, Nevada

Rees Odhiambo, Boise St

Cody Wichmann, Fresno St

Brett Boyko, UNLV

Terry Poole, San Diego St

— DEFENSE — 2nd TEAM

Alex Hansen, Air Force

Travis Raciti, San Jose St

Brock Hekking, Nevada

lan Seau, Nevada

Tanner Vallejo, Boise St

Aaron Davis, Colorado St

Jonathan McNeal, Nevada

Donavon Lewis, Fresno St

Donte Deayon, Boise St

Donite Deayon, Doise St

Damontae Kazee, San Diego St

JJ Whittaker, San Diego St

Cleveland Wallace, San Jose St Peni Vea, UNLV

- SPECIAL TEAMS — 2nd TEAM

Donald Hageman, San Diego St Nick Diaz, Utah St

Will Conant, Air Force
Ridge Jones, New Mexico

Lloyd Mills, San Diego St

3rd TEAM

Cody Fajardo, Nevada
Jacobi Owens, Air Force
Jhurell Pressley, New Mexico
Marcus Kemp, Hawaii
Hasaan Henderson, Nevada
Devante Davis, UNLV
Jake Roh, Boise St
Austin Stephens, Utah St
David Peterson, San Jose St
Fred Zerblis, Colorado St
Jamal Price, New Mexico
Ben Clarke, Hawaii

3rd TEAM

Beau Yap, Hawaii

Alex Barrett, San Diego St
Jordan Nielsen, Utah St
Beau Martin, Boise St
Max Morgan, Colorado St
Calvin Munson, San Diego St
Christian Tago, San Jose St
Cory James, Colorado St
Charles Garrett, Nevada
Brian Suite, Utah St
Trent Matthews, Colorado St

3rd TEAM

Nick Diaz, Utah St **Alex Boy, Nevada** Jon Lee, Air Force Richy Turner, Nevada

The Mountain West Conference 2015 Schedules

Air Force Falcons

S 5 Morgan St

S 12 San Jose St

S 19 @ Michigan St

S 26 BYE

O 3 @ Navy

O 10 Wyoming

O 17 @ Colorado St

O 24 Fresno St

O 31 @ Hawaii

N 7 Army

N 14 UtahSt

N 21 @ Boise St

N 28 @ New Mexico

Hawaii Rainbow Warriors

S 5 Colorado

S 12 @ Ohio St

S 19 UC Davis

S 26 @ Wisconsin

O 3 @ Boise St

O 10 San Diego St

O 17 @ New Mexico

O 24 @ Nevada O 31 Air Force

N 7 @ UNLV

N 14 Fresno St

N 21 San Jose St

N 28 ULM

San Jose St Spartans

S 3 New Hampshire

S 12 @ Air Force

S 19 @ Oregon St

S 26 Fresno St

O 3 @ Auburn

O 10 @ UNLV

O 17 San Diego St

O 24 New Mexico

O 31 BYE

N 7 BYU

N 14 @ Nevada

N 21 @ Hawaii

N 28 BoiseSt

Boise St Broncos

S 4 Washington

S 12 @ BYU

S 18 Idaho St

S 25 @ Virginia

O 3 Hawaii

O 10 @ Colorado St

O 17 @ Utah St

O 24 Wyoming

O 31 @ UNLV

N 7 BYE

N 14 New Mexico

N 21 Air Force

N 28 @ San Jose St

Nevada Wolf Pack

S 3 UC Davis

S 12 Arizona

S 19 @ Texas A&M

S 26 @ Buffalo

O 3 UNLV

O 10 New Mexico

O 17 @ Wyoming

O 24 Hawaii

O 31 BYE

N 7 @ Fresno St

N 14 San Jose St

N 21 @ Utah St

N 28 @ San Diego St

UNLV Rebels

S 5 @ Northern Ill

S 12 UCLA

S 19 @ Michigan

S 26 Idaho St

O 3 @ Nevada

O 10 San Jose St

O 17 @ Fresno St

O 24 BYE

O 31 BoiseSt

N 7 Hawaii

N 14 @ Colorado St

N 21 San Diego St

N 28 @ Wyoming

Colorado St Rams

S 5 Savannah St

S 12 Minnesota

S 19 Colorado

S 26 @ UTSA

O 3 @ Utah St

O 10 BoiseSt

O 17 Air Force

O 24 BYE O 31 San Diego St

N 7 @ Wyoming

N 14 UNLV

N 21 @ New Mexico

N 28 @ Fresno St

New Mexico Lobos

S 5 Miss Valley St

S 12 Tulsa

S 18 @ Arizona St

S 26 @ Wyoming

O 3 New Mexico St

O 10 @ Nevada

O 17 Hawaii

O 24 @ San Jose St

O 31 BYE

N 7 UtahSt

N 14 @ Boise St

N 21 ColoradoSt

N 28 Air Force

Utah St Aggies

S 5 Southern Utah

S 12 @ Utah

S 19 @ Washington

S 26 BYE

O 3 ColoradoSt

O 10 @ Fresno St

O 17 BoiseSt

O 24 @ San Diego St

O 31 Wyoming

N 7 @ New Mexico

N 14 @ Air Force N 21 Nevada

N 28 BYU

Fresno St Bulldogs

S 5 Abil Christian

S 12 @ Ole Miss

S 19 Utah

S 26 @ San Jose St

O 3 @ San Diego St

O 10 UtahSt

O 17 UNLV

O 24 @ Air Force

O 31 BYE

N 7 Nevada

N 14 @ Hawaii

N 21 @ BYU

N 28 ColoradoSt

San Diego St Aztecs

S 5 BYE

S 12 @ California

S 19 South Alabama

S 26 @ Penn St

O 3 Fresno St

O 10 @ Hawaii

O 17 @ San Jose St

O 24 UtahSt

O 31 @ Colorado St

N7 BYE

N 14 Wyoming N 21 @ UNLV

N 28 Nevada

Wyoming Cowboys

S 5 North Dakota

S 12 Eastern Mich

S 19 @ Wash St

S 26 New Mexico

O 3 @ Appalachian St

O 10 @ Air Force

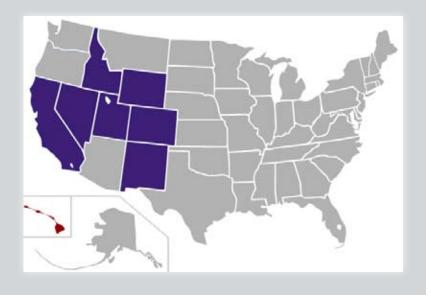
O 17 Nevada

O 24 @ Boise St O 31 @ Utah St

N 7 ColoradoSt

N 14 @ San Diego St

N 21 BYE N 28 UNLV



PHIL STEELE'S 2014 POSTSEASON ALL-MAC TEAM

bold players are returning

Mid-American - East	W-L	PF	PA	W-L	PF	PA	STRK
Bowling Green	5-3	229	214	8-6	420	469	W1
Ohio	4-4	159	191	6-6	246	298	W1
Buffalo	3-4	221	202	5-6	355	347	W2
Akron	3-5	189	198	5-7	271	277	L1
Massachusetts	3-5	245	243	3-9	328	396	L2
Miami (OH)	2-6	197	258	2-10	268	382	L3
Kent State Mid-American - West Northern Illinois Toledo Western Michigan Central Michigan Ball State Eastern Michigan	1-6	115	168	2-9	180	319	W1
	W-L	PF	PA	W-L	PF	PA	STRK
	7-1	227	186	11-3	441	359	L1
	7-1	271	188	9-4	476	396	W3
	6-2	274	161	8-5	439	324	L2
	5-3	231	181	7-6	350	327	L2
	4-4	245	239	5-7	332	326	W2
	1-7	134	308	2-10	182	491	L6



1st TEAM

QB Blake Frohnapfel, UMass

RB Jarvion Franklin, Western Mich

RB Kareem Hunt, Toledo

WR Tajae Sharpe, UMass

WR Titus Davis, Central Mich

WR Corey Davis, Western Mich

TE Jean Sifrin, UMass

Greg Mancz, Toledo

OL Chase Nelson, Toledo

OL Andy Phillips, Central Mich

OL Andrew Ness, Northern Illinois

OL Tyler Loos, Northern Illinois

1st TEAM

DL Jason Meehan, Northern Illinois

DL Joe Ostman, Central Mich

DL Pat O'Connor Eastern Mich

DL Nordly Capi, Akron

LB Junior Sylvestre, Toledo

LB Justin Cherocci, Central Mich

LB Jovan Santos-Knox, UMass

LB Gabe Martin, Bowling Green

DB Quinten Rollins, Miami

DB Nate Holley, Kent St

DB Donald Celiscar, Western Mich

DB Paris Logan, Northern Illinois

1st TEAM

Scott Secor, Ball St K

Ρ **Anthony Melchiori, Kent St**

KR Darius Phillips, Western Mich

PR Ryan Burbrink, Bowling Green

- OFFENSE ---2nd TEAM

Zach Terrell, Western Mich Thomas Rawls, Central Mich **Anthone Taylor, Buffalo**

Roger Lewis, Bowling Green

Da'Ron Brown, Northern Illinois

David Frazier, Miami

Casev Pierce, Kent St

Nick Beamish, Central Mich

Jeff Myers, Toledo

Alex Huettel, Bowling Green

Jake Silas, Buffalo

Willie Beavers, Western Mich

DEFENSE — 2nd TEAM

Bryan Thomas, Bowling Green

Trent Voss, Toledo

Cody Grice, Akron

Perez Ford, Northern Illinois

Jatavis Brown, Akron

Boomer Mays, Northern Illinois

Great Ibe, Eastern Mich

Lee Skinner, Buffalo

Adam Redden, Buffalo

Randall Jette, UMass

Jordan Haden, Toledo

Dechane Durante, Northern Illinois Justin Currie, Western Mich

SPECIAL TEAMS -2nd TEAM

Tyler Tate, Bowling Green J Schroeder, Western Mich Eric Patterson, Ball St

Daz'mond Patterson, Ohio

3rd TEAM

Drew Hare, N Illinois

Cameron Stingily, N Illinois Jahwan Edwards, Ball St

Alonzo Russell, Toledo

Ron Willoughby, Buffalo

Daniel Braverman, W Mich

Tyreese Russell, Eastern Mich

Jacob Richard, Ball St (C) Lucas Powell, Ohio

Andre Davis, Buffalo

James Kristof, Western Mich

Zach Lewis, Miami

3rd TEAM

Orion Jones, Toledo

Leterrius Walton, Central Mich

Bryson Albright, Miami

Tarell Basham, Ohio

Quentin Poling, Ohio

Anthony Zappone, Eastern Mich

Stanley Andre, UMass

Rasheen Lemon, N Illinois

Nick Johnson, Bowling Green

Tony Annese, Central Mich

Ronald Zamort, Western Mich

3rd TEAM

Jeremiah Detmer, Toledo Tyler Wedel, N Illinois

Devin Campbell, Buffalo Chad Beebe, N Illinois

The MAC 2015 Schedules

Akron Zips

S 5 @ Oklahoma

S 12 Pittsburgh

S 19 Savannah St

S 26 @ Louisiana

O 3 Ohio U

O 10 @ Eastern Mich

O 17 @ Bowling Green

O 24 BYE

O 31 Central Mich

N 7 @ UMass

N 14 @ Miami, Oh

N 21 Buffalo

N 27 Kent St

S 5 OklahomaSt

S 12 Monmouth

S 19 @ Syracuse

S 26 @ Michigan St

O 3 Northern Ill

O 10 @ Western Mich

O 17 Buffalo

O 24 @ Ball St

O 31 @ Akron

N 7 BYE

N 10 Toledo

N 18 @ Kent St

N 27 Eastern Mich

Northern Illinois Huskies

S 5 Presbyterian

Miami. Oh Redhawks

S 12 @ Wisconsin

S 19 Cincinnati

S 26 @ WKU

O 3 @ Kent St O 10 @ Ohio U

O 17 Northern Ill

O 24 @ Western Mich

O 29 Buffalo

N 7 Eastern Mich

N 14 Akron

N 21 @ UMass

Ball St Cardinals

S3 VMI

S 12 @ Texas A&M

S 19 @ Eastern Mich

S 26 @ Northwestern

O 3 Toledo

O 10 @ Northern Ill

O 17 Georgia St

O 24 Central Mich

O 31 UMass

N 5 @ Western Mich

N 17 @ Ohio U

N 24 Bowling Green

Central Mich Chippewas Eastern Mich Eagles

S 5 Old Dominion

S 12 @ Wyoming

S 19 BallSt

S 26 Army

O 3 @ LŠU

O 10 Akron

O 17 @ Toledo

O 24 @ Northern Ill

O 29 Western Mich

N 7 @ Miami, Oh

N 14 UMass

N 21 BYE

N 27 @ Central Mich

S 5 UNLV

S 12 Murray St

S 19 @ Ohio St

S 26 @ Boston College

O 3 @ Central Mich

O 10 BallSt

O 17 @ Miami, Oh

O 24 Eastern Mich

O 31 BYE

N 3 @ Toledo

N 11 @ Buffalo

N 18 Western Mich

N 24 Ohio U

Bowling Green Falcons

S 5 @ Tennessee

S 12 @ Maryland

S 19 Memphis

S 26 @ Purdue

O 3 @ Buffalo

O 10 UMass

O 17 Akron

O 24 @ Kent St

N 4 Ohio U

N 7 BYE

N 11 @ Western Mich

N 17 Toledo

N 24 @ Ball St

Kent St Golden Flashes

S 4 @ Illinois

S 12 Delaware St

S 19 @ Minnesota

S 26 Marshall

O 3 Miami, Oh

O 10 @ Toledo

O 17 @ UMass

O 24 Bowling Green

O 31 BYE

N 5 Buffalo

N 10 @ Ohio U

N 18 Central Mich

N 27 @ Akron

Ohio University Bobcats

S 12 Marshall

O 3 @ Akron

O 10 Miami, Oh

O 24 @ Buffalo

N 4 @ Bowling Green

N 17 BallSt

N 24 @ Northern Ill

Buffalo Bulls

S 5 Albany

S 12 @ Penn St

S 19 @ Fla Atlantic

S 26 Nevada

O 3 Bowling Green

O 10 BYE

O 17 @ Central Mich

O 24 Ohio U

O 29 @ Miami, Oh

N 5 @ Kent St

N 11 Northern Ill

N 21 @ Akron

N 27 UMass

UMass Minutemen

S 5 BYE

S 12 @ Colorado

S 19 Temple

S 26 @ Notre Dame

O₃ FIU

O 10 @ Bowling Green

O 17 Kent St

O 24 Toledo

O 31 @ Ball St

N 7 Akron N 14 @ Eastern Mich

N 21 Miami, Oh

N 27 @ Buffalo

Toledo Rockets

S 3 Stony Brook S 12 @ Arkansas

S 19 Iowa St

S 26 Arkansas St

O3 @ Ball St

O 10 Kent St O 17 Eastern Mich

O 24 @ UMass

O 31 BYE

N 3 Northern Ill

N 10 @ Central Mich N 17 @ Bowling Green N 27 Western Mich

Western Mich Broncos

S 4 Michigan St

S 12 @ GaSouthern S 19 Murray St

S 26 @ Ohio St

O3 BYE

O 17 @ Ohio U

O 24 Miami, Oh

O 10 Central Mich

O 29 @ Eastern Mich

N 5 BallSt N 11 Bowling Green

N 18 @ Northern Ill N 27 @ Toledo

S 3 @ Idaho

S 19 SE Louisiana

S 26 @ Minnesota

O 17 Western Mich

N 10 Kent St

N 21 BYE

PHIL STEELE'S 2014 POSTSEASON ALL-CUSA TEAM

bold players are returning

CUSA - West	W-L	PF	PA	W-L	PF	PA	STRK
Marshall	7-1	378	183	13-1	638	294	W2
Middle Tenn	5-3	270	273	6-6	379	378	L1
UAB	4-4	258	243	6-6	398	359	W1
WKU	4-4	347	347	8-5	577	519	W5
Old Dominion	4-4	272	337	6-6	392	456	W3
FIU	3-5	202	205	4-8	276	298	L1
Fla Atlantic	2-6	212	276	3-9	288	413	L5
CUSA - West	W-L	PF	PA	W-L	PF	PA	STRK
Louisiana Tech	7-1	357	159	9-5	523	346	W1
Rice	5-3	248	243	8-5	374	370	W1
UTEP	5-3	213	208	7-6	346	365	L1
UTSA	3-5	133	214	4-8	205	311	W1
North Texas	2-6	175	262	4-8	326	358	L1
Southern Miss	1-7	169	284	3-9	228	425	L5



1st TEAM

QB Rakeem Cato, Marshall

RB Devon Johnson, Marshall

RB Jordan Howard, UAB

WR Tommy Shuler, Marshall

WR Antonio Vaughan, Old Dominion

WR Jordan Taylor, Rice

TE Jonnu Smith, FIU

С Chris Jasperse, Marshall

OL Mitchell Bell, Louisiana Tech

OL Clint Van Horn, Marshall

OL (C) Josh Mann, Old Dominion

OL Cyril Lemon, North Texas

1st TEAM

DL Brian Nordstrom, Rice

Rakeem Nunez-Roches, So Miss DL

DL Diaheem Watkins, UAB

DL James Rouse, Marshall

LB Neville Hewitt. Marshall

LB Derek Akunne, North Texas

LB Andrae Kirk, Florida Atlantic

LB Jermaine Holmes, Marshall

DB Richard Leonard, FIU

DB Kevin Byard, Middle Tennessee

DB Xavier Woods, Louisiana Tech

DB Darryl Roberts, Marshall

1st TEAM

Κ Corey Acosta, Southern Miss

Tyler Williams, Marshall Р

KR JJ Nelson, UAB

PRRichard Leonard, FIU

- OFFENSE — 2nd TEAM

Brandon Doughty, WKU

Kenneth Dixon, Louisiana Tech

Leon Allen, WKU

Jared Dangerfield, WKU

Trent Taylor, Louisiana Tech

Lucky Whitehead, Florida Atlantic

Kennard Backman, UAB Brian O'Leary, UAB

Jerel Watkins, UTEP

Isaiah Anderson, Middle Tenn

Cameron Clemmons, WKU

Nico Carlson, Rice

— DEFENSE — 2nd TEAM

Arnold Blackmon, Marshall

Michael Wakefield, FIU

Houston Bates, Louisiana Tech

Robert Singletary, UTSA

TT Barber, Middle Tennessee

Jake Ganus, UAB

Nick Holt, WKU

DJ Simon, Old Dominion

Triston Wade, UTSA

D'Joun Smith, Florida Atlantic

Bryce Callahan, Rice

Le'Vander Liggins, La Tech

SPECIAL TEAMS -

2nd TEAM

Sean lanno, UTSA Hunter Mullins, UAB

Autrey Golden, UTEP

Lucky Whitehead, Florida Atlantic JJ Nelson, UAB

3rd TEAM

Taylor Heinicke, Old Dominion

Ray Lawry, Old Dominion **Aaron Jones, UTEP**

Carlos Harris, North Texas

Taywan Taylor, WKU

Zach Pascal, Old Dominion

Eric Frohnapfel, Marshall

Matt Simonette, Rice

Andrew Reue, Rice

Forrest Lamp, WKU

Darius Johnson, Middle Tenn

Scott Inskeep, UTSA

3rd TEAM

Dasman McCullum, So Miss

Vernon Butler, La Tech

Denzell Perine, FIU

Shubert Bastien, Middle Tenn **DJ Hunter, Marshall**

Terrell Pinson, La Tech

Jens Jeters, UTSA

Alex Lyons, Rice

Taj Letman, Marshall

Wesley Miller, UTEP

James Jones, North Texas

Adairius Barnes, La Tech

3rd TEAM

Trevor Moore, North Texas Dalton Schomp, Fla Atlantic **Deandre Reaves, Marshall**

The CUSA Conference 2015 Schedules

Charlotte 49ers
S 3 @ Georgia St
S 12 Presbyterian
S 19 @ Middle Tenn
S 26 Fla Atlantic
O 3 Temple
O 10 BYE
O 17 @ Old Dominion
O 24 Southern Miss
O 31 Marshall
N 7 @ FIU
N 14 UTSA
N 21 @ Kentucky
N 28 @ Rice

Marshall Thundering Herd

S 5 Purdue S 12 @ Ohio U

S 19 Norfolk St S 26 @ Kent St O 3 Old Dominion O 10 Southern Miss

O 17 @ Fla Atlantic

O 24 North Texas

O 31 @ Charlotte N 7 @ Middle Tenn

N 14 FIU N 21 BYE N 28 @ WKU

Rice Owls S 5 Wagner S 12 @ Texas S 19 @ North Texas S 26 @ Baylor O3 WKU

O 17 BYE O 24 Army

S 5 @ UCF
S 12 @ Indiana
S 19 NC Central
S 26 @ Louisiana Tech
O 3 @ UMass
O 10 UTEP
O 17 @ Middle Tenn
O 24 Old Dominion
O 31 @ Fla Atlantic
N 7 Charlotte
N 14 @ Marshall
N 21 WKU
Middle Tenn Rlue Rai

FIU Panthers

N	21	WKU
V	idc	lle Tenn Blue Raider:
S	5 .	Jackson St
S	12	@ Alabama
S	19	Charlotte
S	26	@ Illinois
O	3	Vanderbilt
O	10	@ WKU
O	17	FIU
_		@ Louisiana Tech
O	31	BYE
N	7	Marshall
N	14	@ Fla Atlantic
		North Texas
N	28	@ UTSA

O 10 @ WKU
O 17 FIU
O 24 @ Louisiana Tech
O 31 BYE
N 7 Marshall
N 14 @ Fla Atlantic
N 21 North Texas
N 28 @ UTSA
Southern Miss Golden Eag
S 5 MissSt
S 12 Austin Peay
S 19 @ Texas St
S 26 @ Nebraska
O 3 North Texas

Southern Miss Golden
S 5 MissSt
S 12 Austin Peay
S 19 @ Texas St
S 26 @ Nebraska
O 3 North Texas
O 10 @ Marshall
O 17 UTSA
O 24 @ Charlotte
O 31 UTEP
N 7 BYE
N 14 @ Rice
N 21 Old Dominion
N 28 @ Louisiana Tec

Florida Atlantic Owls	Louisiana Tech Bulldogs
S 5 @ Tulsa	S 5 Southern U
S 12 Miami, Fl	S 12 @ WKU
S 19 Buffalo	S 19 @ Kansas St
S 26 @ Charlotte	S 26 FIU
O 3 BYE	O 3 Louisiana
O 10 Rice	O 10 @ UTSA
O 17 Marshall	O 17 @ MissSt
O 24 @ UTEP	O 24 Middle Tenn
O 31 FIU	O 31 @ Rice
N7 @ WKU	N 7 North Texas
N 14 Middle Tenn	N 14 BYE
N 21 @ Florida	N 21 @ UTEP
N 28 @ Old Dominion	N 28 Southern Miss

N 28 Southe
Old Domini
S 5 @ Easte
S 12 Norfolk
S 19 NC St
S 26 Appala
O 3 @ Mar
O 10 BYE
O 17 Charlo
O 24 @ FIU
O 31 WKU
N 7 @ UTS
N 14 UTEP
N 21 @ Sout
N 28 Fla Atl
Texas UTSA

UTEP Miners
S 5 @ Arkansas
S 12 @ Texas Tech
S 19 @ New Mexico St
S 26 Incarnate Word
O 3 UTSA
O 10 @ FIU
O 17 BYE
O 24 Fla Atlantic
O 31 @ Southern Miss
N 7 Rice
N 14 @ Old Dominion
N 21 Louisiana Tech
N 28 @ North Texas

N / North Texas
N 14 BYE
N 21 @ UTEP
N 28 Southern Miss
1, 20 0 0 000001 11 112100
Old Dominion Monarchs
S 5 @ Eastern Mich
S 12 Norfolk St
S 19 NC St
S 26 Appalachian St
O 3 @ Marshall
O 10 BYE
O 17 Charlotte
O 24 @ FIU
O 31 WKU
N 7 @ UTSA
N 14 UTEP
N 21 @ Southern Miss
N 28 Fla Atlantic
Toyon IITCA Doodruppor
Texas UTSA Roadrunners
S 3 @ Arizona
S 12 Kansas St
S 19 @ Oklahoma St
S 26 ColoradoSt
O 3 @ UTEP
O 10 Louisiana Tech
O 17 @ Southern Miss
O 24 BYE
O 31 @ North Texas
N 7 Old Dominion
N 14 @ Charlotte
N 21 Rice

N 28 Middle Tenn

Western Kentucky Hilltoppers

S 5 @ Vanderbilt S 12 Louisiana Tech S 19 @ Indiana S 26 Miami, Oh O 3 @ Rice O 10 Middle Tenn O 17 @ North Texas

O 10 @ Fla Atlantic

O 31 Louisiana Tech N 7 @ UTEP N 14 Southern Miss N 21 @ UTSA N 28 Charlotte

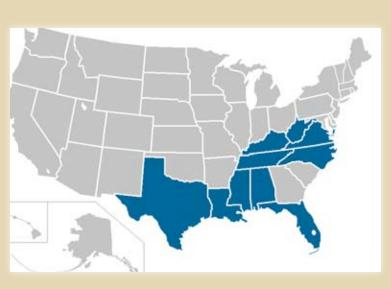
O 24 @ LSU

O 31 @ Old Dominion

N 7 Fla Atlantic

N 14 BYE N 21 @ FIU

N 28 Marshall



PHIL STEELE'S 2014 POSTSEASON ALL-SBC TEAM

bold players are returning

Sun Belt	W-L	PF	PA	W-L	PF	PA	STRK
Georgia Southern	8-0	306	154	9-3	469	281	W1
Louisiana-Lafayette	7-1	278	191	9-4	383	338	W2
Appalachian State	6-2	280	200	7-5	428	328	W6
Texas State	5-3	248	221	7-5	406	332	W2
Arkansas State	5-3	336	234	7-6	477	396	L1
South Alabama	5-3	187	183	6-7	293	343	L3
Louisiana-Monroe	3-5	194	205	4-8	241	315	L1
Troy	3-5	200	248	3-9	262	434	L1
New Mexico State	1-7	200	316	2-10	294	469	L10
Idaho	1-7	197	294	1-10	275	410	L4
Georgia State	0-8	182	362	1-11	272	520	L11
3							



1st TEAM

QB Fredi Knighten, Arkansas St

RB Matt Breida, Georgia Southern

RB Elijah McGuire, Louisiana WR Teldrick Morgan, New Mexico St

WR Joshua McCain, Idaho

WR Ajalen Holley, ULM Joel Ruiz, Georgia St TE

C* Manrey Saint-Amour, Ga Southern

OL Daniel Quave, Louisiana

Kendall Lamm, Appalachian St OL

Garrett Frye, Georgia Southern OL

Valerian Ume-Ezeoke*, New Mex St OL

1st TEAM

Ronald Blair, Appalachian St DL

Christian Ringo, Louisiana DL

Gerrand Johnson, ULM DL

DL Michael Odiari, Texas St

Qushaun Lee, Arkansas St LB

Edwin Jackson, Georgia Southern LB

LB David Mayo, Texas St

LB **Hunter Kissinger, ULM**

Terrell Brigham, South Alabama DB

DB Mitch Lane, ULM

DB Doug Middleton, Appalachian St

DB **Montres Kitchens, Troy**

- OFFENSE ---2nd TEAM

Kevin Ellison, Georgia Southern Tyler Jones, Texas St

Marcus Cox, Appalachian St Michael Gordon, Arkansas St

Rashon Ceaser, ULM

Donovan Harden, Georgia St

Shavarez Smith, South Alabama

Bradley Miller, Texas St Mike Marboe, Idaho

Mykhael Quave, Louisiana

Melvin Meggs, South Alabama

Terrence Jones, Troy

Adrian Bellard, Texas St - DEFENSE -

2nd TEAM

Justin Hamilton, Louisiana

Chris Stone, Arkansas St Jerome McClain, South Alabama

Theo Rich, South Alabama

John Law, Appalachian St

Joseph Peterson, Georgia St

Dominique Tovell, Louisiana

Maleki Harris, South Alabama

Artez Brown, Arkansas St

Corey Trim, Louisiana

David Mims, Texas St

Craig Mager, Texas St

SPECIAL TEAMS ---

2nd TEAM

Aleem Sunanon, South Alabama Hunter Stover, Louisiana

Will Johnson, Texas St

Derek Keaton, Georgia Southern TJ Glover, South Alabama

Craig Mager, Texas St

3rd TEAM

Larry Rose, New Mexico St Robert Lowe, Texas St

Kenzee Jackson, ULM

Robert Davis, Georgia St

Dijon Paschal, Arkansas St Larry Pettis, Louisiana

Terry Johnson, Louisiana Ucambre Williams, S Alabama Logan Daves, Ga Southern

Charlie Will Tuttle, Texas St

Chris May, South Alabama

3rd TEAM

Ja'Von Rolland-Jones, Ark St

Quayshawne Buckley, Idaho

Jesse Kelley, S Alabama

Tyler Roberts, Troy **Rodney Butler, New Mex St**

Marc Millan, Idaho

Michael Johnson, ULM

Xavier Woodson, Ark St

Matt Dobson, Ga Southern Andrew Tryon, Arkansas St

Montell Garner, S Alabama

Trey Caldwell, ULM

3rd TEAM

Luke Ferguson, Arkansas St Rashon Ceaser, ULM

1st TEAM

Justin Manton, ULM K

Ρ Austin Rehkow, Idaho

KR Chandler Worthy, Troy

Blaise Taylor, Arkansas St PR

The Sunbelt 2015 Schedules

- S 5 Howard S 12 @ Clemson
- **S 19 BYE**
- S 26 @ Old Dominion
- O 3 Wyoming
- O 10 @ Georgia St
- O 17 @ ULM
- O 22 GaSouthern
- O 31 Trov
- N 5 Arkansas St
- N 14 @ Idaho
- N 21 BYE
- N 28 Louisiana
- D 5 @ S Alabama

Idaho Vandals

- S 3 Ohio U
- S 12 @ USC
- S 19 WOord
- S 26 GaSouthern
- O 3 @ Arkansas St
- O 10 BYE
- O 17 @ Troy
- **O 24 ULM**
- O 31 @ New Mexico St
- N 7 @ S Alabama
- N 14 Appalachian St
- N 21 @ Auburn
- N 28 TexasSt

Texas St Bobcats

- S 5 @ Florida St
- S 12 Prairie View
- S 19 Southern Miss
- S 26 @ Houston
- O₃ BYE
- O 10 @ Louisiana
- **O 17 BYE**
- O 24 South Alabama
- O 29 @ GaSouthern
- N 7 New Mexico St N 14 Georgia St
- N 19 ULM
- N 28 @ Idaho
- D 5 @ Arkansas St

- S 5 @ USC
- S 12 Missouri
- S 19 Missouri St S 26 @ Toledo
- O3 Idaho
- **O 10 BYE**
- O 13 @ S Alabama
- O 20 Louisiana
- O 31 Georgia St
- N 5 @ Appalachian St
- N 14 @ ÚĹM
- N 21 BYE
- N 28 @ New Mexico St
- D 5 TexasSt

Louisiana Ragin' Caiuns

- S 5 @ Kentucky
- S 12 Northwestern St
- **S 19 BYE**
- S 26 Akron
- O 3 @ Louisiana Tech
- O 10 TexasSt
- **O 17 BYE**
- O 20 @ Arkansas St
- O 31 ULM
- N 7 @ Georgia St
- N 12 @ S Alabama
- N 21 New Mexico St
- N 28 @ Appalachian St
- D 5 Trov

Troy Trojans

- S 5 @ NC St
- S 12 CharSouthern
- S 19 @ Wisconsin
- **S 26 BYE**
- O 3 South Alabama
- O 10 @ MissSt
- O 17 Idaho
- O 24 @ New Mexico St
- O 31 @ Appalachian St
- N7 ULM
- N 14 GaSouthern
- N 21 BYE
- N 28 @ Georgia St
- D 5 @ Louisiana

GeorgiaSouthern Eagles

- S 5 @ West Virginia S 12 Western Mich
- S 19 Citadel
- S 26 @ Idaho
- O3 @ ULM
- **O 10 BYE**
- O 17 New Mexico St
- O 22 @ Appalachian St
- O 29 TexasSt
- N 7 BYE
- N 14 @ Trov
- N 21 @ Georgia
- N 28 South Alabama
- D 5 Georgia St

New Mexico St Aggies

- S 5 @ Florida
- S 12 Georgia St
- S 19 UTEP
- **S 26 BYE**
- O 3 @ New Mexico
- O 10 @ Ole Miss
- O 17 @ GaSouthern
- O 24 Troy
- O 31 Idaho
- N 7 @ Texas St
- N 14 BYE
- N 21 @ Louisiana
- N 28 Arkansas St
- D 5 @ ULM

ULM Warhawks

- S 5 @ Georgia
- S 12 Nicholls
- **S 19 BYE**
- S 26 @ Alabama
- O 3 GaSouthern
- O 10 @ Tulsa O 17 Appalachian St
- O 24 @ Idaho
- O 31 @ Louisiana
- N 7 @ Trov
- N 14 Arkansas St
- N 19 @ Texas St
- N 28 @ Hawaii D 5 New Mexico St

Georgia St Panthers

- S 3 Charlotte
- S 12 @ New Mexico St
- S 19 @ Oregon
- S 26 BYE
- O₃ Liberty
- O 10 Appalachian St O 17 @ Ball St
- **O 24 BYE**
- O 31 @ Arkansas St
- N 7 Louisiana
- N 14 @ Texas St
- N 21 South Alabama
- N 28 Trov
- D 5 @ GaSouthern

South Alabama Jaguars

- S 5 Gardner Webb
- S 12 @ Nebraska
- S 19 @ San Diego St
- S 26 NC St
- O 3 @ Trov
- **O 10 BYE**
- O 13 Arkansas St O 24 @ Texas St
- **O 31 BYE** N 7 Idaho
- N 12 Louisiana
- N 21 @ Georgia St
- N 28 @ GaSouthern D 5 Appalachian St

